Subject to compliance by the Authority with certain covenants, in the opinion of Chapman and Cutler LLP, Bond Counsel, under present law, interest on the 2017A Bonds is excludable from gross income of the owners thereof for federal income tax purposes and is not included as an item of tax preference in computing the federal alternative minimum tax for individuals and corporations, but such interest is taken into account in computing an adjustment used in determining the federal alternative minimum tax for certain corporations. Interest on the 2017A Bonds is not exempt from present State of Illinois income taxes. See "TAX MATTERS" herein for a more complete discussion.



\$300,000,000

THE ILLINOIS STATE TOLL HIGHWAY AUTHORITY

Toll Highway Senior Revenue Bonds, 2017 Series A

Maturities, Principal Amounts, Interest Rates, Yields, Prices and CUSIP Numbers are Shown on the Inside of the Front Cover

This Official Statement contains information relating to The Illinois State Toll Highway Authority (the "Authority") and the Authority's Toll Highway Senior Revenue Bonds, 2017 Series A (the "2017A Bonds"). The 2017A Bonds are being issued and secured under an Amended and Restated Trust Indenture effective as of March 31, 1999, amending and restating a Trust Indenture dated as of December 1, 1985 (as amended, restated and supplemented to the date hereof, the "Amended and Restated Indenture") from the Authority to The Bank of New York Mellon Trust Company, N.A., as successor trustee (the "Trustee"), and a Twenty-Fifth Supplemental Indenture dated as of December 1, 2017 by and between the Authority and the Trustee (the "Twenty-Fifth Supplemental Indenture" and collectively with the Amended and Restated Indenture, the "Indenture").

The 2017A Bonds will be issuable as fully registered bonds in the name of Cede & Co., as registered owner and nominee of The Depository Trust Company, New York, New York ("DTC"). DTC will act as securities depository for the 2017A Bonds. Purchasers of the 2017A Bonds will not receive certificates representing their interests in the 2017A Bonds purchased. Principal of and interest on the 2017A Bonds will be paid by the Trustee to DTC, which in turn will remit such principal and interest payments to its participants for subsequent disbursement to the beneficial owners of the 2017A Bonds. As long as Cede & Co. is the registered owner as nominee of DTC, payments on the 2017A Bonds will be made to such registered owner, and disbursement of such payments to beneficial owners will be the responsibility of DTC and its participants. See Appendix E – "Book-Entry System."

The 2017A Bonds will mature on January 1 of the years and in the amounts and will bear interest at the rates per annum set forth on the inside cover page, payable on January 1 and July 1 of each year, commencing July 1, 2018. As described herein, the 2017A Bonds are subject to optional redemption and mandatory redemption pursuant to Sinking Fund Installments prior to maturity. See "Description of the 2017A Bonds – Redemption."

All Bonds issued under the Indenture, including the 2017A Bonds, are payable solely from and secured solely by a pledge of and lien on the Net Revenues (as defined in this Official Statement) and certain other funds as provided in the Indenture. See "Security and Sources of Payment for the 2017A Bonds."

The 2017A Bonds and any other Bonds issued under the Indenture do not represent or constitute a debt of the Authority or of the State of Illinois within the meaning of any constitutional or statutory limitation or a pledge of the faith and credit of the Authority or of the State of Illinois, or grant to the owners or holders thereof any right to have the Authority or the Illinois General Assembly Levy any taxes or appropriate any funds for the payment of the principal thereof or the interest thereon, other than as may be authorized under the Toll Highway Act and pledged in accordance with the Indenture.

The 2017A Bonds are offered for delivery when, as and if issued and received by the Underwriters, subject to withdrawal and modification of the offer without notice and approval of legality by Chapman and Cutler LLP, Chicago, Illinois, Bond Counsel. Certain legal matters in connection with the 2017A Bonds will be passed upon for the Authority by Elizabeth Oplawski, Esq., Assistant Attorney General and the Authority's Acting General Counsel, and by the Authority's special counsel, Schiff Hardin LLP, Chicago, Illinois and for the Underwriters by their counsel, Pugh, Jones & Johnson, P.C., Chicago, Illinois. Certain documents to which the Authority is a party will be approved as to form and constitutionality by the Attorney General of Illinois. It is expected that the 2017A Bonds in definitive form will be available for delivery to DTC on or about December 6, 2017.

Loop Capital Markets BofA Merrill Lynch

Bernardi Securities, Inc. KeyBanc Capital Markets Inc. George K. Baum & Co. Mesirow Financial, Inc.

Jefferies Citigroup Janney Montgomery Scott BAIRD

RATINGS: See "RATINGS."

Dated: November 15, 2017

MATURITIES, PRINCIPAL AMOUNTS, INTEREST RATES, YIELDS, PRICES AND CUSIP[†] NUMBERS

\$300,000,000 THE ILLINOIS STATE TOLL HIGHWAY AUTHORITY TOLL HIGHWAY SENIOR REVENUE BONDS, 2017 SERIES A

Maturity (January 1)	Principal Amount	Interest Rate	Yield	Price	CUSIP [†] (452252)
2028	\$ 5,500,000	5.00%	2.350%	123.637	MF3
2029	5,800,000	5.00%	2.460%*	122.531*	MG1
2030	6,000,000	5.00%	$2.580\%^*$	121.337*	MH9
2031	6,400,000	5.00%	$2.690\%^*$	120.255*	MJ5
2032	6,700,000	5.00%	$2.740\%^{*}$	119.768*	MK2
2033	7,000,000	5.00%	$2.830\%^*$	118.895*	ML0
2034	7,300,000	5.00%	$2.880\%^{*}$	118.414*	MM8
2035	7,600,000	5.00%	$2.980\%^*$	117.458*	MN6
2036	8,300,000	5.00%	$3.020\%^*$	117.078^*	MP1
2037	8,700,000	5.00%	$3.050\%^{*}$	116.795*	MQ9
2038	9,500,000	5.00%	$3.090\%^{*}$	116.418*	MR7
2039	16,200,000	5.00%	3.110%*	116.229*	MS5

\$205,000,000 5.00% Term Bonds due January 1, 2042, Yield 3.150%*; Price 115.855*; CUSIP† 452252MT3

[†] Copyright 2017, American Bankers Association. CUSIP data in this Official Statement are provided by CUSIP Global Services LLC managed on behalf of the American Bankers Association by S&P Global Market Intelligence. The CUSIP numbers listed above are being provided solely for the convenience of the holders of the 2017A Bonds at the time of issuance of the 2017A Bonds and the Authority does not make any representation with respect to such numbers or undertake any responsibility for the accuracy of such numbers. CUSIP numbers may be changed after the issuance of the 2017A Bonds as a result of various subsequent actions including, but not limited to, a refunding in whole or in part of the 2017A Bonds.

^{*} Priced to the first optional redemption date of January 1, 2028.

THE ILLINOIS STATE TOLL HIGHWAY AUTHORITY 2700 OGDEN AVENUE DOWNERS GROVE, ILLINOIS 60515-1703 (630) 241-6800

DIRECTORS

Bruce Rauner Governor of Illinois, ex officio director

Randall S. Blankenhorn
Secretary of the Illinois Department of Transportation, *ex officio* director

Robert Schillerstrom Chairman

James J. Banks Corey Brooks Earl Dotson, Jr. Joseph Gomez David Gonzalez Craig Johnson Neli Vazquez Rowland

Vacancy

Lisa Madigan Attorney General of Illinois and ex officio Attorney for the Authority

Michael W. Frerichs
Treasurer of the State of Illinois and
ex officio Custodian of the Illinois State Toll Highway Authority Fund

EXECUTIVE STAFF

Greg Bedalov Executive Director Kevin Artl Chief Operating Officer

Michael J. Colsch Chief Financial Officer Paul Kovacs Chief Engineer

Elizabeth Oplawski Assistant Attorney General and Acting General Counsel

FINANCIAL ADVISOR

Hilltop Securities Inc.

CONSULTING AND TRAFFIC ENGINEERS

AECOM Technical Services, Inc. Consulting Engineers

CDM Smith Inc. Traffic Engineers

This Official Statement, which includes the cover page and inside front cover page and appendices, is being used in connection with the offer and sale of the 2017A Bonds and may not be reproduced or be used, in whole or in part, for any other purpose. The information set forth in this Official Statement is believed to be reliable but is not guaranteed as to accuracy or completeness by, and is not to be construed as a representation of, the Underwriters. The Underwriters have provided the following sentence for inclusion in this Official Statement. Each Underwriter has reviewed the information in this Official Statement in accordance with and as part of its respective responsibilities to investors under the federal securities laws as applied to the facts and circumstances of this transaction, but no Underwriter guarantees the accuracy or completeness of such information. The information and expressions of opinion contained in this Official Statement are subject to change without notice and neither the delivery of this Official Statement nor any sale made hereunder shall, under any circumstances, create any implication that there has been no change in the information in this Official Statement pertaining to the Authority and the Tollway System as of any time subsequent to the date of such information. No dealer, sales representative or any other person has been authorized by the Authority or the Underwriters to give any information or to make any representation other than as contained in this Official Statement in connection with the offering it describes and, if given or made, such other information or representation must not be relied upon as having been authorized by the Authority or the Underwriters. This Official Statement does not constitute an offer of any securities other than those described on the cover page or an offer to sell or a solicitation of an offer to buy in any jurisdiction in which it is unlawful to make such offer, solicitation or sale.

This Official Statement should be considered in its entirety. No information or portion of information in this Official Statement should be considered more or less important than any other by reason of its position in this Official Statement. Where statutes, ordinances, reports or other documents are referred to in this Official Statement, reference should be made to such statutes, ordinances, reports or other documents for more complete information regarding the rights and obligations of parties to them, facts and opinions contained in them and their subject matters.

Neither this Official Statement nor any statement that may be made orally or in writing in connection therewith is to be construed as a contract with the registered or beneficial owners of the 2017A Bonds.

This Official Statement contains forecasts, projections and estimates that are based on current expectations or assumptions. If and when included in this Official Statement, the words "expects," "forecasts," "projects," "intends," "anticipates," "estimates," "assumes" and analogous expressions are intended to identify forward-looking statements, and any such statements inherently are subject to a variety of risks and uncertainties that could cause actual results to differ materially from those that have been projected. Such risks and uncertainties which could affect the amount of revenues received include, among others, changes in political, social and economic conditions, federal, state and local statutory and regulatory initiatives, litigation, seismic events, and various other events, conditions and circumstances, many of which are beyond the control of the Authority. These forward-looking statements include, but are not limited to, certain statements contained in the information contained under the captions "THE TOLLWAY SYSTEM" and in APPENDICES B and C and such statements speak only as of the date of this Official Statement. The Authority disclaims any obligation or undertaking to release publicly any updates or revisions to any forward-looking statement contained in this Official Statement to reflect any changes in the Authority's expectations with regard to such forward-looking statements or any change in events, conditions or circumstances on which any such statement is based.

IN CONNECTION WITH THE OFFERING OF THE 2017A BONDS, THE UNDERWRITERS MAY OVERALLOT OR EFFECT TRANSACTIONS THAT STABILIZE OR MAINTAIN THE MARKET PRICE OF THE 2017A BONDS AT LEVELS ABOVE THE LEVELS THAT MIGHT OTHERWISE PREVAIL IN THE OPEN MARKET. SUCH STABILIZING, IF COMMENCED, MAY BE DISCONTINUED AT ANY TIME WITHOUT NOTICE.

THESE SECURITIES HAVE NOT BEEN REGISTERED UNDER THE SECURITIES ACT OF 1933, AS AMENDED, AND HAVE NOT BEEN APPROVED OR DISAPPROVED BY ANY FEDERAL OR STATE SECURITIES COMMISSION NOR HAS ANY FEDERAL OR STATE SECURITIES COMMISSION PASSED UPON THE ACCURACY OR ADEQUACY OF THIS OFFICIAL STATEMENT. ANY REPRESENTATION TO THE CONTRARY IS A CRIMINAL OFFENSE.

TABLE OF CONTENTS

INTRODUCTORY STATEMENT	1
PLAN OF FINANCE	2
ESTIMATED SOURCES AND APPLICATIONS OF FUNDS	
DESCRIPTION OF THE 2017A BONDS	
General Interest on the 2017A Bonds; Payment; Authorized Denominations	
Redemption	
Selection of Bonds for Redemption; Notice of Redemption	
Bond Registration and Transfers	
Mutilated, Lost, Stolen or Destroyed Bonds	
·	
SECURITY AND SOURCES OF PAYMENT FOR THE 2017A BONDS	
Pledge of Revenues and Funds	
Toll Covenant	
Certain Amendments to the Indenture	
Flow of Funds	
Debt Reserve Account	
Additional Indebtedness	
Other Covenants	
The Trustee	10
THE AUTHORITY	10
Board of Directors	10
Principal Administrative Personnel	11
Organizational Structure	12
Labor Relations	14
Pensions	14
Other Post-Employment Benefits	17
THE TOLLWAY SYSTEM	18
Routes	
Other Limited Access Highways	
Patron Service Areas	
Toll Collections.	
Toll Rates	22
Historical Toll Transactions and Toll Revenues	
Historical Net Operating Revenues	26
THE CAPITAL PROGRAMS	28
The Move Illinois Program	
The Congestion-Relief Program	
Relations with Contractors	
Potential Additional Capital Projects	
Condition and Maintenance	
Renewal and Replacement Program and Improvement Program	

FINANCIAL INFORMATION	
Financial Information Discussion	
Outstanding Indebtedness	36
Annual Debt Service Requirements	37
Swap Agreements	
Liquidity and Credit Facilities	
Pro Forma Debt Service Coverage	40
CERTAIN RISK FACTORS	
General Factors Affecting Authority Revenues	46
Forward Looking Statements; Traffic Engineers' Report and Consulting Engineers'	
Report	46
The Move Illinois Program	47
Adverse Changes to Third-Party Financial Institutions	
Technological and Other Risk Factors	48
Pension Expenses	48
Loss of Tax Exemption	49
IRS Bond Examinations	
Legislative Action	49
LITIGATION	49
APPROVAL OF LEGAL PROCEEDINGS	50
UNDERWRITING	50
FINANCIAL ADVISOR	51
TRAFFIC AND CONSULTING ENGINEER	51
RELATED PARTIES	52
RATINGS	52
TAX MATTERS	53
CONTINUING DISCLOSURE	55
Annual Report	
Events Notification	
Consequences of Failure of the Authority to Provide Information	
Amendment; Waiver	
Termination of Agreement	
Additional Information	
Dissemination Agent	
LEGALITY FOR INVESTMENT	58
FINANCIAL STATEMENTS	59
ACCOUNTING AND INVESTMENT PRACTICES	59
MISCELLANEOUS	59

AUTHORIZATION	60
APPENDIX A – Financial Statements	A-1
APPENDIX B – Consulting Engineers' Report	B-1
APPENDIX C – Traffic Engineers' Report	
APPENDIX D – Summary of Certain Provisions of the Indenture	
APPENDIX E – Book-Entry System	
APPENDIX F – Form of Opinion of Bond Counsel	



OFFICIAL STATEMENT

\$300,000,000 THE ILLINOIS STATE TOLL HIGHWAY AUTHORITY Toll Highway Senior Revenue Bonds, 2017 Series A

INTRODUCTORY STATEMENT

This Official Statement sets forth certain information concerning The Illinois State Toll Highway Authority (the "Authority"), the Tollway System (as defined in this Official Statement) and the Authority's \$300,000,000 Toll Highway Senior Revenue Bonds, 2017 Series A (the "2017A Bonds"). The 2017A Bonds will be issued pursuant to the Toll Highway Act, 605 ILCS 10/1 et seq., as amended (the "Act"), creating the Authority, a resolution adopted by the Authority on September 24, 2015, as amended by a resolution adopted by the Authority on February 25, 2016, authorizing up to \$1,100,000,000 in aggregate principal amount of bonds for the purpose of paying costs of the Move Illinois Program described below, and as further amended by a resolution adopted by the Authority on September 28, 2017, authorizing financing of previously approved modifications to the Move Illinois Program, and a Twenty-Fifth Supplemental Indenture dated as of December 1, 2017 (the "Twenty-Fifth Supplemental Indenture"), supplementing and amending an Amended and Restated Trust Indenture effective as of March 31, 1999, amending and restating a Trust Indenture dated as of December 1, 1985 (as amended, restated and supplemented to the date hereof, the "Amended and Restated Indenture"), from the Authority to The Bank of New York Mellon Trust Company, N.A., as successor to J.P. Morgan Trust Company, N.A., and its predecessors, as Trustee (the "Trustee"). The Amended and Restated Indenture, as supplemented, amended and restated from time to time, including by the First through the Twenty-Fifth Supplemental Indentures and the 1996 Amendatory Supplemental Indenture dated as of September 1, 1996, is referred to herein as the "Indenture." Purchasers of the 2017A Bonds will be deemed to have consented to certain amendments to the Indenture contained in the Seventh through the Twenty-Fifth Supplemental Indentures and defined herein as the "Transfer Amendments." See "SECURITY AND SOURCES OF PAYMENT FOR THE 2017A BONDS - Certain Amendments to the Indenture - Amendments Requiring Bondholder Consent' and Appendix D - "SUMMARY OF CERTAIN PROVISIONS OF THE INDENTURE - Covenants - Sale, Lease or Encumbrance of Property."

Certain capitalized terms used in this Official Statement, unless otherwise defined in this Official Statement, have the meanings set forth in APPENDIX D – "SUMMARY OF CERTAIN PROVISIONS OF THE INDENTURE – Definitions."

The 2017A Bonds are being issued under the Indenture to provide funds that will be used to (a) pay costs of the Move Illinois Program described herein, (b) make a deposit to the Debt Reserve Account for the Senior Bonds, and (c) pay costs of issuance in connection with the issuance of the 2017A Bonds. See "PLAN OF FINANCE" below.

The 2017A Bonds will be secured on a parity basis with other Senior Bonds of the Authority. After the issuance of the 2017A Bonds, Senior Bonds will consist of the following: (a) \$350,000,000 aggregate principal amount Toll Highway Variable Rate Senior Priority Revenue Bonds, 2007 Series A-1 (the "2007A-1 Bonds") and \$350,000,000 aggregate principal amount Toll Highway Variable Rate Senior Priority Revenue Bonds, 2007 Series A-2 (the "2007A-2 Bonds" and together with the 2007A-1 Bonds, the "2007A Bonds"), (b) \$191,500,000 aggregate principal amount Toll Highway Variable Rate Senior Refunding Revenue Bonds, 2008 Series A-1a (the "2008A-1a Bonds") and \$191,600,00 aggregate principal amount Toll Highway Variable Rate Senior Refunding Revenue Bonds, 2008 Series A-1b (the "2008 A-1b Bonds") and, together with the 2008A-1a Bonds, the "2008 A-1 Bonds") and \$95,800,000 aggregate principal amount Toll Highway Variable Rate Senior Refunding Revenue Bonds, 2008 Series

A-2 (the "2008A-2 Bonds" and together with the 2008A-1 Bonds, the "2008A Bonds"), (c) \$500,000,000 aggregate principal amount Toll Highway Senior Priority Revenue Bonds, Taxable 2009 Series A (Build America Bonds – Direct Payment) (the "2009A Bonds"), (d) \$280,000,000 aggregate principal amount Toll Highway Senior Priority Revenue Bonds, Taxable 2009 Series B (Build America Bonds – Direct Payment) (the "2009B Bonds"), (e) \$279,300,000 aggregate principal amount Toll Highway Senior Refunding Revenue Bonds, 2010 Series A-1 (the "2010A Bonds"), (f) \$500,000,000 aggregate principal amount Toll Highway Senior Revenue Bonds, 2013 Series A (the "2013A Bonds"), (g) \$93,305,000 aggregate principal amount Toll Highway Senior Revenue Bonds, 2013 Series B-1 (Refunding) (the "2013B-1 Bonds"), (h) \$378,720,000 aggregate principal amount Toll Highway Senior Revenue Bonds, 2014 Series A (Refunding) (the "2014A Bonds"), (i) \$500,000,000 aggregate principal amount Toll Highway Senior Revenue Bonds, 2014 Series B (the "2014B Bonds"), (j) \$400,000,000 aggregate principal amount Toll Highway Senior Revenue Bonds, 2014 Series C (the "2014C Bonds"), (k) \$264,555,000 aggregate principal amount Toll Highway Senior Revenue Bonds, 2014 Series D (Refunding) (the "2014D Bonds"), (1) \$400,000,000 aggregate principal amount Toll Highway Senior Revenue Bonds, 2015 Series A (the "2015A Bonds"), (m) \$400,000,000 aggregate principal amount Toll Highway Senior Revenue Bonds, 2015 Series B (the "2015B Bonds"), (n) \$333,060,000 aggregate principal amount Toll Highway Senior Revenue Bonds, 2016 Series A (Refunding) (the "2016A Bonds"), (o) \$300,000,000 aggregate principal amount Toll Highway Senior Revenue Bonds, 2016 Series B (the "2016B Bonds") and (p) \$300,000,000 aggregate principal amount of the 2017A Bonds. After the issuance of the 2017A Bonds, the Senior Bonds will be outstanding in the aggregate principal amount of \$6,107,840,000.

All references in this Official Statement to laws, agreements and documents are qualified in their entirety by reference to such laws, agreements and documents, and all references in this Official Statement to the 2017A Bonds and the Indenture are further qualified in their entirety by reference to their complete terms and the information with respect to them in the Indenture.

PLAN OF FINANCE

In August 2011, the Authority approved a fifteen-year \$12 billion capital improvement plan known as "Move Illinois: The Illinois Tollway Driving the Future" which established a guide for infrastructure and other capital investments to be made to the Tollway System by the Authority beginning in 2012 through 2026, approved an increase in passenger vehicle toll rates effective January 1, 2012, and affirmed a previously approved increase in commercial vehicle toll rates, the primary portion of which have been phased in as of January 1, 2017, to which an annual adjustment will be applied beginning on January 1, 2018, based on the Consumer Price Index for All Urban Consumers as defined by the United States Department of Labor Bureau of Labor Statistics. See "The Tollway System – Toll Rates" herein. By resolution adopted on April 27, 2017, the Board of Directors of the Authority approved certain enhancements to this capital improvement plan, increasing its total estimated cost from \$12.1 billion to \$14.3 billion (the original capital improvement plan, as so amended, the "Move Illinois Program"). The Move Illinois Program is designed to fund necessary improvements to maintain the existing Tollway System in a state of good repair and fund new projects to enhance regional mobility. For additional detail on the projects included as part of the Move Illinois Program, see "The Capital Program" herein.

The Authority has issued the 2013A Bonds, 2014B Bonds, 2014C Bonds, 2015A Bonds, 2015B Bonds and 2016B Bonds in the aggregate principal amount of \$2.5 billion to pay costs of the Move Illinois Program. The 2017A Bonds are being issued pursuant to a resolution adopted by the Authority on September 24, 2015 authorizing up to \$800 million aggregate principal amount of senior lien fixed rate bonds to fund costs of the Move Illinois Program, which was amended by a resolution adopted February 25, 2016 to increase by \$300 million the amount of senior lien fixed rate bonds previously authorized to fund an additional portion of the Move Illinois Program and further amended on September 28, 2017 to

authorize financing of previously approved modifications to the Move Illinois Program. Of this aggregate \$1.1 billion bond authorization, \$400 million was allocated to the issuance of the 2015B Bonds, \$300 million was allocated to the issuance of the 2016B Bonds and \$300 million will be allocated to the 2017A Bonds. The Authority currently expects that the remaining costs of the Move Illinois Program will be funded with proceeds from (i) an estimated \$2.9 billion aggregate principal amount of Additional Senior Bonds and (ii) other Authority funds.

In addition to the 2017A Bonds, the Authority also currently expects to issue, as Additional Senior Bonds on a parity with the 2017A Bonds and all Senior Bonds currently outstanding, approximately \$2.9 billion of bonds to finance costs of the Move Illinois Program, consisting of approximately \$700 million of bonds during the years 2018-2019, approximately \$1.0 billion of bonds during the years 2020-2022 and approximately \$1.2 billion of bonds during the years 2023-2025. Amounts and timing are estimated and subject to change. The Authority has also authorized the refunding of: (i) all or portions of the Authority's outstanding variable rate bonds, consisting of \$700 million 2007A Bonds and \$478.9 million 2008A Bonds, and (ii) \$78.06 million of the Authority's outstanding 2009A Bonds scheduled to mature on January 1, 2024. This authorization to issue refunding bonds expires December 31, 2018. The issuance of refunding bonds is at the discretion of the Authority, which may be influenced by a variety of factors, including market conditions.

The Authority may take action from time to time in the future to extend or supplement the authorizations described in the preceding paragraphs. The Authority may adopt new authorizations for additional indebtedness. In addition, the Authority may also consider replacement of one or more of its credit/liquidity providers for its variable rate bonds or interest rate mode conversions of one or more series of its variable rate bonds. See "FINANCIAL INFORMATION – Liquidity and Credit Facilities" herein. Issuance of additional indebtedness will be subject to compliance with the requirements for additional indebtedness set forth in the Indenture. See APPENDIX D – "SUMMARY OF CERTAIN PROVISIONS OF THE INDENTURE – Additional Indebtedness."

The Authority may enter into hedging instruments in connection with the issuance of future bonds. The Authority has entered into hedging agreements in connection with certain of its existing variable rate bonds. See "FINANCIAL INFORMATION—Swap Agreements" herein.

[REMAINDER OF PAGE INTENTIONALLY LEFT BLANK]

ESTIMATED SOURCES AND APPLICATIONS OF FUNDS

The estimated sources and applications of the 2017A Bonds are set forth below:

SOURCES

Principal Amount of 2017A Bonds	\$ 300,000,000.00
Original Issue Premium	50,071,706.00
Total	\$ 350,071,706.00
APPLICATIONS	
Deposit to 2017A Construction Sub-Account	\$ 332,133,551.50
Deposit to Debt Reserve Account	16,628,548.00
Costs of Issuance ⁽¹⁾	1,309,606.50
Total	\$ 350,071,706.00

⁽¹⁾ Includes Underwriters' Discount.

DESCRIPTION OF THE 2017A BONDS

General

The 2017A Bonds will be issued in the aggregate principal amount of \$300,000,000 and will be dated the date of issuance thereof, and will bear interest at the rates per annum shown on the inside front cover page of this Official Statement to the maturity dates shown on the inside front cover page of this Official Statement, subject to earlier redemption as set forth below.

Interest on the 2017A Bonds; Payment; Authorized Denominations

The 2017A Bonds shall bear interest at the rates per annum set forth on the inside front cover page of this Official Statement (computed on the basis of a 360-day year composed of twelve 30-day months), payable on each January 1 and July 1, commencing July 1, 2018.

The principal and Redemption Price of the 2017A Bonds shall be payable in lawful money of the United States of America upon surrender of such 2017A Bonds to the Trustee at the designated corporate trust office of the Trustee. Interest on the 2017A Bonds shall be payable by check or bank draft mailed or delivered by the Trustee to the Registered Owners as the same appear on the registration books of the Authority maintained by the Trustee as of the applicable Record Date or, in the case of a Registered Owner of \$1,000,000 or more in aggregate principal amount of 2017A Bonds who so elects, by wire transfer of funds.

The 2017A Bonds will be issued in denominations of \$5,000 and integral multiples of such amount (an "Authorized Denomination").

Redemption

Optional Redemption. The 2017A Bonds maturing on or after January 1, 2029 are subject to redemption at the option of the Authority on any date on or after January 1, 2028 in whole or in part, and if in part in Authorized Denominations, and in any order of maturity or Sinking Fund Installments designated by the Authority, at a redemption price equal to 100% of the principal amount of the 2017A Bonds called for redemption plus accrued interest, if any, to the redemption date.

Sinking Fund Redemption. The 2017A Bonds maturing on January 1, 2042 are subject to mandatory redemption pursuant to Sinking Fund Installments prior to their maturity at a redemption price equal to the principal amount thereof by application by the Trustee in accordance with the Indenture, of

funds on deposit to the credit of the Redemption Sub-Account. Subject to the availability of funds for transfer from the Revenue Fund and from the Debt Reserve Account, deposits to be applied to Sinking Fund Installments are to be made into the Redemption Sub-Account pursuant to the Indenture in amounts that will make possible the retirement of 2017A Bonds of such maturity by purchase during the Fiscal Year, or by mandatory redemption on January 1, in the respective years and in the principal amounts as follows and as adjusted under the Indenture:

Redemption Date	Principal
(January 1)	Amount
2040	\$60,000,000
2041	95,000,000
2042^{\dagger}	50,000,000
† Maturity	

Available funds on deposit in the Redemption Sub-Account and Debt Reserve Account are required to be applied to the payment of Sinking Fund Installments; *provided*, that failure to retire the entire scheduled amount of 2017A Bonds through the application of any Sinking Fund Installment on or prior to the next scheduled Sinking Fund Installment date is not an Event of Default under the Indenture. Any amount of 2017A Bonds not so retired will be added to the amount to be retired on the next scheduled Sinking Fund Installment date for such 2017A Bonds. For a description of the application of funds on deposit in the Redemption Sub-Account to the payment of Sinking Fund Installments or the purchase of 2017A Bonds, see APPENDIX D – "SUMMARY OF CERTAIN PROVISIONS OF THE INDENTURE – Flow of Funds – *Debt Service Account*."

On each mandatory sinking fund redemption date, the Authority will be given credit for the principal amount of any 2017A Bonds it has (i) optionally redeemed pursuant to the Indenture, or (ii) purchased and surrendered for cancellation pursuant to the Indenture, provided credit has not previously been given for such redeemed or purchased 2017A Bonds.

Selection of Bonds for Redemption; Notice of Redemption

If less than all of the 2017A Bonds are to be redeemed, the particular 2017A Bonds or portions of 2017A Bonds to be redeemed shall be selected by the Authority in a principal amount designated to the Trustee by the Authority; *provided, however*, that (i) in the case of the redemption of less than all of the 2017A Bonds of a single maturity, such redemption shall be by lot in such manner as the Trustee may determine among such 2017A Bonds and (ii) the portion of any 2017A Bond to be redeemed shall be in a principal amount equal to an Authorized Denomination.

Notice of any redemption of 2017A Bonds will be given by the Trustee by registered or certified mail, postage prepaid, to the Registered Owner of any 2017A Bonds to be redeemed not fewer than 30 days prior to the redemption date. Neither failure to give notice by mail nor defect in any notice so mailed in respect of any 2017A Bond will affect the validity of any proceedings for redemption of any other 2017A Bonds with respect to which notice was properly given. No further interest will accrue on the principal of any 2017A Bonds properly called for redemption after the redemption date if payment of the Redemption Price thereof has been duly provided for, and the Registered Owners of such 2017A Bonds will have no rights with respect to such 2017A Bonds nor will they be entitled to the benefits of the Indenture except to receive payment of the Redemption Price thereof and unpaid interest accrued to the date fixed for redemption.

Bond Registration and Transfers

For a description of the procedure to transfer ownership of a 2017A Bond while in the book-entry only system, see APPENDIX E – "BOOK-ENTRY SYSTEM." Subject to the limitations described below, the 2017A Bonds are transferable upon surrender thereof at the Principal Office of the Trustee, accompanied by a written instrument or instruments of transfer in form satisfactory to the Trustee and duly executed by, the Bondholder or such Bondholder's attorney duly authorized in writing. Any 2017A Bond, upon surrender of such 2017A Bond at the Principal Office of the Trustee, shall be exchanged for an equal aggregate principal amount of 2017A Bonds of any Authorized Denomination of the 2017A Bond being surrendered. The Trustee may charge a fee sufficient to cover any tax, fee or other governmental charge in connection with any exchange or transfer of any Bond.

The Trustee is not required to make any transfer or exchange of any 2017A Bond during the period between each Record Date and the next succeeding interest payment date of such 2017A Bond, or after such 2017A Bond has been called for redemption.

Mutilated, Lost, Stolen or Destroyed Bonds

If any 2017A Bond is mutilated, lost, stolen or destroyed, the Authority shall execute and the Trustee shall authenticate a new 2017A Bond; *provided*, *however*, that the Authority and the Trustee shall require satisfactory indemnification prior to authenticating a new 2017A Bond and the Trustee shall require satisfactory evidence of the ownership and the loss, theft or destruction of the affected 2017A Bond. The expense of issuing a substitute 2017A Bond in place of a mutilated, lost, stolen or destroyed 2017A Bond shall be borne by the Registered Owner.

SECURITY AND SOURCES OF PAYMENT FOR THE 2017A BONDS

The following is a summary of certain provisions of the Indenture relating to the 2017A Bonds and other Bonds issued under the Indenture. A more detailed summary of such provisions is included in **APPENDIX D** – "SUMMARY OF CERTAIN PROVISIONS OF THE INDENTURE."

Pledge of Revenues and Funds

All Bonds issued under the Indenture, including the 2017A Bonds, are payable solely from and secured solely by a pledge of and lien on the Net Revenues of the Tollway System and certain other funds as provided in the Indenture.

THE 2017A BONDS AND ANY OTHER BONDS ISSUED UNDER THE INDENTURE DO NOT REPRESENT OR CONSTITUTE A DEBT OF THE AUTHORITY OR OF THE STATE OF ILLINOIS WITHIN THE MEANING OF ANY CONSTITUTIONAL OR STATUTORY LIMITATION OR A PLEDGE OF THE FAITH AND CREDIT OF THE AUTHORITY OR THE STATE OF ILLINOIS, OR GRANT ANY RIGHT TO HAVE THE AUTHORITY OR THE ILLINOIS GENERAL ASSEMBLY LEVY ANY TAXES OR APPROPRIATE ANY FUNDS FOR THE PAYMENT OF THE PRINCIPAL OF, PREMIUM, IF ANY, OR INTEREST WITH RESPECT THERETO, OTHER THAN AS AUTHORIZED UNDER THE ACT AND PLEDGED IN ACCORDANCE WITH THE INDENTURE. The Act provides that neither the directors of the Authority nor any person executing the 2017A Bonds shall be liable personally on the 2017A Bonds or be subject to any personal liability or accountability by reason of the issuance of the 2017A Bonds.

Toll Covenant

The Authority covenants in the Indenture that in each Fiscal Year tolls will at all times be set so that Net Revenues will at least equal the Net Revenue Requirement for such Fiscal Year, comprised of the amount necessary to cure deficiencies, if any, in the Debt Service Account and Debt Reserve Account, plus the greater of (i) the sum of Aggregate Debt Service (defined to include all debt service on Senior

Bonds), the Junior Bond Revenue Requirement and the Renewal and Replacement Deposit for such period or (ii) 1.3 times the Aggregate Debt Service for such period. Under the Act, the Authority has the exclusive right to determine, fix, impose and collect tolls for the use of the Tollway System. Such tolls are required under the Act to be fixed at rates calculated to provide the lowest reasonable toll rates to provide funds that will be sufficient, together with other revenues of the Authority, to pay the costs of any authorized new construction and the reconstruction, major repairs or improvements to the Tollway System and the costs of operating and maintaining the Tollway System and paying debt service on all outstanding bonds. There is no other State of Illinois executive, administrative or regulatory body or regional or local governmental or regulatory body with the authority to limit or restrict such rates and charges.

Certain Amendments to the Indenture

Amendment Requiring Bondholder Consent. Each Supplemental Indenture of the Authority, beginning with the Seventh Supplemental Indenture through the Twenty-Fifth Supplemental Indenture, amends the Indenture, subject to receipt of consent of the owners of the requisite principal amount of Bonds Outstanding on the date of such consent (as described below) and certain Providers, to permit the Authority to sell, lease, encumber or otherwise transfer all or a portion of the Tollway System (a "Transfer") upon delivery to the Trustee of, among other items, (i) an opinion of bond counsel to the effect that the Transfer complies with the provisions of the Act and the Indenture and will not cause interest on any Senior Bonds or Junior Bonds Outstanding immediately prior to the Transfer or on any Subordinated Indebtedness to become subject to Federal income taxation, (ii) evidence that the Transfer will not adversely affect the rating on any Bonds Outstanding immediately prior to the Transfer, (iii) a certificate of the Traffic Engineers estimating toll receipts for the portion of the Tollway System that has not been conveyed (the "Remaining Tollway System"), (iv) a certificate of the Consulting Engineers estimating Operating Expenses and Renewal and Replacement Deposits for the Remaining Tollway System, and (v) a certificate of the Authority based upon the certificates of the Traffic Engineers and the Consulting Engineers stating, among other things, that for the then current and each of the next ten Fiscal Years the Net Revenues allocable to the Remaining Tollway System will be not less than the greater of (A) one and one-half (1.5) times the Aggregate Debt Service and the Junior Bond Revenue Requirement (excluding, in each case, bond interest, the payment of which shall have been provided by payments or deposits from Bond proceeds) allocable to the Remaining Tollway System for each such Fiscal Year (the "Remaining Tollway System Debt Service") and (B) the sum of the Remaining Tollway System Debt Service and the Renewal and Replacement Deposit for each such Fiscal Year. See APPENDIX D -"SUMMARY OF CERTAIN PROVISIONS OF THE INDENTURE - Covenants - Sale, Lease or Encumbrance of Property."

The amendment described in the preceding paragraph (the "Transfer Amendment") and more fully described in APPENDIX D shall not become effective until such time as the Authority has obtained the consents of (i) any Providers with respect to the Senior Bonds and Refunding Bonds outstanding at the time such consent is given, and (ii) the consents of the Holders of at least a majority in principal amount of the Senior Bonds and of at least a majority in principal amount of the Junior Bonds Outstanding at the time such consent is given. The Authority has not issued any Junior Bonds. The Authority has received the consent of the requisite bondholders but not the Providers. The Transfer Amendment is not yet effective. See APPENDIX D – "SUMMARY OF CERTAIN PROVISIONS OF THE INDENTURE – Supplemental Indentures."

EACH PURCHASER OF THE 2017A BONDS SHALL BE DEEMED TO HAVE CONSENTED TO THE TRANSFER AMENDMENT BY ITS PURCHASE OF THE 2017A BONDS.

Flow of Funds

The Authority covenants to deliver all Revenues (other than investment income, unless otherwise directed by the Indenture) to the Treasurer of the State of Illinois (the "**Treasurer**"), within five Business Days after receipt, for deposit in the Revenue Fund. On or before the 20th day of each month the Treasurer, at the direction of the Authority, will transfer or apply the balance in the Revenue Fund not previously transferred or applied in the following order of priority:

First, to the Operating Sub-Account of the Maintenance and Operation Account;

<u>Second</u>, to the Operating Reserve Sub-Account of the Maintenance and Operation Account;

<u>Third</u>, to the Interest Sub-Account, Principal Sub-Account and Redemption Sub-Account of the Debt Service Account, for deposits relating to the Senior Bonds;

<u>Fourth</u>, to the Provider Payment Sub-Account of the Debt Service Account to pay Costs of Credit Enhancement or Qualified Hedge Agreements for Senior Bonds or to reimburse Providers of Credit Enhancement or Qualified Hedge Agreements for Senior Bonds for payments of principal or interest made by such Providers and fees of such Providers;

Fifth, to the Debt Reserve Account;

<u>Sixth</u>, to any Junior Bond Debt Service Account or any Junior Bond Debt Reserve Account;

<u>Seventh</u>, to the Termination Payment Account to pay termination payments then due and owing with respect to Credit Enhancement and Qualified Hedge Agreements executed and delivered on or after the effective date of the amendment establishing the Termination Account (June 22, 2005);

Eighth, to the Renewal and Replacement Account;

Ninth, at the direction of the Authority, to the Improvement Account; and

Tenth, the balance of such amounts in the Revenue Fund, to the System Reserve Account.

The flow of funds is further described in **Appendix D** – "Summary of Certain Provisions of The Indenture – Flow of Funds."

Debt Reserve Account

The Indenture establishes one Debt Reserve Account for all outstanding Senior Bonds. Amounts on deposit in the Debt Reserve Account are required to be used by the Trustee to cure any deficiencies arising from time to time in the Debt Service Account with respect to payment of interest or principal (including Sinking Fund Installments) on Senior Bonds.

Concurrently with the delivery of the 2017A Bonds, there will be on deposit in the Debt Reserve Account an amount sufficient to meet the Debt Reserve Requirement for the Senior Bonds. The Debt Reserve Requirement is the maximum annual Aggregate Debt Service for any Fiscal Year for all Outstanding Senior Bonds.

Under the Indenture, the Authority may deliver a surety bond, insurance policy, letter of credit or other credit facility meeting the requirements of the Indenture (a "Reserve Account Credit Facility") to the Trustee to meet all or a part of the Debt Reserve Requirement. For a description of the requirements of a Reserve Account Credit Facility, see APPENDIX D – "SUMMARY OF CERTAIN PROVISIONS OF THE INDENTURE – Flow of Funds – Debt Reserve Account."

In November 2008, the Authority applied funds in the Debt Reserve Account to obtain a financial guaranty insurance policy qualifying under the Indenture as a Reserve Account Credit Facility from Berkshire Hathaway Assurance Corporation ("BHAC") in the stated amount of \$100,000,000 (the "BHAC Policy") and for a term expiring January 1, 2033 to satisfy a portion of the Debt Reserve Requirement. The BHAC Policy is guaranteed by Columbia Insurance Company ("Columbia"), which is an affiliate of BHAC. Moody's Investors Service and S&P Global Ratings, currently rate each of BHAC and Columbia as "Aa1" and "AA+", respectively. A.M. Best Company ("A.M. Best") currently rates Columbia with a Financial Strength Rating of "A++" and an Issuer Credit Rating of "aaa," both of which are the highest A.M. Best ratings for those categories. A.M. Best does not rate BHAC.

Upon issuance of the 2017A Bonds and the application of the proceeds thereof, the applicable Debt Reserve Requirement will equal \$486,246,548. On the date of issuance of the 2017A Bonds, the aggregate amount of cash and permitted investments on deposit in the Debt Reserve Account, together with any financial guaranty insurance policies or other instruments constituting a Reserve Account Credit Facility, will be not less than the Debt Reserve Requirement.

In the event the balance in the Debt Reserve Account is less than the Debt Reserve Requirement, the Treasurer, at the direction of the Authority, is required to transfer monthly to such Account from the Revenue Fund, subject to certain prior transfers as described above under "SECURITY AND SOURCES OF PAYMENT FOR THE 2017A BONDS – Flow of Funds," the amount necessary to maintain the balance in the Debt Reserve Account equal to the Debt Reserve Requirement. In the event the amount to the credit of the Debt Reserve Account, including the amount of any Reserve Account Credit Facility, and after making any required reimbursement to a Provider of a Reserve Account Credit Facility, exceeds the Debt Reserve Requirement, the excess may be transferred as provided in the Indenture and summarized under APPENDIX D – "SUMMARY OF CERTAIN PROVISIONS OF THE INDENTURE – Flow of Funds – Debt Reserve Account."

Additional Indebtedness

The Indenture permits the Authority to incur additional indebtedness, including Senior Bonds, on parity with the 2017A Bonds and other Outstanding Senior Bonds, Junior Bonds and Subordinated Indebtedness. Additional Senior Bonds may be issued for the purposes of (a) paying Costs of Construction of Projects (which include modifications and enhancements to the existing Tollway System, as well as System Expansion Projects and Renewal and Replacements), (b) refunding or prepaying at or prior to maturity Senior Bonds or any other obligations of the Authority issued or entered into for purposes for which Senior Bonds may be issued, (c) making deposits to the Debt Reserve Account or acquiring a Reserve Account Credit Facility, (d) paying interest on any Bond, (e) paying any costs of issuing Senior Bonds, and (f) paying Costs of Credit Enhancement and Qualified Hedge Agreements for Additional Senior Bonds. The requirements relating to the incurrence of additional indebtedness are described in this Official Statement in Appendix D – "Summary of Certain Provisions of the Indebtedness."

The Authority is also authorized by the Indenture to issue one or more series of Junior Bonds or Subordinated Indebtedness for any purpose for which Senior Bonds may be issued without satisfying the Additional Senior Bonds test.

Other Covenants

The Authority covenants in the Indenture not to (i) issue any bonds or other evidences of indebtedness (other than Senior Bonds, Junior Bonds and Subordinated Indebtedness) secured by a pledge of or lien on Net Revenues or the moneys, securities or funds set aside under the Indenture; (ii) create any lien or charge on Net Revenues or the moneys, securities or funds set aside under the Indenture except for (a) evidences of indebtedness payable from moneys in the Construction Fund as part of the Cost of

Construction of any Project and (b) Subordinated Indebtedness; or (iii) sell, lease or otherwise dispose of or encumber the Tollway System except as provided in the Indenture. See APPENDIX D – "SUMMARY OF CERTAIN PROVISIONS OF THE INDENTURE – Covenants – Sale, Lease or Encumbrance of Property." The Authority also covenants, among other things, to prepare an annual budget, to operate the Tollway System in a sound and economical manner, to maintain the Tollway System, to maintain insurance and to keep proper books and records.

The Trustee

The Indenture contains provisions regarding the designation of a successor trustee by the Authority and the assumption by a successor without Authority action of the trusteeship resulting from the transfer of substantially all of the corporate trust business of the Trustee. See APPENDIX D – "SUMMARY OF CERTAIN PROVISIONS OF THE INDENTURE – Removal or Merger or Consolidation of Trustee."

The Indenture grants to the Trustee the right to act on behalf of the owners of the 2017A Bonds and other Outstanding Senior Bonds and any Outstanding Junior Bonds if an Event of Default occurs. The rights of owners of Bonds to bring direct action are limited as provided in the Indenture, but owners may bring direct action in the event of a default in the payment of Debt Service. See APPENDIX D – "SUMMARY OF CERTAIN PROVISIONS OF THE INDENTURE – Events of Default – Proceedings Brought By Trustee."

THE AUTHORITY

The Authority was created under the Act as an instrumentality and administrative agency of the State of Illinois (the "State") to provide for the construction, operation, regulation and maintenance of a system of toll highways within the State. Under the Act, on April 1, 1968, the Authority assumed all the obligations, powers, duties, functions and assets of its predecessor agency, the Illinois State Toll Highway Commission. The Act authorizes the issuance of revenue bonds for the purposes, among others, of financing expansions of the Tollway System and reconstruction of and improvements to the Tollway System, and authorizes the issuance of refunding bonds for the purpose of refunding any bonds of the Authority then outstanding at maturity or on any redemption date.

The Authority is empowered to enter into contracts; to acquire, own, use, hire, lease, operate and dispose of personal and real property, including rights-of-way, franchises and easements; to establish and amend resolutions, by-laws, rules, regulations and to fix and revise tolls; to acquire, construct, relocate, operate, regulate and maintain the Tollway System; to exercise the power of eminent domain; and to contract for services and supplies, including services and supplies for the various patron service areas on the Tollway System.

Board of Directors

The Authority is governed by an 11-member Board of Directors that includes the Governor of Illinois and the Secretary of the Illinois Department of Transportation, *ex officio*. Nine directors are appointed by the Governor, with the advice and consent of the Illinois Senate, from the State at large with a goal of maximizing representation from the areas served by the Tollway System. These nine directors are appointed for a term of four years, or in the case of an appointment to fill a vacancy, the unexpired term. No more than five directors may be from the same political party. Of the directors appointed by the Governor, one is appointed by the Governor as Chairman of the Authority.

The present directors, their terms of office and occupations are listed below.

	Initial	Expiration of			
Name	Appointment*	Current Term**	Occupation		
Governor Bruce Rauner,	_		Governor of the State of Illinois		
ex officio					
Secretary Randall S.	_	_	Secretary, Illinois Department of		
Blankenhorn, ex officio			Transportation		
Robert Schillerstrom*,	May 25, 2015	May 1, 2021	Attorney at Law		
Chairman					
James J. Banks*	October 27, 1993	May 1, 2021	Attorney at Law		
Corey Brooks	July 20, 2015	May 1, 2019	Senior Pastor, New Beginnings		
			Church		
Earl Dotson, Jr.*	June 28, 2013	May 1, 2021	Chief of Communications, Rockford		
			Public School District 205		
Joseph Gomez	May 25, 2015	May 1, 2019	Senior Executive, Byline Bank		
David Gonzalez	October 28, 2011	May 1, 2019	Mayor, City of Chicago Heights		
Craig Johnson	May 25, 2015	May 1, 2019	Mayor, Elk Grove Village		
Neli Vazquez Rowland	May 23, 2016	May 1, 2019	President, a Safe Haven Foundation		
Vacancy					

^{*} Directors Schillerstrom, Banks and Dotson, Jr. were reappointed on May 13, 2017. Initial appointments and reappointments are subject to Illinois Senate confirmation. Any such appointment or reappointment, including those of Directors Schillerstrom, Banks and Dotson, Jr., that is not acted upon by the Illinois Senate within 60 session days is deemed to have received confirmation.

Principal Administrative Personnel

The Board of Directors of the Authority appoints an Executive Director and employs certain other personnel to administer the Tollway System and implement its policies. The following individuals are the principal administrative personnel of the Authority:

Greg Bedalov, Executive Director. Mr. Bedalov was appointed Executive Director of the Authority on June 25, 2015. Prior to joining the Authority, Mr. Bedalov led economic development efforts in DuPage County as President and Chief Executive Officer of Choose DuPage, a public-private venture that works to attract businesses and promote job creation and economic growth in DuPage County. Before joining Choose DuPage, Mr. Bedalov gained local economic development experience as the President of the Downers Grove Economic Development Corporation. Prior to that, he was the director of global business development and North American sales and marketing for Pulsafeeder. Mr. Bedalov sits on numerous boards and committees including the DuPage Workforce Development Board, the DuPage County Convention and Visitors Bureau, the Midwestern University Advisory Board for the College of Dentistry, Citizens for American Manufacturing, Chicago Metro Metal Consortium, and the Chicagoland Metro Export Initiative. Mr. Bedalov has a B.A. Degree from University of Illinois at Chicago.

Michael J. Colsch, Chief Financial Officer. Mr. Colsch has been Chief Financial Officer of the Authority since April 2003. As Chief of Finance, Mr. Colsch has had a lead role in managing financing of the Authority's Congestion Relief Program which commenced in 2005 and Move Illinois Program which commenced in 2012. Prior to joining the Authority, Mr. Colsch was employed by the Illinois Bureau of the Budget and has been involved in major capital program planning and financing for over twenty-five years. He has managed the State's general obligation, Build Illinois, Illinois First and civic

^{**} In accordance with Public Act 97-582 a director shall not continue in office longer than 60 calendar days after the expiration of that term of office, unless reappointed and qualified in accordance with law.

center bonding programs. Mr. Colsch has a M.A. Degree in Economics from Western Illinois University and a B.A. Degree in Economics from Loras College in Dubuque, Iowa.

Elizabeth Oplawski, Assistant Attorney General and Acting General Counsel to the Authority. Ms. Oplawski was appointed Acting General Counsel on April 4, 2017. The Legal Department is a bureau of the Office of the Attorney General of the State of Illinois. The department provides legal assistance on all aspects of the Tollway operations, including contract preparation, financing operations, construction activities and employment and labor relations. Ms. Oplawski began her legal career with the Illinois Attorney General and worked in the General Law Bureau and the Lake County Regional Office prior to joining the Toll Highway Bureau in December 1998, where she most recently served as the Deputy General Counsel. Her practice includes tort, constitutional, and collections litigation, as well as civil prosecution, consumer advocacy, and employment practices including litigation, counseling and workers compensation management. She graduated from The John Marshall Law School in 1988, and received a B.A., with a major in Communications, from Loyola University of Chicago in 1985.

Paul Kovacs, P.E., Chief Engineer. Mr. Kovacs has been Chief Engineer since November 2007. As Chief Engineer of the Authority, Mr. Kovacs is responsible for the organization of the Engineering Department, including policies, procedures, and performance, to ensure the integrity and safety of the Tollway infrastructure and the implementation of the Move Illinois and Congestion-Relief Programs. He oversees a staff of engineers and consultants and manages the Engineering Department with a combined staff of approximately 500 employees. Mr. Kovacs joined the Authority in 1999. As Deputy Chief and Deputy Program Manager, he successfully managed the high profile conversion to open road tolling under extremely tight deadlines. Mr. Kovacs has also overseen much of the Tri-State and I-88 rehabilitation under the Congestion-Relief Program. Mr. Kovacs received his B.S. Degree in Civil Engineering from the University of Illinois at Urbana-Champaign. He is a Registered Professional Engineer in the States of Illinois and Michigan.

Kevin Artl, Chief Operating Officer. Mr. Artl joined the Authority in December 2016 as its Chief of Staff and has served as its Chief Operating Officer since February 2017. Mr. Artl is responsible for the execution and monitoring of Authority objectives, policies, guidelines and programs and ensuring the Executive Director's goals and objectives are comprehensively addressed among the Authority's approximately 1,400 employees. Mr. Artl reports directly to the Executive Director and oversees the following four departments: (i) Administration; (ii) Toll Operations; (iii) Communications; and (iv) Diversity and Strategic Development. Prior to joining the Authority, Mr. Artl served as Illinois state director for U.S. Senator Mark Kirk. Mr. Artl received his B.A. Degree from Loyola University.

Organizational Structure

The Authority's organizational structure consists of 15 departments, including Administration, Business Systems, Communications, Diversity and Strategic Development, Engineering, Executive Office and Directors, Finance, Information Technology, Inspector General, Internal Audit, Legal, Planning, Procurement, State Police District 15 and Toll Operations. The Executive Director manages the day-to-day operations of the Authority. Authority department chiefs report to the Executive Director except for (i) the Toll Highway Inspector General who, in accordance with the Act, reports to the Board of Directors with respect to the operation of the Inspector General's Office, which is an independent office of the Authority; (ii) the four departments which report to the Chief Operating Officer (who reports to the Executive Director) as described in the preceding paragraph; and (iii) the Chief of Procurement who reports to the Chief Financial Officer. The Commander of State Police District 15 of the State Police also reports to the Superintendent of the State Police, and the General Counsel to the Authority also reports to the Attorney General of the State of Illinois.

The Administration Department is responsible for the development and implementation of administrative policies and procedures and employee compliance therewith.

The Business Systems Department is responsible for overseeing the open road tolling system and collecting toll revenue from toll violators, assessing fines and imposing sanctions. The Business Systems Department's responsibilities also include the customer service associated with electronic toll collection.

The Communications Department is responsible for external and internal communications between the Authority and its constituents, including customers, news media, elected and appointed officials, the general public and employees.

The Diversity and Strategic Development Department is responsible for increasing access to economic opportunities for small businesses and disadvantaged, veteran-, minority- and women-owned business enterprises in construction contracting, construction-related consulting and the supply of other goods and services.

The Engineering Department is responsible for the design, construction and maintenance of the roadway. It also coordinates with community groups, government agencies, and planning organizations on transportation and land-use policies.

The Executive Office and Directors Department manages Tollway System affairs consistent with the Act.

The Finance Department is responsible for general accounting, budgeting, treasury functions, financial reporting, accounts payable, toll revenue audit, payroll, risk management and debt management. In addition, the Finance Department manages certain investments of the Authority and oversees the Procurement Department.

The Information Technology Department is responsible for planning, directing, managing and controlling information technologies and telecommunications throughout the Authority.

The Inspector General's Office is responsible for investigating allegations of waste, inefficiencies, fraud, corruption, misconduct and mismanagement in the day-to-day operations of the Authority. In accordance with the Act the Inspector General is separately appointed by the Governor, with the advice and consent of the Illinois State Senate by the concurrence of three-fifths of the elected members by a record vote, and serves a five-year term.

The Internal Audit Department recommends policies and procedures to ensure that the Authority's Board members and employees, contractors and/or vendors adhere to all state and federal laws and internal rules and regulations.

The Legal Department is a Bureau of the Office of the Attorney General of the State of Illinois. The Attorney General is, by law, the legal advisor and attorney for the Authority.

The Planning Department is responsible for Strategic Programming and Planning, Inter-Governmental Agreements, Environmental and Landscaping, Legislation & Police, Community Relations, Property Management, Geographic Information System (GIS) and Geometrics.

The Procurement Department is responsible for purchasing and procurement issues and is authorized to execute contracts and place orders for goods and services, and is responsible for warehousing of all inventories.

State Police District 15 is one of 21 districts of the Illinois State Police, responsible for providing comprehensive law enforcement services. The entire Tollway System comprises District 15. State police

patrol the Tollway System to enforce speed limits and traffic laws, assist disabled motorists, and provide special details for operations, such as overweight vehicle enforcement.

The Toll Operations Department is responsible for providing the necessary resources and services to maintain the Authority's toll operations and facilities, as well as managing the collection and counting of cash tolls. Additionally, it oversees the day-to-day maintenance and upkeep of the Authority's facilities system-wide.

Labor Relations

As of September 30, 2017, unions represent approximately 1,188 of the Authority's 1,415 employees. The Authority currently has a collective bargaining agreement with the State and Municipal Teamsters, Chauffeurs, and Helpers Union Local 700, representing approximately 445 employees (the "Teamsters"), the majority of which are roadway maintenance personnel, that runs from October 1, 2014 through February 28, 2018. In addition, the Authority has entered into two separate collective bargaining agreements with the Metropolitan Alliance of Police ("MAP 135 & 336") representing 26 employees. The Authority's agreement with MAP 336, the MAP's Civilian Call Takers, runs from November 1, 2014 through October 31, 2018. The agreement with MAP 135, the MAP's Telecommunicators, began May 1, 2013 and expired on April 30, 2017. The Authority is in process of negotiating a new contract with MAP 135. The Authority also employs approximately 498 employees represented by the Service Employees International Union Local 73 ("SEIU"). The SEIU bargaining unit includes toll collectors; money room employees; and clerks, custodians, and warehouse workers. The collective bargaining agreement with SEIU began January 1, 2013 and is scheduled to expire December 31, 2017. The Authority is in process of negotiating a new contract with SEIU. The final group of employees, approximately 219 professional and non-professional white collar employees, is represented by the American Federation of State, County and Municipal Employees, Council 31 ("AFSCME") Local 3883. The agreement with AFSCME began January 1, 2014 and is scheduled to expire December 31, 2017. The Authority is in process of negotiating a new contract with AFSCME.

Pensions

Substantially all of the Authority's employees participate in the State Employees' Retirement System of Illinois ("SERS"), a single-employer, public employee defined-benefit pension plan. The benefits paid by SERS are funded primarily through contributions made by employees participating in SERS, contributions made by the State (the "State Contribution") actuarially calculated pursuant to the provisions of the Illinois Pension Code, as amended (the "Pension Code"), and investment returns on the assets held by SERS. The Authority pays a portion of the State Contribution determined through application of a percentage applied to the salary of the Authority's employees participating in SERS (the "Authority Contribution"). See "Contributions by the State and the Authority" below.

SERS is governed by a 13-member Board of Trustees, consisting of the Illinois Comptroller, six trustees appointed by the Governor with the advice and consent of the Illinois Senate, four trustees elected by SERS members, and two trustees appointed by SERS retirees. As of June 30, 2016, SERS had an unfunded actuarial accrued liability ("UAAL") of \$29,882,766,000 and a funded ratio (the "Funded Ratio") of 30.58%, each calculated on an actuarial basis.

Additional information regarding SERS, including a review of SERS' funding, pension benefit provisions, changes in benefit provisions, employee eligibility requirements including eligibility for vesting, and the authority under which benefit provisions are established, are included in the SERS comprehensive annual financial report ("CAFR") for its fiscal year ended June 30, 2016. The SERS CAFR is available on its website, http://srs.illinois.gov, or by request to State Employees Retirement System, 2101 S. Veterans Parkway, Springfield, Illinois 62794-9255. Neither the content of the SERS CAFR nor the SERS website is incorporated in this Official Statement by reference.

Contributions by the State and the Authority

The State Contribution is calculated by an actuary pursuant to the provisions of the Pension Code. The Pension Code requires the State to contribute annually the level percent of payroll necessary to allow SERS to achieve a 90% funded ratio by State fiscal year 2045.

SERS establishes an employer contribution rate to be applied to fund the State Contribution. The employer contribution rate is expressed as a percentage of payroll for the upcoming fiscal year based on the required contribution for that fiscal year, the estimated payroll of eligible employees, and the recommendations of the actuary. The following table lists the employer contribution rates established by SERS for State fiscal years 2010-2018, a preliminary revision of the 2018 rate for the second half of State fiscal year 2018 and SERS' preliminary employer contribution rate for State fiscal year 2019:

Dates Applicable	Employer Contribution Rate (%)
July 1, 2009 – June 30, 2010	28.377
July 1, 2010 – June 30, 2011	27.988
July 1, 2011 – June 30, 2012	34.190
July 1, 2012 – June 30, 2013	37.987
July 1, 2013 – June 30, 2014	40.312
July 1, 2014 – June 30, 2015	42.339
July 1, 2015 – June 30, 2016	45.598
July 1, 2016 – June 30, 2017	44.568
July 1, 2017 – June 30, 2018	54.013

At its October 31, 2017 Board meeting. SERS: (i) preliminarily reduced the employer contribution rate for the second half of the State fiscal year ending June 30, 2018 (i.e. January 1, 2018-June 30, 2018) from 54.013% to 47.432% and (ii) set a preliminary contribution rate for the State fiscal year ending June 30, 2019 of 51.614%. Both preliminary employer contribution rates are subject to review by the State actuary and expected to be finalized in January 2018.

The Authority pays the portion of the State Contribution to SERS related to the Authority's payroll, calculated pursuant to the applicable employer contribution rate set forth above. The Authority's contributions for Authority fiscal years (calendar years) 2010 through 2016 were as follows:

Dates Applicable	Authority Contribution (Dollars in millions)
January 1, 2010 – Dec 31, 2010	30.3
January 1, 2011 – Dec 31, 2011	32.8
January 1, 2012 – Dec 31, 2012	37.9
January 1, 2013 – Dec 31, 2013	41.9
January 1, 2014 – Dec 31, 2014	46.7
January 1, 2015 – Dec 31, 2015	49.8
January 1, 2016 – Dec 31, 2016	50.2

The Authority expects its contribution for Authority fiscal year 2017 to be within its budgeted amount of \$54.4 million. The Authority's budgeted contribution for Authority fiscal year 2018 as included in its 2018 tentative budget is \$59.3 million based on an employer contribution rate of 54.013%. The Authority's contributions to SERS are predominantly Operating Expenses of the Authority and, as such, are predominantly paid from the Maintenance and Operations Account. See "SECURITY AND

SOURCES OF PAYMENT FOR THE 2017A BONDS – Flow of Funds." For additional information, please see APPENDIX A – "FINANCIAL STATEMENTS – Note 12 – Contributions to State Employees' Retirement System."

The Authority's annual contributions to SERS have increased in recent years and may increase in the future as a result of increases to the employer contribution rate and/or increases to the amount of payroll, and such increases may have a material impact on the Authority's finances. The Authority is unable to quantify the extent of any such impact at this time.

The Authority currently contributes to SERS based on the covered payroll of Authority employees. Through legislative action the State has the ability to modify the basis by which Authority contributions to SERS are determined. The Authority cannot predict the likelihood or the nature of any such future legislative action.

Financial Reporting under GASB Standards

The Governmental Accounting Standards Board ("GASB") promulgates standards for financial reporting, including with respect to financial statements prepared by public pension systems and governments sponsoring such pension systems. Although SERS' actuary utilizes these standards in preparing certain aspects of the annual actuarial valuation and the State uses these standards for financial reporting purposes, such standards do not impact the calculation of the State Contribution or the Authority Contribution.

For the Authority's fiscal years up to and including the fiscal year ended December 31, 2014, the applicable GASB financial reporting standard pursuant to which the Authority's financial statement disclosures related to pensions were prepared was GASB Statement No. 27 (the "**Prior GASB Standard**"). Beginning with the Authority's fiscal year ending December 31, 2015, the applicable GASB financial reporting standard pursuant to which the Authority's financial statement disclosures related to pensions have been prepared is GASB Statement No. 68, as amended by GASB Statement No. 71 (the "**New GASB Standard**").

With respect to SERS and other government pension systems, the New GASB Standard requires calculation and disclosure of a "Net Pension Liability," which is the difference between the actuarial present value of projected benefit payments that is attributed to past periods of employee service calculated pursuant to the methods and assumptions set forth in the New GASB Standard (referred to in such statements as the "Total Pension Liability") and the fair market value of the pension plan's assets (referred to as the "Fiduciary Net Position").

The New GASB Standard requires that SERS produce an allocation of its Net Pension Liability and pension expense (the "Pension Expense") and to recognize proportionate shares for the State's primary government and component units, including the Authority. As a component unit of the State for financial reporting purposes, beginning with the fiscal year ending December 31, 2015 the Authority reports, among other items related to the New GASB Standard, SERS' calculation of the proportionate amount of SERS' Net Pension Liability and Pension Expense allocable to the Authority under the New GASB Standard. The implementation of the New GASB Standard for financial reporting purposes has not changed the Authority's pension-related funding obligations.

SERS has prepared allocations of its Net Pension Liability for each of the fiscal years ended June 30, 2013 through June 30, 2016. The percentage allocated to the Authority (the "Allocation Percentage") in each year was determined by comparing the Authority Contribution to the State Contribution, with certain adjustments, for such years. The Allocation Percentage and the resultant allocated Net Pension Liability for such fiscal years are as follows:

Fiscal Year (June 30)	Allocation <u>Percentage</u>	Allocated Net Pension Liability		
2013	2.5412%	\$620,496,825		
2014	2.6826	727,079,026		
2015	2.6261	735,523,053		
2016	2.6832	900,824,457		

In addition, the portion of the Pension Expense allocated to the Authority for each of the fiscal years ended June 30, 2014 (the first year for which such allocation was made), June 30, 2015 and June 30, 2016 were \$81,995,381, \$62,052,322 and \$115,385,838, respectively. The Pension Expense included in the Authority's financial statements for Authority fiscal years ending December 31, will differ from these amounts due to certain adjustments related to the State's fiscal year-end (June 30) being different from the Authority's fiscal year-end (December 31).

While the portions of SERS' Net Pension Liability and Pension Expense allocated to the Authority are material to the Authority's financial statements, the State Contribution and Authority Contribution to SERS are determined pursuant to the Pension Code. Therefore the New GASB Standard does not impact the State Contribution and Authority Contribution.

Differences between the Statutory Funding Requirements and the Prior GASB Standard

As described above, the State Contribution is determined in accordance with the requirements of the Pension Code. However, the requirements of the Pension Code differ in certain respects from the manner of funding established by the Prior GASB Standard. Specifically, the manner of funding SERS under the Pension Code requires the State to amortize its unfunded liabilities of SERS to a funded ratio of 90% by 2045.

The New GASB Standard does not establish an approach to funding pension plans and therefore does not conflict with the method of funding established in the Pension Code.

Other Post-Employment Benefits

The State provides certain health, dental, vision and life insurance benefits (such post-employment benefits other than pensions being commonly referred to as "other post-employment benefits" or "OPEB") to certain retirees, including former Authority employees, and their dependents. Substantially all State employees, including Authority employees, may become eligible for OPEB if they eventually become annuitants of one of the State sponsored pension plans, including SERS. The Illinois Department of Central Management Services administers these benefits with the assistance of the State's public retirement systems, including SERS. The benefits provided and contribution amounts are subject to periodic change. A summary of the OPEB provisions, including the authority under which such provisions are established, and OPEB funding and cost is included as an integral part of the State CAFR for State fiscal year ended June 30, 2016, provided, however, that the content of such State CAFR is not incorporated in this Official Statement by such reference.

As of December 31, 2016, 1,057 Authority retirees meet the eligibility requirements for OPEB. For the years ended December 31, 2013, 2014, 2015 and 2016, the Authority contributed \$5.3 million, \$3.9 million, \$4.1 million and \$4.2 million, respectively, toward the State's cost of these benefits. The Authority's contributions towards the State's costs of OPEB benefits are Operating Expenses of the Authority and, as such, are paid from the Maintenance and Operations Account.

GASB Statement No. 75, Accounting and Financial Reporting for Postemployment Benefits Other Than Pensions, is expected to be adopted by the Authority beginning with its annual financial

statements for the fiscal year ended December 31, 2018. This statement established standards for recognizing and measuring OPEB liabilities, deferred inflows/outflows of resources and expenses and expenditures. The impact on the Authority's financial statements has not yet been determined, and may be material.

THE TOLLWAY SYSTEM

The Tollway System presently consists of approximately 296 miles of limited access highway in twelve counties in the northern part of Illinois and is an integral part of the expressway system in northern Illinois and the U.S. Interstate Highway System. The entire Tollway System has been designated a part of the U.S. Interstate Highway System.

Since beginning operations in 1958, the Tollway System has served an important role in the development of the northern Illinois economy. During its initial operation, the Tollway System permitted rapid interstate travel between northern Illinois, Indiana and Wisconsin. As the suburban areas surrounding Chicago expanded throughout the 1960's and 1970's, the Tollway System evolved into primarily a commuter travel system, serving suburban Chicago and Chicago O'Hare International Airport. At the present time, the four routes of the Tollway System described below serve, among other areas, suburban Cook County and the Chicago area "collar counties," which together represent one of the fastest growing areas in Illinois in terms of population and employment.

Routes

The Tollway System is currently made up of five Tollways: the Jane Addams Memorial, the Tri-State, the Veterans Memorial, the Ronald Reagan Memorial and Illinois Route 390.

The Jane Addams Memorial Tollway, formerly the Northwest Tollway, constituting a portion of U.S. Interstate Highway 90, is a 76-mile roadway. The Jane Addams Memorial Tollway begins east of the intersection of the Kennedy Expressway from downtown Chicago and the Tri-State Tollway in the vicinity of O'Hare International Airport, and extends to the west, crossing the Fox River just north of Elgin, Illinois. From there it runs northwesterly to Rockford, Illinois, and then northerly to a point near the Illinois-Wisconsin border, where it feeds into the Wisconsin portion of U.S. Interstate Highway 90 leading to Madison, Wisconsin.

The Tri-State Tollway, constituting portions of U.S. Interstate Highways 80, 94 and 294 and including the 5-mile Edens Spur, is an 84-mile beltway around the Chicago metropolitan area. It extends from a point near the Indiana state line where it intersects with the Bishop Ford and the Kingery Expressways to a point near the Illinois-Wisconsin border, where it connects with U.S. Route 41 and U.S. Interstate Highway 94 from Milwaukee. The Tri-State also connects with the Ronald Reagan Memorial Tollway to the western suburbs, the Eisenhower Expressway to downtown Chicago, the Jane Addams Memorial Tollway to the northwest suburbs, the Kennedy Expressway to downtown Chicago, the north end of the Edens Expressway to the north shore suburbs and downtown Chicago, and the Stevenson Expressway to downtown Chicago. From its southern terminus the Tri-State Tollway has a direct connection to the Indiana Toll Road via the Kingery Expressway and U.S. Interstate Highway 80. The Tri-State Tollway is the most traveled Tollway in the Tollway System, accounting for approximately 37% of the transactions of the Tollway System.

The Veterans Memorial Tollway (Interstate 355), formerly the North-South Tollway, is a 30-mile highway generally paralleling Illinois Route 53 in DuPage and Will Counties between approximately the intersection of Army Trail Road and the U.S. Interstate Highway 290 spur in Addison on the north and U.S. Interstate Highway 80 (near Joliet) on the south. The Veterans Memorial Tollway, which opened in December 1989, is the newest addition to the Tollway System and consists of six through lanes along its entire length. The Veterans Memorial Tollway runs through or near the communities of Bolingbrook,

Downers Grove, Naperville, Lombard, Glen Ellyn and Wheaton. A 12.5-mile south extension of the Veterans Memorial Tollway through Will County from U.S. Interstate Highway 55 to U.S. Interstate Highway 80 (the "**South Extension**") opened on November 12, 2007, increasing the size of the Veterans Memorial Tollway to 30 miles.

The Ronald Reagan Memorial Tollway, formerly the East-West Tollway, constituting a portion of U.S. Interstate Highway 88, covers 96.5 miles and begins east of the junction of the Tri-State Tollway and the Eisenhower Expressway and runs southwest and west, providing service to Oak Brook, Naperville, Aurora, DeKalb and Dixon, Illinois, ending at U.S. Route 30 in the Sterling/Rock Falls area. From U.S. Route 30, U.S. Interstate Highway 88 is a toll-free facility connecting to U.S. Interstate Highway 80 and the Quad Cities.

Illinois Route 390, formerly known as the Elgin O'Hare Expressway, is the first all-electronic roadway to open on the Tollway System. Toll collection began July 5, 2016 on the western segment of the Illinois Route 390 Tollway from Lake Street (U.S. Route 20) to I-290. The eastern segment of Illinois Route 390 from I-290 East to Illinois Route 83 opened to traffic with all-electronic tolling on November 1, 2017. Illinois Route 390 is the east-west portion of the Elgin O'Hare Western Access Project (as defined below under "THE CAPITAL PROGRAM – The Move Illinois Program"). The Elgin O'Hare Western Access Project also includes a planned north-south connection from the eastern terminus of Illinois Route 390, connecting I-90 at Elmhurst Road to the north and I-294 near North Avenue to the south, which is currently planned to be completed by 2026 and is currently expected to be designated as U.S. Interstate Highway 490.

Other Limited Access Highways

There are no limited access freeways or other limited access highways under construction, and to the knowledge of the Authority, no Federal, state or other agency is now planning the construction, improvement or acquisition of any highway or other facility that may be materially competitive with the Tollway System.

Patron Service Areas

Six patron service areas ("Oases") serve the existing Tollway System. These Oases are comprised of patron service buildings that house washroom facilities, restaurants and other traveler-related convenience services ("Oases pavilions") and motor fuel facilities ("Oases fuel facilities"). In 2002, the Authority entered into separate triple-net lease agreements with Wilton Partners Tollway LLC ("Wilton") for developing, operating, maintaining and managing the Oases pavilions and with ExxonMobil Oil Corporation ("Exxon") for developing, operating, maintaining and managing the Oases fuel facilities. The lease agreements extend until April 2027.

On September 30, 2010, SFI Chicago Tollway LLC ("SFI"), an iStar subsidiary, took ownership of the Wilton leasehold, following court approval of a foreclosure sale. SFI contracts with MB Real Estate Services, LLC to manage the day-to-day operation of the Oases pavilions. The guaranteed minimum rent for the Oases pavilions was \$743,000 in lease years 4-10 (2006–2012) and increased to \$850,000 in years 11-25 (2012 – 2027) (subsequently reduced as described below). Over and above the guaranteed minimum rent, if SFI sublessees' sales exceed certain sublease-specific break points, the Tollway also shares in a percentage of the profits.

In 2011, Exxon assigned its leasehold interest in the Oases fuel facilities to 7-Eleven. Guaranteed rent for the Oases fuel facilities is \$900,250 annually.

In connection with widening and reconstruction work on the Jane Addams Memorial Tollway (I-90), which is part of the Move Illinois Program, on September 26, 2013, the Tollway's Board of Directors

approved an agreement to terminate the portions of the Oases lease specifically applicable to the Des Plaines Oasis. The Tollway provided the required advance notice to SFI and assumed possession of this Oasis facility for demolition purposes on April 1, 2014 after, in accordance with the terms of the lease, negotiating compensation to SFI, consisting of \$8.8 million from the Authority and \$500,000 from a reserve account. As a result of this limited lease termination, effective April 1, 2014 the annual Guaranteed Rent paid by SFI to the Tollway for the remaining Oases pavilions was reduced from \$850,000 to \$728,571. This lease termination with SFI related to the Des Plaines Oasis did not result in the removal of the 7-Eleven fuel station and associated retail convenience store at such Oasis nor did it affect the lease payments to the Authority therefor.

Toll Collections

At present, the Authority utilizes a combination of a barrier system, an open road tolling ("ORT") system and all-electronic tolling ("AET") facilities for toll collection along its 296 miles of limited access roadway. The system consists of 28 mainline and 59 ramp toll plazas. Twenty-two mainline plazas and two of the ramp plazas have attendants for motorists requiring change or receipts. Six mainline plazas are AET Facilities that require either transponder or license plate information for payments. Fifty ramp plazas are unattended and automated and accept payment only in coins or through electronic toll collection as described below. Seven ramp plazas are AET facilities. Two ramp plazas include a combination of an entrance and exit that accepts coins and electronic payments, and an entrance and/or exit that is an AET.

In addition to manned toll booths and automatic toll equipment, the Authority has installed an electronic toll collection system under the "I-PASS" service mark. I-PASS enables customers to pre-pay their tolls through an I-PASS account and have an electronic debit from their I-PASS account each time they go through a collection lane. The I-PASS customer's account is typically set up to replenish itself by a pre-determined amount from a credit card on file once it reaches a minimum balance. All toll collection lanes have I-PASS. In addition, special lanes dedicated to I-PASS users only are located throughout the Tollway System. The Authority currently operates 113 I-PASS open road tolling lanes and 82 AET lanes that allow cars and trucks to travel through at the posted speed limit and 133 dedicated I-PASS Only lanes that allow vehicles to pass through toll plazas at reduced speeds (5-30 mph). There are currently approximately 6.3 million I-PASS transponders outstanding, and approximately 87% percent of all toll transactions are I-PASS based.

For a customer that travels through an electronic toll collection lane in a vehicle without a working transponder but with a license plate that camera image review shows is registered to an active I-PASS account, the Authority debits such account at the applicable electronic toll rate via a process called "video-tolling" or "v-tolling." The Authority has proposed revising its video-tolling charges for passenger cars as follows: for any license plate with v-toll transactions within a given month, the electronic toll rate will be applied to the first five video tolls and the cash toll rate will be applied to any subsequent video tolls. The cash toll rate is typically double the electronic toll rate. The Authority expects this change to passenger car video-tolling to become effective in January 2018. Such effective date is subject to change.

The I-PASS system is designed to alleviate congestion and reduce travel times. I-PASS open road tolling lanes can process more than 2,000 vehicles per hour, compared to manual lanes at 350 vehicles per hour. As part of the Authority's Congestion-Relief Plan (described under "THE CAPITAL PROGRAM – The Congestion Relief Program"), the Tollway System was fully converted during 2005 and 2006 to an open road tolling system for I-PASS users.

In September, 2005 the Authority became a member of the E-ZPass Interagency Group (IAG). As a result, motorists in states that have E-ZPass transponders are able to use them to electronically pay tolls on the Tollway System and motorists with I-PASS transponders are able to use them to

electronically pay tolls on highways and bridges that are part of the E-ZPass system. E-ZPass is currently in use on the toll facilities in the following fifteen states in addition to Illinois: Delaware, Indiana, Kentucky, Maine, Maryland, Massachusetts, North Carolina, New Hampshire, New Jersey, New York, Ohio, Pennsylvania, Rhode Island, Virginia and West Virginia. In addition, the Chicago Skyway toll bridge is part of the E-ZPass system, which means that I-PASSes are accepted.

In order to ensure that vehicles pay the tolls that they incur, the Authority has implemented various technologies to improve enforcement. The Authority maintains an extensive violation enforcement system ("VES") which has resulted in revenue totaling approximately \$269.4 million from 2012 through 2016 (see "Table Five – Summary of Operating Revenues, Maintenance and Operating Expenses, Net Operating Revenues and Debt Service Coverage for the Years Ended December 31, 2012 – December 31, 2016" and "Financial Information Discussion – Toll Revenue Collection"). VES employs in-ground technology which interfaces with the toll payment medium, either currency or electronically based, to determine whether the detected vehicle paid the proper toll. If the proper toll was not paid, a camera system snaps multiple digital photos of the vehicle plate. The plate is then cross-checked against the Illinois Secretary of State or appropriate out-of-state department of motor vehicles databases to identify the alleged violator. Non-gated toll lanes are fitted with VES cameras.

The Authority has statutory authority to fix, assess and collect civil fines against toll violators and to establish by rule a system of civil administrative adjudication to adjudicate alleged instances of toll violations, as detected by the Authority's violation enforcement system. The Authority has established fines for toll violations and an administrative adjudication process for adjudicating disputes relating to alleged toll violations. Under current practice, if there are three or more unpaid tolls within a one-year period, the Authority issues a Notice Violation for all such unpaid tolls within 90 days of the third or greater unpaid toll. The alleged violator can schedule an administrative hearing to challenge one or more violations. If the hearing officer, or the Circuit Court on administrative review, finds that a toll violation or violations has occurred, or a judgment by default is entered, the amount of the unpaid toll plus a \$20 (\$10 on Illinois Route 390) fine per violation is levied on the registered owner of the vehicle involved in the violation(s). Violators who do not pay the unpaid tolls and the \$20 fines per violation are subject to having their fines increased by \$50 to \$70 (\$25 to \$35 total on Illinois Route 390) per violation. The Authority may refer Illinois violators who fail to pay their unpaid tolls and fines to the Office of the Secretary of State, which may revoke the violator's license plate registration and driving privileges.

The outside vendors which are responsible for most of the Authority's functions and services relating to electronic toll collection are Electronic Transaction Consultants Corp. ("ETCC") and Accenture, LLP ("Accenture"). ETCC's responsibilities include maintenance of roadway; vehicle identification and classification technology; recording, storing and auditing toll transactions; electronic collection of toll revenue; and managing the roadway violation enforcement system. ETCC's contract with the Authority began June 29, 2005, with a five-year initial term, followed by extensions of the contract through December 31, 2016. The Authority entered into a new contract with ETCC for a one-year term ending December 31, 2017, and expects to enter into a new contract with ETCC for a one-year term ending December 31, 2018. Accenture is responsible for a back office suite of applications for managing I-PASS accounts, interfacing with the E-Z Pass System, and integrating with the roadway violations enforcement and toll collection technology. The Accenture tolling solution provides customer service and billing capabilities and system monitoring and financial reporting functionalities. The Accenture back office system was implemented in September 2016. Accenture's contract with the Authority began in October, 2013, with an initial term that expires in October 2019, with four one-year renewal options.

Toll Rates

The Authority has undertaken six major toll adjustments. The first major adjustment generally increased toll rates in 1963, the second generally decreased toll rates in August 1970, the third increased toll rates in September 1983 and the fourth increased toll rates in January 2005. As a part of the fourth adjustment, the Tollway simplified the rate structure, reducing the defined classes of vehicles from ten classes to the four classes utilized today. Class 1 is a passenger car class and the other three classes are for commercial vehicles and consist of small, medium and large truck classes, generally classified by number of axles.

The fifth adjustment, which was approved by the Authority's Board in August 2011 in conjunction with the authorization of the Move Illinois Program, became effective on January 1, 2012, and increased passenger car toll rates by approximately 87%. The sixth adjustment was initially approved by the Authority's Board in November of 2008 and affirmed in August of 2011. The sixth adjustment increased most commercial vehicle toll rates by approximately 60%. Approximately two-thirds of the increase became effective on January 1, 2015, approximately one-sixth of the increase became effective on January 1, 2016 and the remainder of the increase became effective on January 1, 2017. The sixth adjustment also imposed an annual adjustment based on the Consumer Price Index for All Urban Consumers to commercial vehicle toll rates effective on January 1, 2018 and every January 1st thereafter. The first such annual adjustment, effective January 1, 2018, will increase commercial vehicle toll rates by 1.839% (rounded to the nearest nickel).

The Authority currently charges discounted rates for commercial vehicles during certain times and for passenger cars that utilize I-PASS instead of cash. Lower rates are charged for commercial vehicles using the Tollway System during overnight hours (10:00 p.m. – 6:00 a.m.) in order to help with congestion and expedite travel times. The daytime rates for the three commercial vehicle classes of large (Tier 4), medium (Tier 3) and small (Tier 2) are \$6.00, \$3.40 and \$2.25, respectively, at typical mainline plazas. The corresponding overnight (10:00 p.m. – 6:00 a.m.) rates are discounted to \$4.50, \$2.65 and \$1.50. In addition to overnight discounting for commercial vehicles, the Authority discounts toll rates for passenger cars that are I-PASS users paying electronically by 50% compared to passenger car users paying with cash. At a typical Tollway mainline plaza, passenger car I-PASS users pay \$0.75, compared to \$1.50 for passenger car users paying with cash.

Table One sets forth the toll rates paid by various classes of motor vehicles at a typical mainline toll plaza for the periods shown.

[REMAINDER OF PAGE INTENTIONALLY LEFT BLANK]

TABLE ONE

ILLINOIS TOLLWAY TOLL RATES BY VEHICLE CLASS

Vehic	le Class						2005 - 2	011(1)(2)(3)	2012 - 2	014(1)(2)(3)	2015	5(1)(2)(3)	2016	(1)(2)(3)	2017	7(1)(2)(3)
Current	Pre-2005	Description	1959-1963	1964-1970	1971-1983	1983-2004	Non- Discounted	Discounted	Non- Discounted	Discounted	Non- Discounted	Discounted	Non- Discounted	Discounted	Non- Discounted	Discounted
1	1	Automobile, motorcycle, taxi, station wagon, ambulance, single unit truck or tractor, two axles, four or less tires	\$0.30	\$0.35	\$0.30	\$0.40	\$0.80	\$0.40	\$1.50	\$0.75	\$1.50	\$0.75	\$1.50	\$0.75	\$1.50	\$0.75
2	2	Single unit truck or tractor, buses, two axles, six tires	\$0.40	\$0.45	\$0.30	\$0.50	\$1.50	\$1.00	\$1.50	\$1.00	\$2.10	\$1.40	\$2.25	\$1.50	\$2.40	\$1.60
3	3	Three axle trucks and buses	\$0.50	\$0.50	\$0.45	\$0.75	\$2.25	\$1.75	\$2.25	\$1.75	\$3.15	\$2.45	\$3.40	\$2.65	\$3.60	\$2.80
3	4	Trucks with four axles	\$0.50	\$0.60	\$0.60	\$1.00	\$2.25	\$1.75	\$2.25	\$1.75	\$3.15	\$2.45	\$3.40	\$2.65	\$3.60	\$2.80
3	7	Class 1 vehicle with one axle trailer	\$0.50	\$0.50	\$0.45	\$0.60	\$2.25	\$1.75	\$2.25	\$1.75	\$3.15	\$2.45	\$3.40	\$2.65	\$3.60	\$2.80
3	8	Class 1 vehicle with two axle trailer	\$0.50	\$0.60	\$0.60	\$0.80	\$2.25	\$1.75	\$2.25	\$1.75	\$3.15	\$2.45	\$3.40	\$2.65	\$3.60	\$2.80
4	5	Truck with five axles	\$0.50	\$0.75	\$0.75	\$1.25	\$4.00	\$3.00	\$4.00	\$3.00	\$5.60	\$4.20	\$6.00	\$4.50	\$6.40	\$4.80
4	6	Truck with six axles	\$0.50	\$0.90	\$0.90	\$1.50	\$4.00	\$3.00	\$4.00	\$3.00	\$5.60	\$4.20	\$6.00	\$4.50	\$6.40	\$4.80
4	9	Miscellaneous passenger car, special or unusual vehicles not classified above	\$0.50	\$0.90	\$1.00	\$1.00 ⁽⁴⁾	\$4.00	\$3.00	\$4.00	\$3.00	\$5.60	\$4.20	\$6.00	\$4.50	\$6.40	\$4.80
4	10	Miscellaneous commercial vehicle, special or unusual vehicles not classified above				\$1.75 ⁽⁴⁾	\$4.00	\$3.00	\$4.00	\$3.00	\$5.60	\$4.20	\$6.00	\$4.50	\$6.40	\$4.80

⁽¹⁾ The toll rates listed above are toll rates for 11 of the 28 mainline plazas on the existing Tollway System. Toll rates at the other 17 mainline plazas are higher by various amounts. A complete listing of toll rates at each Tollway System plaza may be found on the Authority's website. No other information from the Authority's website is incorporated by reference into this Official Statement. Toll rates on the Elgin O'Hare corridor are significantly higher, on a per-mile basis, than average toll rates on the existing Tollway System.

⁽²⁾ Class 1 vehicles making payment via I-PASS are tolled at the discounted rate, and the non-discounted rate applies to cash forms of payment.

⁽³⁾ Commercial vehicles (Classes 2-4) are tolled at a discounted rate during the overnight period of 10 p.m. – 6 a.m. whether paying by I-PASS or cash (the "Overnight Discount Rate"). Prior to January 1, 2009, commercial vehicles paying by I-PASS were tolled at the discounted rate for certain off-peak time periods (the "I-PASS Off-Peak Discount Rate"). This I-PASS Off-Peak Discount Rate expired on 12/31/2008. The Overnight Discount Rate continues. After year 2017, commercial vehicle toll rates will adjust annually at approximately the rate of change of the Consumer Price Index for All Urban Consumers, beginning with a 1.839% increase effective January 1, 2018.

⁽⁴⁾ In 1983-2004, the Class 9 rate was \$0.20 per axle and the Class 10 rate was \$0.25 per axle. Amounts shown assume a passenger car with three axle trailer for Class 9 and a truck with seven axle trailer for Class 10.

Under the Act, the Authority has the exclusive right to fix, adjust, revise and collect tolls for the use of the Tollway System. Such tolls are required to be fixed and adjusted at rates calculated to provide the lowest reasonable toll rates to provide funds that will be sufficient, together with other revenues of the Authority, to pay the costs of any authorized new construction or reconstruction, operating, regulating and maintaining the Tollway System and paying debt service on Outstanding Bonds. The Authority may increase tolls by vote of a majority of its Board of Directors, after conducting a public hearing in each county in which the proposed increase is to take place. No other State executive, administrative or regulatory body or regional or local governmental or regulatory body has the authority to limit or restrict such rates and charges.

Historical Toll Transactions and Toll Revenues

Table Two sets forth annual toll transactions for passenger and commercial vehicles for selected years since 1964.

TABLE TWO

ANNUAL TOLL TRANSACTIONS – PASSENGER AND COMMERCIAL VEHICLES⁽¹⁾

1964-2016 (SELECTED YEARS)

(Transactions in thousands)

Year	Passenger	Commercial	Total	% Passenger
1964	72,721	7,005	79,726	91.21
1969	146,476	14,488	160,964	91.00
1974	204,360	28,446	232,806	87.78
1979	268,051	42,606	310,657	86.29
1984	308,104	42,890	350,994	87.78
1989	428,745	57,193	485,938	88.23
1994	565,601	66,693	632,294	89.45
1999	648,269	71,835	720,104	90.02
2004	714,120	109,025	823,145	86.76
2005	695,378	85,068	780,446	89.10
2006	678,535	85,590	764,125	88.80
2007	696,055	92,237	788,292	88.30
2008	688,516	89,366	777,882	88.51
2009	694,837	80,516	775,353	89.62
2010	730,797	86,286	817,083	89.44
2011	743,195	89,633	832,828	89.24
2012	711,680	92,100	803,780	88.54
2013	720,513	95,528	816,042	88.29
2014	737,238	101,041	838,279	87.95
2015	777,719	103,896	881,615	88.22
2016	823,643	108,248	931,891	88.38

Source: Authority's Comprehensive Annual Financial Report for the Year Ended December 31, 2016.

⁽¹⁾ In 2003, a new Integrated Toll Collection System was completed which classified vehicles by axle counts in relation to the toll paid by each vehicle. In 2004, commercial vehicle counts were inflated by the new classification system due to passenger vehicle overpayments at ramp plazas. Due to the toll increase in January 2005, the classification system has more accurately recorded passenger and commercial vehicle counts for 2005 and beyond. The Tollway estimates that about 50% of the decline in commercial vehicle transactions between 2004 and 2005 can be attributed to the over count of commercial vehicles and the corresponding under count of passenger vehicles in 2004. In 2006, the Tollway permanently converted from bidirectional to one-way tolling

at the Belvidere and Marengo Mainline Toll Plazas on the Jane Addams Memorial Tollway in conjunction with a doubling of the fares at those plazas. Due to this reconfiguration, total transactions were reduced by 14.6 million in 2006 with no localized revenue impact.

Table Three sets forth annual toll revenues generated by passenger and commercial vehicles for selected years since 1964.

TABLE THREE
ANNUAL TOLL REVENUES – PASSENGER AND COMMERCIAL VEHICLES⁽¹⁾
1964-2016 (SELECTED YEARS)
(Dollars in thousands)

Year	Passenger	Commercial	Total	% Passenger	
1964	\$ 26,284	\$ 4,888	\$ 31,172	84.32	
1969	46,872	8,803	55,675	84.19	
1974	55,419	14,891	70,310	78.82	
1979	73,048	24,068	97,116	75.22	
1984	114,233	43,094	157,327	72.61	
1989	155,394	57,387	212,781	73.03	
1994	215,221	66,922	282,143	76.28	
1999	259,448	73,178	332,626	78.00	
2004	287,218	104,368	391,586	73.35	
$2005^{(2)}$	341,352	239,090	580,442	58.81	
2006	324,556	242,944	567,500	57.19	
2007	321,008	251,085	572,093	56.11	
2008	335,653	247,994	583,647	57.51	
2009	334,520	257,544	592,063	56.50	
2010	348,946	279,808	628,754	55.50	
2011	354,186	298,488	652,674	54.27	
$2012^{(2)}$	615,957	306,433	922,390	66.78	
2013	622,349	320,803	943,152	65.99	
2014	630,556	338,416	968,972	65.07	
$2015^{(2)}$	662,720	483,910	1,146,629	57.80	
2016	686,846	529,452	1,216,298	56.47	

Source: Authority's Comprehensive Annual Financial Report for the Year Ended December 31, 2016.

⁽¹⁾ See the footnote to Table Two regarding change in traffic counts resulting from completion of the Integrated Toll Collection System.

Due to significant changes to rate structures implemented in 2005, 2012 and 2015, the percentage of revenues from passenger vehicles decreased significantly in 2005, increased significantly in 2012 and decreased significantly in 2015.

Historical Net Operating Revenues

Table Four sets forth operating revenues, maintenance and operating expenses, and net operating revenues for selected years since 1964.

TABLE FOUR OPERATING REVENUES, MAINTENANCE AND OPERATING EXPENSES, AND NET OPERATING REVENUES⁽¹⁾⁽²⁾ 1964-2016 (SELECTED YEARS)

(Dollars in thousands)

Operating Maintenance and Operating Net Operating							
Year	Revenues	Expenses	Revenues				
1964	\$ 32,135	\$ 6,832	\$ 25,303				
1969	57,395	13,015	44,380				
1974	72,737	23,715	49,022				
1979	100,436	39,733	60,703				
1984	162,108	56,639	105,469				
1989	254,734	85,065	169,669				
1994	309,949	116,996	192,953				
1999	366,092	146,881	219,211				
2004	423,427	198,302	225,125				
2005	613,034	205,575	407,459				
2006	606,954	213,510	393,444				
2007	637,794	222,295	415,499				
2008	691,113	244,275	446,838				
2009	658,052	255,185	402,867				
2010	672,760	250,857	421,903				
2011	697,416	245,975	451,441				
2012	963,755	253,058	710,697				
2013	1,009,776	277,512	732,263				
2014	1,036,156	297,821	738,335				
2015	1,220,463	298,479	$921,984^{(3)}$				
2016	1,298,800	309,239	989,561 ⁽³⁾				

Source: Authority's Comprehensive Annual Financial Report for the Year Ended December 31, 2016.

⁽¹⁾ Determined in accordance with the Series 1955 Bond Resolution through December 26, 1985, and in accordance with the Indenture on the Trust Indenture Basis (as defined in this Official Statement) subsequent to December 26, 1985. See "FINANCIAL INFORMATION - Financial Information Discussion - GAAP Basis and Trust Indenture Basis." See Table Five for items included in Operating Revenues and Maintenance and Operating Expenses.

⁽²⁾ Totals may not add due to rounding.

⁽³⁾ For a discussion of changes from 2014 to 2015 and 2015 to 2016, see "FINANCIAL INFORMATION – Financial Information Discussion."

Table Five presents, for 2012 through 2016, a more detailed review of operating revenues, maintenance and operating expenses, net operating revenues and debt service coverage. Estimated net operating revenues and debt service coverage for 2017 and projections through 2031 are set forth as part of Table Seven.

TABLE FIVE

SUMMARY OF OPERATING REVENUES, MAINTENANCE AND OPERATING EXPENSES, NET OPERATING REVENUES⁽¹⁾⁽²⁾ AND DEBT SERVICE COVERAGE FOR THE YEARS ENDED DECEMBER 31, 2012 – DECEMBER 31, 2016

(Dollars in Thousands)

	2012	2013	2014	2015	2016
Operating Revenues: Toll Revenue	\$922,390	\$943,152	\$968,972	\$1,146,629	\$1,216,298
Toll Evasion Recovery(3)	32,599	54,221	53,769	64,323	64,491
Concession/Miscellaneous	7,377	11,537	12,373	7,664	11,481
Investment Income	1,389	866	1,041	1,846	6,530
Total Operating Revenue	\$963,755	\$1,009,776	\$1,036,156	\$1,220,463	\$1,298,800
Maintenance and Operating Expenses:					
General Administration	\$ 19,971	\$ 19,138	\$ 24,192	\$ 23,851	\$ 25,731
Engineering &					
Maintenance	39,144	43,225	47,614	55,477	53,650
Toll Services	93,590	106,321	107,326	101,415	109,854
Police, Safety and Communication	22,808	22,551	27,606	24,958	27,256
Insurance and Employee	77,544	86,278	91,082	92,778	92,748
Benefits					
Total Expenses	\$253,058	\$277,513	\$297,821	\$298,479	\$309,239
Net Operating Revenues	\$710,697	\$732,263	\$738,335	\$921,984	\$989,561
Total Debt Service ⁽⁴⁾	\$250,253	\$297,708	\$308,443	\$358,846	\$387,933
Net Revenues After Debt Service ⁽⁴⁾	\$460,444	\$434,555	\$429,892	\$563,139	\$601,628
Debt Service Coverage ⁽⁴⁾	2.84	2.46	2.39	2.57	2.55

Source: Comprehensive Annual Financial Report for the Year Ended December 31, 2016.

⁽¹⁾ Determined in accordance with accounting principles set forth in the Indenture and may differ from financial statements prepared in accordance with generally accepted accounting principles. Maintenance and Operating Expenses exclude depreciation and amortization. See "FINANCIAL INFORMATION - Financial Information Discussion - GAAP Basis and Trust Indenture Basis."

⁽²⁾ Totals may not add due to rounding.

⁽³⁾ In 2012, the Tollway changed its accounting of fines to a cash basis, recognizing fines as revenues when collected. The amount of evasion recovery shown in 2012 includes a one-time accounting adjustment of (\$11.6 million) to remove the dollar amount of fines receivable net of bad debt expense as of December 31, 2011.

⁽⁴⁾ Debt service does not net out Subsidy Payments received by the Authority in connection with the 2009A Bonds and 2009B Bonds issued as Build America Bonds.

Historically, Net Revenues after Debt Service have been used primarily to fund deposits to the Renewal and Replacement Account and the Improvement Account in amounts budgeted by the Authority. The Authority anticipates that Net Revenues after Debt Service will continue to be so applied.

THE CAPITAL PROGRAMS

The Authority currently has one capital program materially in process: the Move Illinois Program scheduled for the period 2012-2026. The Authority's prior capital program, the Congestion-Relief Program, is continuing but is substantially complete. In accordance with the Indenture, a resolution of the Authority, supported by a certificate of the Consulting Engineers, evidencing the completion of the Congestion-Relief Program is expected to be delivered prior to the end of 2017.

The Move Illinois Program

The Move Illinois Program is the Authority's capital program for 2012-2026. comprehensive, capital program that commits approximately \$14.3 billion in transportation funding to complete the rebuilding of the Tollway System, improve mobility, relieve congestion, reduce pollution and link economies across northern Illinois. The Move Illinois Program is expected to be funded in part from the issuance of approximately \$5.7 billion of Bonds, of which \$2.8 billion will have been issued upon the issuance of the 2017A Bonds, with the remainder coming from Revenues. See "PLAN OF FINANCE" for anticipated timing of issuance of the Additional Bonds. The Authority approved the Move Illinois Program on August 25, 2011 in an amount of \$12.15 billion. By resolution adopted on April 27, 2017, the Board of Directors of the Authority approved certain enhancements to the Move Illinois Program, increasing its total estimated cost to \$14.3 billion. In connection with the initial approval of the Move Illinois Program, the Authority approved an approximately 87% increase in passenger vehicle toll rates effective January 1, 2012. The Authority also affirmed a previously approved increase in commercial vehicle toll rates. The commercial vehicle toll rate increase consists of an approximately 60% increase that was phased in over January 1, 2015-2017 and an annual adjustment to be applied beginning January 1, 2018 based on the Consumer Price Index for All Urban Consumers. See "THE **TOLLWAY SYSTEM - Toll Rates."**

The basis for the Move Illinois Program was a capital needs analysis performed by Tollway staff and consultants that included a comprehensive assessment of the current and future physical and operational characteristics of the entire Tollway System. Previous long-range plans were reevaluated, the needs of communities and stakeholders were catalogued and new technology and transit opportunities were explored. This evaluation became the foundation of the Move Illinois Program, which will provide additional capacity, relieve congestion and maintain the region's competitiveness with other major cities in the United States and around the world.

The Move Illinois Program includes approximately \$10 billion to fund improvements to the existing Tollway System necessary to keep it in a state of good repair. Such projects include:

- Reconstructing and widening the Jane Addams Memorial Tollway (I-90) from the Tri-State Tollway (I-294) near O'Hare Airport to the I-39 interchange in Rockford (substantially complete)
- Reconstructing and widening the central Tri-State Tollway (I-294) from 95th Street to Balmoral Avenue and the Edens Spur (I-94).
- Preserving the Ronald Reagan Memorial Tollway (I-88)
- Preserving the Veterans Memorial Tollway (I-355)
- Repairing roads, bridges, and maintenance facilities
- Other capital projects

The Move Illinois Program commits an additional approximately \$4 billion to new priority projects that focus on enhancing regional mobility including:

- Constructing new interchanges for I-294 at the I-57 and 147th Street ramps
- Rehabilitation and widening of the portion of Illinois Route 390 formerly known as the Elgin-O'Hare Expressway and construction of an approximately four mile eastward extension of Illinois Route 390 (substantially complete); and completion of a north-south connection along the boundary of O'Hare International Airport linking the eastern terminus of Illinois Route 390 to I-90 at Elmhurst Road to the north and I-294 near North Avenue to the south, which such north-south connections is currently expected to be designated as U.S. Interstate Highway 490 (the "Elgin-O'Hare Western Access Project")
- Implementing features to accommodate transit and provide increased flexibility for passenger vehicles on the Jane Addams Memorial Tollway (I-90)
- Planning for other projects including the Illinois Route 53 Corridor

The Move Illinois Program also includes environmental initiatives such as wetland and endangered species mitigation, fuel consumption reduction and "green" construction materials and practices and introduction of new intelligent transportation systems.

As described later in "THE CAPITAL PROGRAMS – Potential Additional Capital Projects – Statutory Approvals for New Toll Highways," certain approvals of the Governor and the General Assembly are required by the Act in connection with the Authority's issuance of bonds to finance costs related to new toll highways, including a requirement that prior to the issuance of bonds for the commencement of construction of any new toll highway, that particular toll highway shall be authorized by a joint resolution of the Illinois General Assembly. The Authority held multiple public hearings relating to the Move Illinois Program. The Authority presented preliminary plans and preliminary cost estimates to the Governor, which plans and estimates were approved by the Governor on October 7, 2011. On May 23, 2013, the Illinois Senate approved a House Joint Resolution HJR0009 adopted by the Illinois House on May 1, 2013, authorizing the Authority to expand the Tollway System through the construction of the Elgin-O'Hare Project. All requisite approvals have now been obtained for the Elgin-O'Hare Project, which commenced in October 2013.

The Congestion-Relief Program

On September 30, 2004, the Authority approved a ten-year, \$5.3 billion, capital improvement plan known as the Congestion-Relief Plan: Open Roads for a Faster Future (the "Congestion-Relief Plan"), and also approved an adjustment in toll rates. See "THE TOLLWAY SYSTEM – Toll Rates" above. The Congestion-Relief Plan was designed to reduce congestion and add capacity by rebuilding, restoring and expanding the Tollway System and utilizing open road tolling as described in this Official Statement. The Authority redesignated the Congestion-Relief Plan as the Congestion-Relief Program (the "CRP") once implementation was underway. The Authority reassessed the CRP during 2007. A number of projects were reevaluated and modified or enhanced due to roadway conditions or to accommodate input from affected municipalities. Due to increased material and construction costs, the budgets for remaining projects were reevaluated and in some cases increased. Finally, significant additions were made to the CRP to address additional portions of the system and to provide access improvements to the Tollway. Based upon these changes, the overall budget for the CRP was increased to \$6.3 billion and the schedule lengthened by two years from 2014 to 2016. The revised CRP was approved by the Authority at its September 7, 2007 Board meeting. Subsequent progress of the CRP has allowed management to reduce the total cost of the CRP to its current \$5.7 billion.

The goals of the CRP, set forth below, have been realized:

- provide congestion relief by converting the entire mainline system to open road tolling;
- widen a significant portion of the roadway network;
- rebuild or rehabilitate most of the existing pavement;
- extend I-355 south from I-55 to I-80; and
- upgrade or add interchanges system-wide to meet the needs of growing communities.

Proceeds of the 2005 Bonds, the 2006 Bonds, the 2007 Bonds, the 2008B Bonds, the 2009A Bonds and the 2009B Bonds were used to pay a portion of the costs of the capital projects in the Congestion-Relief Program. None of the remaining costs of the CRP are expected to be financed by bonds or other forms of debt. The CRP is substantially complete (99% as of September 30, 2017).

For additional information about both the Move Illinois Program and the Congestion-Relief Program, please see APPENDIX B.

Relations with Contractors

The Authority uses various contractors and trades utilized by contractors (together, "construction contractors") on Authority construction projects. Prior to April 23, 2015, all arrangements with construction contractors regarding Authority construction projects were governed by a Multi-Project Labor Agreement (and addendum thereto) (the "MPLA") entered into on April 29, 1994, by the Authority and seven trades councils (which represented the underlying local unions under each council). The MPLA reflected the then-current policy of the Authority that conditions and provisions of area-wide collective bargaining agreements be recognized and applied to all Authority construction projects. The MPLA contained a provision that during the term of the MPLA, neither a council nor any affiliated unions, or any of their members, representatives or employees, would instigate, authorize, maintain or participate in any strike, work stoppage or work interruption regarding the construction projects of the Authority for any reason whatsoever. On April 23, 2015, the Board of Directors of the Authority voted to rescind the MPLA and the Authority was directed to take all appropriate measures so that the MPLA terminated effective as of May 1, 2015, with respect to Authority construction projects for which bids are opened on or after May 1, 2015. The Board action neither prohibits hiring union contractors going forward, nor prohibits the consideration of project labor agreements on a case by case basis. Management of the Authority is committed to the continued progression of Authority construction projects in a timely manner. See "CERTAIN RISK FACTORS—Forward Looking Statements; Traffic Engineers' Report and Consulting Engineers' Report" and "—The Move Illinois Program" herein.

Potential Additional Capital Projects

Statutory Approvals for New Toll Highways. The Act provides for certain approvals by the Governor and the Illinois General Assembly in connection with the Authority's issuance of bonds to finance costs related to new toll highways. Prior to commencing any engineering or traffic studies to determine the feasibility of constructing additional toll highways in the State, the Authority must submit the proposed route, together with an estimate of the cost of the proposed study or studies, to the Governor for his approval. If the Governor approves such studies, or fails to disapprove such studies and estimated cost within 30 days after receipt, the Authority is permitted, but is not required, to proceed with such studies. Prior to the issuance of bonds other than refunding bonds, the Authority must first hold a public hearing relating to the proposed toll highway and then deliver to the Governor preliminary plans showing the proposed location of the route of the particular toll highway for which the bonds are to be issued, together with a preliminary estimate of the costs of construction. If the Governor approves the preliminary plans and the estimate of construction costs, the Authority may, but is not required to,

proceed with the issuance of bonds. In addition, the Act provides that prior to the issuance of bonds for or the commencement of construction of any new toll highway, that particular toll highway shall be authorized by a joint resolution of the Illinois General Assembly.

<u>Potential System Expansion</u>. The Illinois General Assembly has passed joint resolutions authorizing, but not requiring, the Authority to construct three new toll highways described in the following table that would add approximately 69 miles to the Tollway System.

Year of Joint Resolution	Potential Toll Highway	Additional Miles
1993	Southward extension of the Veterans Memorial Tollway from U.S. Interstate Highway 80 to U.S. Interstate Highway 57 near Peotone.	20
1993	North Extension extending Illinois Route 53 from Lake-Cook Road to the Tri-State Tollway.	23
1993	Richmond Waukegan Toll Highway extending from Illinois Route 120 west to Richmond, Illinois at approximately Illinois Route 173.	26

Pursuant to a board resolution passed on December 20, 2007, the Authority identified several projects in Northeastern Illinois not currently part of the Tollway System, known as the Illiana Expressway, the Crosstown Expressway, the Prairie Parkway, completion of the Elgin-O'Hare Project, and improvement of the Eisenhower Expressway, as additional potential future projects to be studied by Authority management. Except with respect to the Elgin-O'Hare Project, which is part of the Move Illinois Program, the Authority has not completed feasibility studies, held the public hearings required by the Act, or requested the Governor's approval of preliminary plans or estimates of costs of construction for any of the potential toll highways or projects described above.

Before commencing construction on any new toll highway, the Authority must comply with all applicable legal requirements under the Act. In the future the Authority may embark on other system expansion and improvement projects, depending upon factors such as the availability of funding for highway projects in the region, changes in traffic congestion patterns, and agreements with other public entities in the region.

Condition and Maintenance

Providing Tollway patrons with a well-maintained highway is a task assigned to the Authority's maintenance crews. Personnel assigned to the eleven maintenance buildings, spaced at approximately 25-30 mile intervals along the road, are responsible for maintaining the Tollway System by keeping roads clean and safe in all weather conditions, particularly in winter when they clear the roadway of snow and ice.

In connection with properly maintaining the condition of the Tollway System, and in accordance with the Indenture's requirement that the Authority employ a consulting engineer of nationwide and favorable reputation (the "Consulting Engineers") while any Bonds issued under the Indenture remain outstanding, including the 2017A Bonds, the Authority has employed AECOM Technical Services, Inc., Chicago, Illinois ("AECOM"), as the Consulting Engineers since the Tollway's inception. Beginning in 2018, WSP USA Corp. will be performing the services of the Consulting Engineers. For fifty-seven years, the Consulting Engineers have performed an annual inspection of the Tollway's roadway and facilities and produced a report of this inspection. AECOM's most recent report, for the year 2016, is dated March 10, 2017 (the "AECOM Annual Report"), and includes assessments of: roadway pavement, which

includes a visual inspection, structural evaluation and pavement surface evaluations; roadway appurtenances (*i.e.*, drainage structures, embankments, ditches, guardrail and median barriers, mile markers, pavement markers and right-of-way fencing); structures (*i.e.*, bridges, large culverts, retaining walls, noise abatement walls, and sign structures); and buildings and facilities (*i.e.*, maintenance facility sites (garages, offices, salt domes, gas pumping facilities, storage buildings, and similar sites), toll plazas, telecommunication buildings, and oases). The AECOM Annual Report is available on the Authority's website, provided that such website is not incorporated by reference into this Official Statement.

According to the AECOM Annual Report, although the original system continues to be well-maintained, design life expectancies of some infrastructure elements are reaching the end of predictable usefulness due to the effects of age and increasing traffic. Prior to the current capital programs, the Authority's annual maintenance efforts focused on protecting the integrity of the roadway through projects such as emergency patching and intermittent pavement repairs. See APPENDIX B—"CONSULTING ENGINEERS' REPORT" for additional information on the condition of the existing Tollway System and the projects being undertaken as part of the current capital programs.

The Authority's Renewal and Replacement program is based upon the recommendations of the Consulting Engineers. See "THE TOLLWAY SYSTEM – Renewal and Replacement Program and Improvement Program" below.

Renewal and Replacement Program and Improvement Program

The Authority's Renewal and Replacement program consists of projects to maintain the integrity of the existing Tollway System. The Renewal and Replacement program includes the preservation, replacement, repairs, renewals and reconstruction or modification of the Tollway System, but does not include System Expansion Projects and other Improvements. The Authority and its Consulting Engineers perform periodic inspections of the Tollway System to determine work necessary to maintain the existing system.

For the period from 2000 through 2016, the Authority credited over \$2.99 billion to the Renewal and Replacement Account for rehabilitation, repair and replacement projects; such credited amounts are presented in Table Six. Deposits to the Renewal and Replacement Account are made from Net Revenues after deposits are made pursuant to the Indenture into the Maintenance and Operation, Debt Service, Debt Reserve, Junior Bond Debt Service, Junior Bond Debt Reserve and Termination Payment Accounts. See APPENDIX D – "SUMMARY OF CERTAIN PROVISIONS OF THE INDENTURE – Flow of Funds."

[REMAINDER OF PAGE INTENTIONALLY LEFT BLANK]

TABLE SIX
RENEWAL AND REPLACEMENT PROGRAM
FOR THE YEARS ENDED DECEMBER 31, 2000 THROUGH 2016
RENEWAL AND REPLACEMENT ACCOUNT

Year	Total Funds Credited(1)
2000	\$ 87,517,692
2001	91,073,256
2002	121,375,438
2003	157,366,445
2004	157,375,682
2005	204,609,580
2006	186,545,035
2007	198,331,687
2008	$1,907,175^{(2)}$
2009	161,463,238
2010	206,096,487
2011	174,192,997
2012	300,660,937
2013	200,364,611
2014	200,208,079
2015	240,311,545
2016	300,845,345
	\$2,990,245,229

Source: Authority's Comprehensive Annual Financial Report for the Year Ended December 31, 2016.

Pursuant to the Indenture, on or before October 31 of each Fiscal Year the Authority is required to prepare a tentative budget for the ensuing Fiscal Year and to include in such budget the recommendations of the Consulting Engineers as to the Renewal and Replacement Deposit for the ensuing Fiscal Year. In accordance with the Indenture, Renewal and Replacement Expenses anticipated to be funded with proceeds of Bonds are not included in this Renewal and Replacement Deposit recommendation. Based upon the recommendation of the Consulting Engineers included in the Authority's final budget for 2017, the Authority estimates that deposits totaling \$420,000,000 will be made in 2017, of which \$315,000,000 have been deposited as of the quarter ended September 30, 2017. Based upon the recommendation of the Consulting Engineers included in the Authority's tentative budget for 2018, the Authority estimates that deposits totaling \$420,000,000 will be made in 2018. A portion of Renewal and Replacement Deposits will be used to fund certain costs of the Authority's capital programs. For current estimates of future Renewal and Replacement Deposits, see the Consulting Engineers' Report in APPENDIX B (the "Consulting Engineers' Report").

The tentative budget prepared each year by the Authority may include the Authority's estimate of the amount, if any, that will be available in the ensuing Fiscal Year for credit to the Improvement Account established under the Indenture, which is used to fund the Authority's Improvement program. The Improvement program includes any System Expansion Project, or any acquisition, installation,

⁽¹⁾ Includes earnings credited to the Renewal and Replacement Account.

⁽²⁾ The Consulting Engineers deferred their recommended \$100 million deposit for 2008 to 2009, based on a projected Renewal and Replacement Account balance of \$74 million at the end of 2008 which the Consulting Engineers deemed an adequate reserve for unanticipated maintenance and rehabilitation needs of the Tollway System for 2009. The Authority's deposit of \$161,463,238 in 2009 included the amount deferred from 2008 to 2009.

construction, reconstruction, modification or enhancement of or to any real or personal property (other than Operating Expenses) for which a currently effective resolution of the Authority has been adopted authorizing the deposit of Revenues to the credit of the Improvement Account for such System Expansion Project or acquisition, installation, construction, reconstruction, modification or enhancement including, without limitation, the cost of related feasibility studies, plans, designs or other related expenditures. The Authority has authorized the deposit of Revenues from time to time to the credit of the Improvement Account held under the Indenture for the purpose of funding the cost of each capital improvement that constitutes an "Improvement" under the Indenture. See "THE CAPITAL PROGRAMS – The Move Illinois Program" and "— The Congestion-Relief Program" and APPENDIX D — "SUMMARY OF CERTAIN PROVISIONS OF THE INDENTURE – Flow of Funds – Improvement Account."

FINANCIAL INFORMATION

Financial Information Discussion

General

Management of the Authority is responsible for establishing and maintaining an internal financial control structure designed to ensure that (i) the assets of the Authority are protected from loss, theft, or misuse and (ii) adequate accounting data are compiled to allow for the preparation of financial statements in conformity with generally accepted accounting principles. The Authority's internal financial control structure is designed to provide reasonable, but not absolute, assurance that these objectives are met. The concept of reasonable assurance recognizes that: (1) the cost of a control should not exceed the benefits likely to be derived from it; and (2) the evaluation of costs and benefits requires estimates and judgments by management.

The Authority issues audited financial statements (see APPENDIX A) annually, which are prepared in accordance with generally accepted accounting principles for public agencies. The Authority's accounting system is organized and operated on an "enterprise fund basis." The accounting practices of the Authority are more fully described in Note 1 to the audited financial statements. The notes provided in the audited financial statements included in APPENDIX A are an integral and essential part of adequate disclosures and fair presentation of the audited financial report. The notes include a summary of significant accounting policies for the Authority and other necessary disclosures of pertinent matters relating to the financial position of the Authority. The notes provide additional informative disclosures not reflected on the face of the financial statements. The audited financial statements should be read only in connection with the accompanying notes.

GAAP Basis and Trust Indenture Basis

In order to demonstrate compliance with requirements stated in the Indenture, the Authority prepares separate schedules in conformity with the requirements set forth in the Indenture (the "Trust Indenture Financials"). The Trust Indenture Financials are not prepared in accordance with GAAP but rather reflect the requirements of the Indenture (the "Trust Indenture Basis"). The Trust Indenture Financials prepared on a Trust Indenture Basis are the source of the financial information included in Table Four, Table Five, Table Seven, the "Budgetary Controls" and "Financial Results – Annual Budget, Trust Indenture Basis" subsections of this section, and Section 7 of the Consulting Engineers' Report. A primary difference in the financial information presented on a GAAP basis versus the Trust Indenture Basis. Trust Indenture Financials for the years 2016 and 2015 are included in the Supplementary Information section (pages 65-77) of the audited annual financial statements (see APPENDIX A), which includes additional information on the differences between GAAP basis accounting and the Trust Indenture Basis in Footnote 1 of such Supplementary Information section.

Financial Results - Audited, GAAP Basis - 2016 Compared to 2015

The Tollway's total 2016 operating revenues exceeded those of the previous year, up \$74.7 million (6.1%) to \$1,303.3 million (compared to \$1,228.6 million in 2015). This increase came from toll revenue which totaled \$1,216.3 million in 2016 (up from \$1,146.6 million in 2015), due to an increase in both commercial and passenger vehicle traffic, an increase in the commercial vehicle toll rates, and the commencement of tolling on the first phase of the IL-390 Tollway. Revenue from toll evasion recovery was also slightly higher (0.3%) than 2015, at \$64.5 million in 2016 (versus \$64.3 million in 2015).

Miscellaneous income in 2016 was \$4.8 million higher than 2015, due mainly to a legal settlement and increased IPASS transponder replacement revenue due to forfeited deposits on transponders not returned. Concession revenue remained fairly consistent year over year.

Operating expenses, excluding depreciation, increased \$42.8 million (12.2%) in 2016. The increased operating costs were due to an increased pension expense per GASB Statement No. 68 of \$33.0 million and increased credit card fees, equipment rental and consulting expenses. Depreciation expense increased by 12.7% to \$370.3 million, from \$328.7 million, in 2015. The resulting net operating income for the year, \$539.4 million, decreased by \$9.8 million from the previous year.

Net non-operating expense increased in 2016 by 8.9% from \$202.2 million in 2015 to \$220.1 million for 2016, primarily the result of increased interest and amortization of financing costs due to additional bond issues. The Tollway received a subsidy from the federal treasury relating to a portion of the interest expense on bonds which were issued as Build America Bonds. The 2016 subsidy totaled \$15.1 million, substantially the same as 2015.

Financial Results – Audited, GAAP Basis – 2015 Compared to 2014

The Tollway's total 2015 operating revenues exceeded those of the previous year, up \$185.7 million (17.8%) at \$1,228.6 million (compared to \$1,042.8 million in 2014). This increase came from toll revenue which totaled \$1,146.6 million in 2015 (up from \$969.0 million in 2014), due to an increase in both commercial and passenger vehicle traffic and an increase in the commercial vehicle toll rates. Revenue from toll evasion recovery was also higher (19.6%) than 2014, at \$64.3 million in 2015 (versus \$53.8 million in 2014). Other revenue remained fairly consistent year over year.

Operating expenses, excluding depreciation, increased \$36.2 million (11.5%) in 2015. The increased operating cost was due to the implementation of GASB Statement No. 68, which modified the method in which pension expense is calculated. The recognition in the Tollway's financial statement of the net pension liability, deferred outflows and deferred inflows as required by GASB 68 resulted in an increase of \$32.7 million to the recorded pension expense for 2015. Other operating costs, excluding depreciation and amortization, increased by \$3.6 million. Depreciation expense increased by 6.4% to \$328.7 million, from \$308.8 million, in 2014. The resulting net operating income for the year, \$549.2 million, was up by \$129.7 million from the previous year.

Net non-operating expense increased this year (by 7.0%) from \$188.9 million in 2014 to \$202.2 million for 2015, primarily the result of increased interest and amortization of financing costs due to additional bond issues. Again this year the Tollway received Subsidy Payments from the federal treasury relating to bonds which were issued as Build America Bonds. The 2015 Subsidy Payments totaled \$15.1 million, a nominal increase from 2014.

Tentative Annual Budget for 2018 and Projected 2017 Results – Trust Indenture Basis

The Authority is required by the Indenture to prepare a tentative budget of Operating Expenses for the ensuing Fiscal Year on or before October 31 of each Fiscal Year and to adopt the annual budget for such Fiscal Year on or before January 31 of such Fiscal Year. The adopted annual budget does not

require the approval of the Illinois General Assembly. For Fiscal Year 2018, the tentative annual budget was presented to the Board of Directors of the Authority on October 26, 2017. The Authority's tentative budget for 2018 anticipates \$1.450 billion in revenues and presents an overall spending plan that includes \$353 million in operating expenses, \$413 million of transfers for debt service, and \$1.184 billion in capital spending, portions of which will be funded by bond proceeds and amounts on hand in the Renewal and Replacement Account and the Improvement Account. The final budget for 2018 is expected to be presented to the Board of Directors of the Authority on December 21, 2017.

In connection with preparing the tentative annual budget for 2018, the Authority also prepares projections of certain 2017 annual results. Total revenues for 2017 are projected to be \$1.39 billion. Spending in 2017 is projected to include operating expenses within \$336 million, transfers for debt service of \$390 million, and \$914 million of capital spending.

Toll Revenue Collection

The Authority experiences a difference between expected and actual toll revenue collected for a variety of reasons, such as non-payments (including toll evasion and non-payment as a result of improper transponder use), underpayments, insufficient funds in I-PASS accounts, and collection or VES equipment failures. The Authority has implemented systems and procedures to facilitate maximum realization of toll revenue. (See "THE TOLLWAY SYSTEM – Toll Collections.")

Expected revenue represents revenue that would be collected if every vehicle paid the exact published toll based on vehicle class, time of day and payment type. The toll revenue estimates in the Traffic Engineers' Report represent such expected revenue, and therefore do not account for overpayments, underpayments, exemptions or revenue lost due to toll avoidance, or for tolls and fines collected through the violation enforcement process. Amounts of revenue reported in the Authority's quarterly statements and annual financial reports reflect these adjustments.

Toll evasion recovery revenues in 2012, 2013, 2014, 2015 and 2016 were \$32.6 million, \$54.2 million, \$53.8 million, \$64.3 million and \$64.5 million, respectively. In 2012, toll evasion recovery revenues included a reduction of \$11.3 million attributable to a one-time accounting adjustment related to the conversion of violation revenue recognition to a cash basis.

Outstanding Indebtedness

Set forth below is a summary of the outstanding indebtedness of the Authority, after the issuance of the 2017A Bonds. All of the following are Senior Bonds under the Indenture.

[REMAINDER OF PAGE INTENTIONALLY LEFT BLANK]

		Principal	Type of
Series	Final Maturity	Outstanding	Issue
2007 Series A-1	7/1/2030	\$ 350,000,000	Variable
2007 Series A-2	7/1/2030	350,000,000	Variable
2008 Series A-1	1/1/2031	383,100,000	Variable
2008 Series A-2	1/1/2031	95,800,000	Variable
2009 Series A	1/1/2034	500,000,000	Fixed
2009 Series B	12/1/2034	280,000,000	Fixed
2010 Series A-1	1/1/2031	279,300,000	Fixed
2013 Series A	1/1/2038	500,000,000	Fixed
2013 Series B-1	12/1/2018	93,305,000	Fixed
2014 Series A	12/1/2022	378,720,000	Fixed
2014 Series B	1/1/2039	500,000,000	Fixed
2014 Series C	1/1/2039	400,000,000	Fixed
2014 Series D	1/1/2025	264,555,000	Fixed
2015 Series A	1/1/2040	400,000,000	Fixed
2015 Series B	1/1/2040	400,000,000	Fixed
2016 Series A	12/1/2032	333,060,000	Fixed
2016 Series B	1/1/2041	300,000,000	Fixed
2017 Series A	1/1/2042	300,000,000	Fixed
Total Outst	tanding Debt	\$6,107,840,000	

The 2007A Bonds, 2009A Bonds and 2009B Bonds were issued to finance portions of the Congestion-Relief Program. The 2013A Bonds, 2014B Bonds, 2014C Bonds, 2015A Bonds, 2015B Bonds and 2016B Bonds were issued, and the 2017A Bonds will be issued, to finance portions of the Move Illinois Program. The 2008A Bonds and 2014D Bonds were issued to advance refund portions of the Authority's Toll Highway Senior Priority Revenue Bonds, 2006 Series A-1 (the "2006A-1 Bonds") and 2006 Series A-2 (together with the 2006A-1 Bonds, the "2006 Bonds"). The 2010A Bonds were issued to current refund a portion of the 2008A-2 Bonds. The 2013B-1 Bonds and 2014A Bonds were issued to advance refund portions of the Authority's Toll Highway Senior Priority Revenue Bonds, 2005 Series A. The 2016A Bonds were issued to advance refund the Toll Highway Senior Priority Revenue Bonds, 2008 Series B (the "2008B Bonds").

The proceeds of the 2017A Bonds will be used to finance a portion of the costs of the capital projects included in the Move Illinois program. See "PLAN OF FINANCE."

There are floating-to-fixed interest rate Swap Agreements in place relating to each series of the Authority's variable rate bonds. See "FINANCIAL INFORMATION—Swap Agreements" for additional information.

Annual Debt Service Requirements

Set forth below is a schedule of the annual debt service requirements associated with the 2017A Bonds and the other Senior Bonds Outstanding and the combined debt service requirements thereon for the years ending January 1, 2019 through January 1, 2042. The Authority does not have any bonds outstanding other than Senior Bonds.

Year Ending January 1	Debt Service on Outstanding Senior Bonds ⁽¹⁾⁽²⁾⁽³⁾⁽⁴⁾	2017A Principal	Bonds Interest	Total Debt Service on all Senior Bonds ⁽¹⁾⁽²⁾⁽³⁾⁽⁴⁾
2019	\$ 407,521,477		\$ 16,041,667	\$ 423,563,144
2020	407,526,043		15,000,000	422,526,043
2021	408,176,115		15,000,000	423,176,115
2022	407,932,178		15,000,000	422,932,178
2023	407,677,159		15,000,000	422,677,159
2024	407,523,709		15,000,000	422,523,709
2025	407,954,770		15,000,000	422,954,770
2026	421,188,579		15,000,000	436,188,579
2027	465,694,162		15,000,000	480,694,162
2028	465,692,982	\$ 5,500,000	15,000,000	486,192,982
2029	465,711,016	5,800,000	14,725,000	486,236,016
2030	465,731,881	6,000,000	14,435,000	486,166,881
2031	465,711,548	6,400,000	14,135,000	486,246,548
2032	465,722,050	6,700,000	13,815,000	486,237,050
2033	465,726,797	7,000,000	13,480,000	486,206,797
2034	465,788,004	7,300,000	13,130,000	486,218,004
2035	465,812,800	7,600,000	12,765,000	486,177,800
2036	457,020,000	8,300,000	12,385,000	477,705,000
2037	456,988,750	8,700,000	11,970,000	477,658,750
2038	456,640,000	9,500,000	11,535,000	477,675,000
2039	426,045,000	16,200,000	11,060,000	453,305,000
2040	361,695,000	60,000,000	10,250,000	431,945,000
2041	147,105,000	95,000,000	7,250,000	249,355,000
2042	· · · -	50,000,000	2,500,000	52,500,000
Total	\$9,772,585,021	\$300,000,000	\$314,476,667	\$ 10,387,061,687

(1) Debt service for the Authority's variable rate bonds (2007A-1, 2007A-2, 2008A-1 and 2008A-2 Bonds) assumes the associated annual synthetic fixed interest rates, based on Swap Agreements entered into in connection with those variable rate bonds plus, for Series 2008A-1b only, forty-five (45) basis points. See "FINANCIAL INFORMATION – Swap Agreements."

Debt service does not net out any Subsidy Payments received or anticipated to be received by the Authority in connection with the issuance of the 2009A Bonds and 2009B Bonds as Build America Bonds.

Swap Agreements

General

Significant terms of the Authority's existing swap agreements in effect on the date of issuance of the 2017A Bonds (each a "Swap Agreement" and collectively, the "Swap Agreements") are set forth in

The variable rate 2007A Bonds have liquidity and credit support provided through agreements with various providers. The variable rate 2008A-1a Bonds and 2008A-2 Bonds have liquidity support provided through standby bond purchase agreements and have bond insurance. The 2008A-1b Bonds were directly purchased on February 3, 2017 for a three-year period ending February 3, 2020 at a variable interest rate equal to the Securities Industry and Financial Markets Association (SIFMA) 7-day Municipal Swap Index plus forty five (45) basis points, subject to the terms of a related bondholder agreement. Debt service for the variable rate bonds does not include any liquidity fees, letter of credit fees or remarketing fees. As of the date of this Official Statement, no variable rate bonds were held by their respective liquidity or credit providers. See "FINANCIAL INFORMATION – Liquidity and Credit Facilities."

⁽⁴⁾ Does not take into account any projected future bond issuance. Rows and columns may not add due to rounding.

the following table. Estimated valuations of the Swap Agreements are shown as of September 30, 2017 and do not include accrued interest. Such valuations are only estimates and may change due to various factors, including changes in interest rates and differences in valuation methods.

Series	Current Notional Amount (000s)	Effective Date	Fixed Rate ⁽¹⁾	Variable Rate ⁽²⁾	Termination Date	Counterparty	Estimated Valuation (000s) (as of 09/30/2017)
2007A-1	175,000	11/01/07	3.9720%	SIFMA ⁽³⁾	07/01/30	Citibank N.A., New York	\$ (34,488)
2007A-1	175,000	11/01/07	3.9720	SIFMA ⁽³⁾	07/01/30	Goldman Sachs Bank USA ⁽⁴⁾	(34,456)
2007A-2	262,500	11/01/07	3.9925	SIFMA ⁽³⁾	07/01/30	Bank of America, N.A.	(51,520)
2007A-2	87,500	11/01/07	3.9925	SIFMA ⁽³⁾	07/01/30	Wells Fargo Bank, N.A.	(17,661)
2008A-1	191,550	02/07/08	3.7740	SIFMA ⁽³⁾	01/01/31	The Bank of New York	(33,470)
2008A-1	191,550	02/07/08	3.7740	SIFMA ⁽³⁾	01/01/31	Deutsche Bank AG	(33,521)
2008A-2	<u>95,775</u>	02/07/08	3.7640	SIFMA ⁽³⁾	01/01/31	Bank of America, N.A. ⁽⁵⁾	(16,649)
	\$1,178,875						\$(221,766)

⁽¹⁾ Fixed rate paid by the Authority. Fixed rate payments under the Swap Agreements related to the 2007A Bonds are made on a semi-annual basis according to each Swap Agreement. Fixed rate payments under the Swap Agreements related to the 2008A Bonds are made on a monthly basis according to each Swap Agreement.

Each of the above Swap Agreements is a Qualified Hedge Agreement under the Indenture. As a result, pursuant to the terms of the Indenture and for purposes of calculating the Net Revenue Requirement to be used in demonstrating compliance with certain financial tests and requirements under the Indenture, including tests for the issuance of Additional Senior Bonds, the Authority is entitled to treat the Senior Bonds related to a given Swap Agreement as bearing interest at (a) the fixed rate of interest payable by the Authority to the counterparty under such Swap Agreement plus (b) the variable rate of interest payable on such Bonds less the variable rate of interest payable by such counterparty to the Authority. Each of the Swap Agreements will amortize in such amounts and at such times that the notional amount of the Swap Agreement will at all times approximately match, but not exceed, the outstanding principal amount of the related Bonds.

The fixed interest payments made by the Authority under each of the Swap Agreements will be paid from amounts on deposit in the Interest Sub-Account of the Debt Service Account on a parity with the lien of the Net Revenues created with respect to the Senior Bonds.

Arrangements made in respect of the Swap Agreements do not alter the Authority's obligation to pay the principal of, premium, if any, and interest on the Authority's Outstanding Bonds. Payments pursuant to the Swap Agreements do not constitute Revenues and therefore the Swap Agreements do not provide a source of security for the Authority's Outstanding Bonds.

⁽²⁾ Variable rate received by the Authority. Variable rate payments under all of the Swap Agreements are made on a monthly basis according to each Swap Agreement.

⁽³⁾ Securities Industry and Financial Markets Association (SIFMA) 7-day Municipal Swap Index.

⁽⁴⁾ Guaranteed by The Goldman Sachs Group, Inc.

⁽⁵⁾ Novation effective October 7, 2011 from Merrill Lynch Capital Services, Inc. to Bank of America, N.A. Guaranteed by Bank of America Corp.

There are certain risks related to each Swap Agreement. For a discussion of certain of these risks, see APPENDIX A – "FINANCIAL STATEMENTS – Note 9 – Derivative Instruments."

Sources of Funds for Swap Termination Payments

Under the Indenture, any termination payments with respect to Swap Agreements executed and delivered from and after the date of execution and delivery of the Seventh Supplemental Indenture, which include the Swap Agreements relating to the 2007 Bonds and the Swap Agreements relating to the 2008A Bonds, will be paid from amounts on deposit in the Termination Payment Account or other lawfully available funds of the Authority. Such payments are made after payment of debt service on Senior Bonds, after deposits to the Debt Reserve Account and after payment of any amounts required by Supplemental Indentures authorizing Junior Bonds. See "SECURITY AND SOURCES OF PAYMENT FOR THE 2017A BONDS – Flow of Funds."

Liquidity and Credit Facilities

The Authority's 2007A Bonds and 2008A Bonds are variable rate bonds. The 2008A Bonds have bond insurance. The 2008A-1a Bonds and 2008A-2 Bonds have liquidity support provided through standby bond purchase agreements with the respective liquidity providers set forth below. The 2008A-1b Bonds have liquidity support through a bondholder agreement with the direct purchaser set forth below. The 2007A Bonds have liquidity and credit support provided through agreements with the respective providers set forth below:

Liquidity and/or Cradit Provider or Direct

Series	Insurer	Purchaser, and Expiration Date of Liquidity and/or Credit Facility or Purchase Term
2007A-1a	None	Landesbank Hessen-Thüringen Girozentrale (1/30/2022)
2007A-1b	None	Bank of America, N.A. (3/7/2019)
2007A-2a	None	The Bank of Tokyo-Mitsubishi UFJ, Ltd. (3/16/2020)
2007A-2b	None	PNC Bank N.A. (3/5/2020)
2007A-2c	None	Landesbank Hessen-Thüringen Girozentrale (1/30/2022)
2007A-2d	None	Bank of America, N.A. (3/7/2019)
2008A-1a	Assured Guaranty Municipal Corp.	JPMorgan Chase Bank, N.A. (2/2/2018)
2008A-1b	Assured Guaranty Municipal Corp.	RBC Municipal Products, LLC (2/3/2020)
2008A-2	Assured Guaranty Municipal Corp.	JPMorgan Chase Bank, N.A. (2/2/2018)

Except for the directly purchased 2008A-1b Bonds, as of the date of this Official Statement, no variable rate bonds are held by their respective liquidity or credit providers.

Pro Forma Debt Service Coverage

Table Seven below sets forth pro forma debt service coverage for the years 2017 through 2031, based upon the assumptions set forth in this Official Statement. Projected Toll Revenues in Table Seven are based on the report of CDM Smith Inc., Lisle, Illinois (the "Traffic Engineers") attached hereto as APPENDIX C (the "Traffic Engineers' Report"). Projected Operating Expenses in Table Seven are

based upon the Consulting Engineers' Report attached hereto as **APPENDIX B**. Selected portions of each report are summarized in the paragraphs that follow in this section and reference is made to **APPENDICES B** and **C** for the reports of the Consulting Engineers and Traffic Engineers, respectively.

As previously noted, the toll revenue estimates in the Traffic Engineers' Report represent expected revenue. Expected revenue represents the revenue that would be collected if every vehicle paid the exact published toll based on vehicle class, time of day and payment type. The expected revenue does not account for overpayments, underpayments, exemptions or toll avoidance nor does it account for tolls and fines collected through the violation enforcement system. In addition, estimates of toll revenues by the Traffic Engineers are based on various assumptions, including the assumption that the annual adjustments to the commercial vehicle toll rate based on the Consumer Price Index for All Urban Consumers, to be implemented January 1, 2018 and every January 1st thereafter, will go into effect as scheduled. The Traffic Engineers have assumed that such annual increases will be the scheduled 1.839% increase in 2018 and an estimated 2% increase in each calendar year thereafter. The Traffic Engineers' Report assumes that for passenger vehicles, the present toll schedule will remain in effect through 2040. Critical revenue assumptions are stated in the Traffic Engineers' Report. See APPENDIX C.

Future Senior Bonds for the payment of Project Costs may be issued on a parity with Outstanding Senior Bonds provided that the Authority certifies, based upon certificates of Traffic Engineers and Consulting Engineers and in addition to certain other required certifications, that (1) Net Revenues as reflected in the books of the Authority for a period of 12 consecutive months out of the 18 months next preceding each issuance (as adjusted to reflect certain adjustments of toll rates, if applicable) exceeded the Net Revenue Requirement for such 12-month period, and (2) estimated Net Revenues for the current and each future Fiscal Year through at least the fifth full Fiscal Year after the date of issuance of such Additional Bonds, shall be at least equal to the estimated Net Revenue Requirement for such Fiscal Year. Other tests apply for Senior Bonds issued for the purpose of completing a Project or Senior Bonds issued for refunding purposes. The Net Revenue Requirement means, with respect to any period of time, an amount necessary to cure deficiencies, if any, in the Debt Service Account, the Debt Reserve Account, any Junior Bond Debt Service Account and any Junior Bond Debt Reserve Account plus the greater of (i) the sum of Aggregate Debt Service (defined as the sum of the amounts of Debt Service with respect to all series of Senior Bonds), the Junior Bond Revenue Requirement and the Renewal and Replacement Deposit for such period or (ii) 1.3 times the Aggregate Debt Service for such period. As of the date of this Official Statement, the Authority has no Junior Bonds or subordinated indebtedness outstanding. See APPENDIX D - "SUMMARY OF CERTAIN PROVISIONS OF THE INDENTURE - Additional Indebtedness."

Under the Indenture, the Authority is required to adopt an annual budget of its operating expenses for each Fiscal Year, which budget shall include the recommendations of the Consulting Engineers as to the Renewal and Replacement Deposit for such Fiscal Year and the Authority's estimate of the amounts available for credit to the Improvement Account and the System Reserve Account. Estimates of Renewal and Replacement Deposits are based upon the Consulting Engineers' assessment of the Tollway System and its independent review of information provided by the Authority, including projected balances, budgeted expenditures and projected future expenditures. The Consulting Engineers' Report also contains projected Renewal and Replacement Deposits for years 2017 through 2031.

The following table sets forth pro forma debt service coverage for the years 2017 through 2031, based upon the assumptions set forth in the footnotes. As noted in the footnotes, debt service in this table includes the issuance of the 2017A Bonds, but does not take into account any bond issuance projected after the issuance of the 2017A Bonds. This table should be considered in conjunction with the entire Consulting Engineers' Report and the entire Traffic Engineers' Report to understand the assumptions on which Projected Revenues and Projected Operating Expenses are based. There will usually be differences between projected and actual results, because events and circumstances frequently

do not occur as expected, and those differences may be material. The financial information in the following Table Seven is projected on a Trust Indenture Basis.

[REMAINDER OF PAGE INTENTIONALLY LEFT BLANK]

TABLE SEVEN

PRO FORMA DEBT SERVICE COVERAGE (Dollars in thousands)

Forecasted

<u>2017</u>	<u>2018</u>	<u>2019</u>	<u>2020</u>	<u>2021</u>
\$1,401,700	\$1,454,898	\$1,471,828	\$1,530,891	\$1,573,618
(92,700)	(94,898)	(92,725)	(96,446)	(99,138)
61,000	70,000	83,453	86,802	89,224
10,000	8,000	9,000	9,000	9,000
10,000	12,000	15,000	15,000	16,000
\$1,390,000	\$1,450,000	\$1,486,555	\$1,545,246	\$1,588,704
\$ 336,261	\$ 352,750	\$ 366,200	<u>\$ 381,900</u>	\$ 395,900
\$ 1,053,739	\$1,097,250	\$1,120,355	\$1,163,346	\$1,192,804
\$ 308,660	\$ 123.563	\$ 422.526	\$ 123 176	\$ 422,932
,		· ·,·-·	+ -,	$\frac{3}{422,932}$
\$ 655,079	\$ 673,687	\$ 697,829	\$ 740,170	\$ 769,872
	\$1,401,700 (92,700) 61,000 10,000 \$1,390,000 \$1,390,000 \$ 1,053,739 \$ 398,660 2.6 x	\$1,401,700 \$1,454,898 (92,700) (94,898) 61,000 70,000 10,000 8,000 10,000 12,000 \$1,390,000 \$1,450,000 \$\frac{\$336,261}{\$1,053,739}\$	\$1,401,700 \$1,454,898 \$1,471,828 (92,700) (94,898) (92,725) 61,000 70,000 83,453 10,000 9,000 10,000 \$1,450,000 \$1,450,000 \$1,486,555 \$\frac{\$\$\$\$ 336,261}{\$	\$1,401,700 \$1,454,898 \$1,471,828 \$1,530,891 (92,700) (94,898) (92,725) (96,446) 61,000 70,000 83,453 86,802 10,000 9,000 9,000 10,000 12,000 15,000 15,000 \$1,390,000 \$1,450,000 \$1,486,555 \$1,545,246 \$336,261 \$352,750 \$366,200 \$1,1053,739 \$1,097,250 \$1,120,355 \$1,163,346 \$398,660 \$423,563 \$422,526 \$423,176 2.6 x 2.6 x 2.7 x

Forecasted Toll Revenues are based upon the Traffic Engineers' Report. See APPENDIX C.

⁽²⁾ Forecasted Evaded Tolls (aka Toll Revenue Leakage) is estimated for 2017, as tentatively budgeted for 2018, and thereafter is estimated at 6.3% of Toll Revenues. See "THE TOLLWAY SYSTEM – Toll Collections" for a discussion of Evaded Tolls.

⁽³⁾ Forecasted Evasion Recovery is estimated for 2017, as tentatively budgeted for 2018, and thereafter is estimated at 90% of Evaded Tolls.

⁽⁴⁾ Forecasted Operating Expenses are based upon the Consulting Engineers' Report. See APPENDIX B.

⁽⁵⁾ See "FINANCIAL INFORMATION – Annual Debt Service Requirements" for certain assumptions relating to debt service on the outstanding Senior Bonds. This table assumes the issuance of the 2017A Bonds, but does not take into account any bond issuance projected after the 2017A Bonds. The Authority's current estimate of projected debt service coverage assuming the issuance of all additional bonds for the Move Illinois Program, such assumed issuance as described in "PLAN OF FINANCE" herein, is approximately 2x for each of the years of 2017 through 2031. This table does not take into account, either as revenue or as a credit against debt service, any Subsidy Payments expected in connection with the 2009A Bonds and 2009B Bonds issued as Build America Bonds. Payments due January 1 of each year are deemed payable in the preceding year. See the definition of "Debt Service" in APPENDIX D.

in each year, the projected net cash flow exceeds the projected Renewal and Replacement Deposit for such year set forth in the Consulting Engineers' Report. Totals may not add due to rounding.

TABLE SEVEN (CONTINUED)

PRO FORMA DEBT SERVICE COVERAGE (Dollars in Thousands)

Projected Operating Revenues	2022	2023	2024	<u> 2025</u>	<u>2026</u>
Toll Revenues ⁽¹⁾	\$1,619,010	\$1,661,529	\$1,696,160	\$1,733,959	\$1,856,960
Evaded Tolls ⁽²⁾	(101,998)	(104,676)	(106,858)	(109,239)	(116,988)
Evasion Recovery ⁽³⁾	91,798	94,209	96,172	98,315	105,290
Concession and Miscellaneous Revenues	10,000	10,000	10,000	10,000	10,000
Investment Income	16,000	17,000	17,000	18,000	18,000
TOTAL REVENUES	\$1,634,810	\$1,678,061	\$1,712,474	\$1,751,035	\$1,873,261
Projected Operating Expenses ⁽⁴⁾ Projected Net Operating Revenues	\$ 410,800 \$1,224,010	\$ 427,700 \$1,250,361	\$ 443,900 \$1,268,574	\$ 462,500 \$1,288,535	\$ 484,600 \$1,388,661
Debt Service (includes 2017A Bonds) ⁽⁵⁾ Pro Forma Debt Service Coverage Projected Net Cash Flow ⁽⁶⁾	\$ 422,677 2.9 x \$ 801,333	\$ 422,524 3.0 x \$ 827,838	\$ 422,955 3.0 x \$ 845,619	\$ 436,189 3.0 x \$ 852,346	\$ 480,694 2.9 x \$ 907,967

⁽¹⁾ Forecasted Toll Revenues are based upon the Traffic Engineers' Report. See APPENDIX C.

⁽²⁾ Forecasted Evaded Tolls (aka Toll Revenue Leakage) is estimated for 2017, as tentatively budgeted for 2018, and thereafter is estimated at 6.3% of Toll Revenues. See "THE TOLLWAY SYSTEM – Toll Collections" for a discussion of Evaded Tolls.

Forecasted Evasion Recovery is estimated for 2017, as tentatively budgeted for 2018, and thereafter is estimated at 90% of Evaded Tolls.

⁽⁴⁾ Forecasted Operating Expenses are based upon the Consulting Engineers' Report. See APPENDIX B.

⁽⁵⁾ See "FINANCIAL INFORMATION – Annual Debt Service Requirements" for certain assumptions relating to debt service on the outstanding Senior Bonds. This table assumes the issuance of the 2017A Bonds, but does not take into account any bond issuance projected after the 2017A Bonds. The Authority's current estimate of projected debt service coverage assuming the issuance of all additional bonds for the Move Illinois Program, such assumed issuance as described in "PLAN OF FINANCE" herein, is approximately 2x for each of the years of 2017 through 2031. This table does not take into account, either as revenue or as a credit against debt service, any Subsidy Payments expected in connection with the 2009A Bonds and 2009B Bonds issued as Build America Bonds. Payments due January 1 of each year are deemed payable in the preceding year. See the definition of "Debt Service" in APPENDIX D.

⁽⁶⁾ In each year, the projected net cash flow exceeds the projected Renewal and Replacement Deposit for such year set forth in the Consulting Engineers' Report. Totals may not add due to rounding.

TABLE SEVEN (CONTINUED)

PRO FORMA DEBT SERVICE COVERAGE (Dollars in Thousands)

Projected Operating Revenues	2027	2028	2029	2030	2031
Toll Revenues ⁽¹⁾	\$1,907,548	\$1,954,791	\$1,992,913	\$2,024,451	\$2,058,046
Evaded Tolls ⁽²⁾	(120,176)	(123,152)	(125,554)	(127,540)	(129,651)
Evasion Recovery ⁽³⁾	108,158	110,837	112,998	114,786	116,691
Concession and Miscellaneous Revenues	11,000	11,000	11,000	11,000	11,000
Investment Income	18,000	<u>18,000</u>	<u>18,000</u>	<u>18,000</u>	<u>18,000</u>
TOTAL REVENUES	\$1,924,530	\$1,971,476	\$2,009,358	\$2,040,697	\$2,074,086
Projected Operating Expenses ⁽⁴⁾	\$ 502,200	<u>\$ 520,200</u>	\$ 538,600	\$ 557,600	\$ 577,600
Projected Operating Expenses ⁽⁴⁾ Projected Net Operating Revenues	\$ 502,200 \$1,422,330	\$ 520,200 \$1,451,276	\$ 538,600 \$1,470,758	\$ 557,600 \$1,483,097	\$ 577,600 \$1,496,480
Projected Net Operating Revenues	\$1,422,330	\$1,451,276	\$1,470,758	\$1,483,097	\$1,496,480
Projected Net Operating Revenues Debt Service (includes 2017A Bonds) (5)	\$1,422,330 \$ 486,193	\$1,451,276 \$ 486,236	\$1,470,758 \$ 486,167	\$1,483,097 \$ 486,247	\$1,496,480 \$ 486,237
Projected Net Operating Revenues	\$1,422,330	\$1,451,276	\$1,470,758	\$1,483,097	\$1,496,480

⁽¹⁾ Forecasted Toll Revenues are based upon the Traffic Engineers' Report. See APPENDIX C.

⁽²⁾ Forecasted Evaded Tolls (aka Toll Revenue Leakage) is estimated for 2017, as tentatively budgeted for 2018, and thereafter is estimated at 6.3% of Toll Revenues. See "THE TOLLWAY SYSTEM – Toll Collections" for a discussion of Evaded Tolls.

⁽³⁾ Forecasted Evasion Recovery is estimated for 2017, as tentatively budgeted for 2018, and thereafter is estimated at 90% of Evaded Tolls.

⁽⁴⁾ Forecasted Operating Expenses are based upon the Consulting Engineers' Report. See APPENDIX B.

⁽⁵⁾ See "FINANCIAL INFORMATION – Annual Debt Service Requirements" for certain assumptions relating to debt service on the outstanding Senior Bonds. This table assumes the issuance of the 2017A Bonds, but does not take into account any bond issuance projected after the 2017A Bonds. The Authority's current estimate of projected debt service coverage assuming the issuance of all additional bonds for the Move Illinois Program, such assumed issuance as described in "PLAN OF FINANCE" herein, is approximately 2x for each of the years of 2017 through 2031. This table does not take into account, either as revenue or as a credit against debt service, any Subsidy Payments expected in connection with the 2009A Bonds and 2009B Bonds issued as Build America Bonds. Payments due January 1 of each year are deemed payable in the preceding year. See the definition of "Debt Service" in APPENDIX D.

in each year, the projected net cash flow exceeds the projected Renewal and Replacement Deposit for such year set forth in the Consulting Engineers' Report. Totals may not add due to rounding.

CERTAIN RISK FACTORS

The following is a discussion of certain risk factors attendant to an investment in the 2017A Bonds. The discussion is a non-exclusive summary of such risks and is not intended to be exhaustive. In order for potential investors to identify risk factors and make an informed investment decision, potential investors should be thoroughly familiar with the entire Official Statement. The order in which risks are presented is not intended to reflect either the likelihood that a particular event will occur or the relative significance of such an event. Moreover, there may be other risks or considerations associated with an investment in the 2017A Bonds in addition to those set forth in this Official Statement.

General Factors Affecting Authority Revenues

The information provided with respect to toll revenues collected by the Authority is based on historical data. The amount of future toll revenues to be collected by the Authority depends upon a number of factors including rates established by the Authority and levels and composition of traffic on the Tollway System. The Authority is authorized under the Act to make and establish or repeal toll rates as it deems necessary, expedient and sufficient to maintain and operate the Tollway System, including the payment of administrative expenses and discharge of all Authority obligations as they become due and payable. The Authority is obligated under the Indenture to set tolls at levels that are expected to, with other revenues of the Authority, generate Net Revenues sufficient to meet its obligations under the Indenture. It is currently anticipated that the existing and future toll rate structures specified in TABLE ONE –TOLL RATES BY VEHICLE CLASS will be sufficient to meet the toll covenant of the Authority contained in the Indenture. See "SECURITY AND SOURCES OF PAYMENTS FOR THE 2017A BONDS – Toll Covenant." However, the amount and composition of traffic on the Tollway System cannot be predicted with certainty and may underperform Authority expectations due to general economic conditions, diversion of some traffic to alternative non-toll routes to avoid toll rate increases, increased fuel costs, increased mileage standards or other factors.

Forward Looking Statements; Traffic Engineers' Report and Consulting Engineers' Report

This Official Statement, including particularly the Traffic Engineers' Report attached as APPENDIX C, the Consulting Engineers' Report attached as APPENDIX B and the statements of the Authority contained in this Official Statement based on those reports, contains statements relating to future results that are "forward-looking statements" as defined in the Private Securities Litigation Reform Act of 1995. When used in this Official Statement, the words "estimate," "anticipate," "forecast," "project," "intend," "propose," "plan," "expect," "assume" and similar expressions identify forward-looking statements. Such statements are subject to risks and uncertainties that could cause actual results to differ materially from those contemplated in such forward looking statements.

The Traffic Engineers' Report, and the traffic forecasts contained in it, incorporate numerous assumptions and projections as to estimated revenues. No assurances can be given that the assumptions contained in such report will occur. Some assumptions used to develop the forecasts may not be realized and unanticipated events and circumstances may occur. Therefore, the actual results achieved during the forecast period may vary, and the variations may be material. See "TRAFFIC AND CONSULTING ENGINEER" and APPENDIX C – "TRAFFIC ENGINEERS' REPORT."

The Consulting Engineers' Report, and the forecasts contained in it, incorporates numerous assumptions and projections as to capital program costs, operating expenses and needs for deposits to the Renewal and Replacement Account. No assurances can be given that the assumptions contained in such report will occur. Some assumptions used to develop the forecasts may not be realized and unanticipated events and circumstances may occur. The replacement of AECOM as Consulting Engineers by WSP USA Corp., expected to become effective January 1, 2018, may result in the utilization of different assumptions, projections and methodologies to provide the services of the Consulting Engineers required

by the Indenture, including assessment of the physical condition of the Tollway System. Therefore, the actual results achieved during the forecast period may vary, and the variations may be material. See APPENDIX B – "CONSULTING ENGINEERS' REPORT."

The Move Illinois Program

In connection with the Move Illinois Program, as is the case with all of the Authority's capital programs, there is a possibility of time delays and cost increases resulting from various factors. Changes in the timeliness or cost of acquiring rights-of-way ("ROW") pursuant to eminent domain or otherwise may result in a material increase in cost and/or delay in schedule. Such risk is significant for certain ROW needed from Canadian Pacific Railway and/or Union Pacific Railroad for the remaining portion of the Elgin O'Hare Western Access Project that constructs a bypass between I-90 and I-294 along the western side of O'Hare International Airport. The Authority may be unable to acquire ROW over certain land owned by Canadian Pacific Railway that is required for this project as currently designed. Certain design alternatives may reduce, but will not eliminate, the amount of ROW needed for this project from Canadian Pacific Railway.

Other factors that could contribute to time delays and cost increases include, but are not limited to (i) design and construction issues and resulting change orders and project additions or changes to project scope, (ii) environmental litigation or environmental administrative matters, (iii) unidentified factors related to the physical condition of the Tollway System, (iv) utility relocation problems, (v) hazardous materials, (vi) force majeure events, (vii) litigation, (viii) inflation, (ix) insurance coverage matters, (x) labor actions or (xi) insolvency or bankruptcy of the contractors or other inability of the contractors to perform during construction of the Move Illinois Program. As a result, there can be no assurances that the costs of completion of the Move Illinois Program will not exceed current estimates, or that the completion of the projects will not be delayed beyond the scheduled completion date. Variations in cost estimates and delays in construction could be material.

Delays in construction completion or the inability to acquire right of way could impact the collection of toll revenues on the affected portion of the Tollway System. The Traffic Engineers' Report forecasts revenues based on the timely completion of projects. Actual revenues may differ from such forecasts and the difference may be material. See APPENDIX C – "TRAFFIC ENGINEERS' REPORT."

Adverse Changes to Third-Party Financial Institutions

Adverse changes in the financial condition of certain third-party financial institutions may adversely affect the Authority's financial position. See "FINANCIAL INFORMATION – Swap Agreements" and "– Liquidity and Credit Facilities." Certain of the Authority's obligations associated with its contractual arrangements may create exposure for the Authority to such institutions, including but not limited to:

- Counterparty risk related to Swap Agreements used by the Authority to hedge its cost of funds, including any termination events;
- Risk of rating changes of the Authority's liquidity or credit support providers which may adversely affect the interest costs on the Authority's variable rate debt or which may render such variable rate debt unmarketable; and
- Risk of non-renewal of one or more of the Authority's liquidity or credit support
 agreements and inability to replace such agreements, which could result in a mandatory
 tender of the associated variable rate bonds which may adversely affect the debt service
 of such bonds and/or cause the Authority to refinance or pre-pay some or all of such
 bonds.

Technological and Other Risk Factors

The Authority is dependent on technology to conduct general business operations, including toll collection and customer account services which are dependent on the ability to process, record and monitor a large number of electronic transactions generated by equipment located throughout the Tollway System which record transponder and license plate information on vehicles. See "THE TOLLWAY SYSTEM – Toll Collections." If the Authority's financial, accounting, or other data processing systems fail or have other significant shortcomings, the Authority could be materially adversely affected. The Authority is similarly dependent on its employees and contractors. It could be materially adversely affected if one or more of its employees/contractors cause a significant operational breakdown or failure, either as a result of human error or purposeful sabotage or fraudulent manipulation of one or more systems. In addition, as the Authority changes processes or introduces new services, the Authority may not fully appreciate or identify new operational risks that may arise from such changes. Any of these occurrences could diminish the Authority's ability to operate or result in potential liability.

The Authority may be subject to disruptions of its operating systems arising from events that are wholly or partially beyond the Authority's control, which may include, for example, security breaches; electrical or telecommunications outages; failures of computer servers or other damage to the Authority's property or assets; natural disasters; or events arising from local or larger scale political events, including terrorist acts. While the Authority believes that its current resiliency plans are both sufficient and adequate, there can be no assurance that such plans will fully mitigate all potential business continuity risks. Any failures or disruptions of the Authority's systems or operations could cause reputational damage and/or give rise to losses or liability that may require the Authority to expend significant resources to correct the failure or disruption, as well as expose the Authority to litigation or losses not covered by insurance.

Computer hacking, cyber-attacks or other malicious activities could disrupt Tollway System services. Further, security breaches such as leakage or loss of confidential or proprietary data and failure or disruption of information technology systems could materially and adversely affect the Tollway System's reputation, which could lead to significant outlays and decreased performance that insurance may not cover.

Although the Authority devotes significant resources to maintain and regularly upgrade its systems and processes that are designed to protect the security of its computer systems, software, networks and other technology assets and the confidentiality, integrity and availability of information belonging to customers, there is no assurance that all of these security measures will provide absolute security. These risks may increase in the future as the Authority continues to increase its mobile-payment and other internet-based applications both internally and externally.

In addition, the Authority is also a member of a consortium of toll collection agencies from various states across the country that relies on technology to collect tolls, which technology is subject to similar risks. See "THE TOLLWAY SYSTEM – Toll Collections."

Pension Expenses

As stated under "THE AUTHORITY – Pensions," The Authority currently contributes to SERS based on the covered payroll of Authority employees. The Authority's annual contributions to SERS have increased in recent years and may increase in the future as a result of increases to the employer contribution rate and/or increases to the amount of payroll and/or legislative action by the State modifying the basis by which Authority contributions to SERS are determined. Such increases may have a material impact on the Authority's finances. The Authority is unable to quantify the extent of any such impact at this time.

The Authority's contributions to SERS are predominantly Operating Expenses of the Authority and are therefore paid from Revenues prior to the payment of debt service on Senior Bonds. See "SECURITY AND SOURCES OF PAYMENT FOR THE 2017A BONDS – Flow of Funds." A sufficiently significant increase in the amount of the Authority's required contributions to SERS could result in the Authority having to reduce other Operating Expenses, raise toll rates, or both.

Loss of Tax Exemption

As discussed under "TAX MATTERS" herein, interest on the 2017A Bonds could become includible in gross income for purposes of federal income taxation, retroactive to the date the 2017A Bonds were issued, as a result of future acts or omissions of the Authority in violation of its covenants in the Tax Exemption Certificate and Agreement entered into in connection with the issuance of the 2017A Bonds or future Congressional actions.

IRS Bond Examinations

The tax-exempt bond office of the Internal Revenue Service (the "Service") is conducting audits of tax-exempt bonds, both compliance checks and full audits, with increasing frequency to determine whether, in the view of the Service, interest on such tax-exempt obligations is includible in the gross income of the owners thereof for federal income tax purposes. It cannot be predicted whether the Service will commence any such audit. If an audit is commenced, under current procedures the Service may treat the Authority as a taxpayer and the Owners of the 2017A Bonds may have no right to participate in such proceeding. The commencement of an audit with respect to any tax-exempt obligations of the Authority could adversely affect the market value and liquidity of the 2017A Bonds, regardless of the ultimate outcome.

Legislative Action

Legislation is introduced from time to time in the Illinois General Assembly which, if adopted, may affect the Authority or the Tollway System. The Authority cannot predict whether or not any such bills will be enacted into law or how any such legislation may affect the Authority and its ability to meet its payment obligations under the Indenture and with respect to the 2017A Bonds.

LITIGATION

There is no litigation pending or, to the knowledge of the Authority, threatened in any court, (i) questioning the existence or organization of the Authority, the title of any of the present officers of the Authority to their respective offices, or the validity of the 2017A Bonds or any other Authority bonds, or seeking to restrain or enjoin the issuance or delivery of the 2017A Bonds or any other Authority bonds, or questioning the power of the Authority to pledge Net Revenues in accordance with the terms of the Indenture or (ii) questioning the power of the Authority to collect tolls, fees, charges and rents or receive other Revenues or questioning the Authority's other powers that in either case would have a material adverse effect on the financial condition of the Authority or the issuance of the 2017A Bonds.

Lawsuits have been filed and are currently pending against the Authority, including claims for breach of contract, wrongful discharge, workers' compensation and personal injury to employees and non-employees. The Authority, after taking into consideration legal counsel's evaluation of such actions, is of the opinion that the anticipated outcome of these matters will have no material adverse effect on the financial condition of the Authority. The Authority has commercial insurance coverage for certain risks, including liability and damages to Authority property. Each of these insurance programs is subject to self-funded retentions and/or deductibles. These self-funded retentions and deductibles range from \$250,000 to \$500,000 per occurrence for liability and \$10,000 to \$1,000,000 per occurrence for damages to Authority property.

APPROVAL OF LEGAL PROCEEDINGS

Certain legal matters incident to the authorization, issuance and sale of the 2017A Bonds are subject to the approving legal opinion of Chapman and Cutler LLP, Chicago, Illinois, as Bond Counsel ("Bond Counsel"), who has been retained by, and acts as, Bond Counsel to the Authority. Bond Counsel has not been retained or consulted on disclosure matters and has not undertaken to review or verify the accuracy, completeness or sufficiency of this Official Statement or other offering material relating to the 2017A Bonds and assumes no responsibility for the statements or information contained in or incorporated by reference in this Official Statement, except that in its capacity as Bond Counsel, Chapman and Cutler LLP has, at the request of the Authority, reviewed only the information in this Official Statement involving the description of the 2017A Bonds and the Indenture, the security for the 2017A Bonds and the description of the federal tax exemption of interest on the 2017A Bonds, including APPENDIX D - "SUMMARY OF CERTAIN PROVISIONS OF THE INDENTURE." This review was undertaken solely at the request and for the benefit of the Authority and did not include any obligation to establish or confirm factual matters set forth in this Official Statement. The opinion of Bond Counsel for the 2017A Bonds will be in substantially the form included in this Official Statement as APPENDIX F.

Certain legal matters in connection with the 2017A Bonds will be passed upon for the Authority by the Authority's Acting General Counsel, and by the Authority's special counsel, Schiff Hardin LLP, Chicago, Illinois and for the Underwriters by their counsel, Pugh, Jones & Johnson, P.C., Chicago, Illinois. The law firm representing the Underwriters was selected by the Authority. Certain documents to which the Authority is a party will be approved as to form and constitutionality by the Attorney General of Illinois as *ex officio* attorney for the Authority.

UNDERWRITING

Loop Capital Markets LLC as the representative on behalf of itself and the other underwriters listed on the cover of this Official Statement (the "Underwriters"), is expected to enter into a purchase contract with the Authority pursuant to which the Underwriters will jointly and severally agree, subject to certain customary conditions precedent to closing, to purchase the 2017A Bonds from the Authority at a purchase price of \$349,343,849.50 (representing the par amount of the 2017A Bonds less an Underwriters' discount of \$727,856.50, plus original issue premium of \$50,071,706.00).

Under the purchase contract, the Underwriters will be obligated to purchase all the 2017A Bonds if any 2017A Bonds are purchased. The 2017A Bonds may be offered and sold to certain dealers (including the Underwriters and other dealers depositing such Bonds into investment trusts) at prices lower than the initial offering prices, and such public offering prices may be changed, from time to time, by the Underwriters.

Jefferies LLC ("**Jefferies**"), an Underwriter of the 2017A Bonds, has entered into an agreement with E*TRADE Securities LLC ("E*TRADE") for the retail distribution of municipal securities. Pursuant to the agreement, Jefferies will sell all or a portion of its allotment of the 2017A Bonds to E*TRADE and will share a portion of its selling concession compensation with E*TRADE.

The Underwriters and their respective affiliates are full service financial institutions engaged in various activities, which may include sales and trading, commercial and investment banking, advisory, investment management, investment research, principal investment, hedging, market making, brokerage and other financial and non-financial activities and services. Certain of the Underwriters and their respective affiliates have provided, and may in the future provide, a variety of these services to the Authority and to persons and entities with relationships with the Authority, for which they received or will receive customary fees and expenses. Under certain circumstances, the Underwriters and their respective affiliates may have certain creditor and/or other rights against the Authority in connection with such activities and services.

In the ordinary course of their various business activities, the Underwriters and their respective affiliates, officers, directors and employees may purchase, sell or hold a broad array of investments and actively trade securities, derivatives, loans, commodities, currencies, credit default swaps and other financial instruments for their own account and for the accounts of their customers, and such investment and trading activities may involve or relate to assets, securities and/or instruments of the Authority (directly, as collateral securing other obligations or otherwise) and/or persons and entities with relationships with the Authority. The Underwriters and their respective affiliates may also communicate independent investment recommendations, market color or trading ideas and/or publish or express independent research views in respect of such assets, securities or instruments and may at any time hold, or recommend to clients that they should acquire, long and/or short positions in such assets, securities and instruments.

The Underwriters have provided the following sentence for inclusion in this Official Statement. Each Underwriter has reviewed the information in this Official Statement in accordance with and as part of its respective responsibilities to investors under the federal securities laws as applied to the facts and circumstances of this transaction, but no Underwriter guarantees the accuracy or completeness of such information.

FINANCIAL ADVISOR

Hilltop Securities Inc., New York, New York (the "Financial Advisor") is employed as financial advisor to the Authority in connection with the sale and issuance of the 2017A Bonds. The Financial Advisor's fee for services rendered with respect to the sale of the 2017A Bonds is contingent upon the issuance and delivery of the 2017A Bonds. The Financial Advisor in its capacity as financial advisor, does not assume any responsibility for the information, covenants and representations contained in any of the legal documents with respect to the federal income tax status of the 2017A Bonds, or the possible impact of any present, pending or future actions taken by any legislative or judicial bodies.

The Financial Advisor has provided the following sentence for inclusion in this Official Statement: The Financial Advisor has reviewed the information in this Official Statement in accordance with, and as part of, its responsibility to the Authority and, as applicable, to investors under the federal securities laws, as applied to the facts and circumstances of this transaction, but the Financial Advisor does not guarantee the accuracy or completeness of such information.

TRAFFIC AND CONSULTING ENGINEERS

The sections of this Official Statement entitled "THE TOLLWAY SYSTEM - Routes"; and "THE CAPITAL PROGRAMS - The Move Illinois Program"; " - The Congestion-Relief Program," " -Potential Additional Capital Projects," " - Condition and Maintenance," and " - Renewal and Replacement Program and Improvement Program" were prepared, in part, on the basis of information supplied by AECOM Technical Services, Inc., Chicago, Illinois, the Consulting Engineers for fiscal years 2016 and 2017. APPENDIX B of this Official Statement was prepared by the Consulting Engineers in connection with the issuance of the Authority's 2017A Bonds and contains information on the condition of the existing Tollway System, the history of the major improvement programs, projects in the Capital Program, and the projected needs of the Tollway System in terms of renewal and replacement deposits and future maintenance and operating costs for 2016 through 2031. Such projections are based upon certain assumptions made by the Consulting Engineers as set forth in their report. The report in APPENDIX B reflects the scope, cost and schedule of completion of the sub-projects that make up the Move Illinois Program and the Congestion-Relief Program, as developed by the Authority's Program Management Office (the "PMO"), which costs vary in detail based upon the stage of implementation of each sub-project as more fully described therein. The report provides the Consulting Engineers' opinion on the reasonableness of the overall estimate of the cost of construction (\$14.3 billion for the Move

Illinois Program and \$5.7 billion for the Congestion-Relief Program, the latter of which is 99% complete as of September 30, 2017) as developed by the PMO, but not on individual cost estimates. As stated in the report, market conditions and unforeseen events may affect the implementation and cost of the Capital Program and, on an annual basis, the Consulting Engineers' recommendations for Renewal and Replacement Deposits will reflect consideration of any adjustments to the Capital Program by the Authority.

The sections of this Official Statement entitled "THE TOLLWAY SYSTEM – Toll Rates," - Historical Toll Transactions and Toll Revenues," and " - Historical Net Operating Revenues" and "THE CAPITAL PROGRAMS – The Move Illinois Program" and " - The Congestion-Relief Program" were prepared, in part, on the basis of information supplied by the Traffic Engineers, CDM Smith Inc., Lisle, Illinois. APPENDIX C of this Official Statement was prepared by the Traffic Engineers in connection with the issuance of the Authority's 2017A Bonds and contains historical information regarding traffic and revenues and forecasts of future traffic and revenues of the Tollway System. The forecasts in APPENDIX C are based on assumptions made by the Traffic Engineers concerning future events and circumstances it believes are significant to the forecasts.

The achievement of any activity estimates, forecasts or projections of the Consulting Engineers and the Traffic Engineers may be affected by fluctuating economic and other market conditions and other factors, including, without limitation, impact of economic conditions on travel in general, including the cost of fuel, competition for and price increases for labor and materials and other matters contained in the assumptions in such reports, and depends upon the occurrence of other future events that cannot be assured. Therefore, actual results may vary from the forecasts, estimates and projections, and such variations could be material. See "CERTAIN RISK FACTORS – Forward Looking Statements; Traffic Engineers' Report and Consulting Engineers' Report".

The Authority's contract with AECOM to provide the services of the Consulting Engineers as described in the Indenture expires on December 31, 2017. Beginning in 2018, such services will be provided by WSP USA Corp.

RELATED PARTIES

In connection with the issuance of the 2017A Bonds, the Authority and the Underwriters are being represented by the law firms described under the caption "APPROVAL OF LEGAL PROCEEDINGS" above. In other transactions not related to the 2017A Bonds, each of these law firms may have acted as bond counsel or represented the Authority, the Underwriters or their affiliates, in capacities different from those currently served by such law firms in this transaction, and there will be no limitations imposed as a result of the issuance of the 2017A Bonds on the ability of any of these firms to act as bond counsel or represent any of these parties in future transactions. It should not be assumed that the Authority, the Underwriters, or their affiliates, their respective counsel or Bond Counsel has not previously engaged in, is not currently engaged in (as to matters unrelated to the 2017A Bonds) or will not, after the issuance of the 2017A Bonds, engage in other transactions with each other or with any affiliates of them, and no assurances can be given that there are or will be no past or future relationship or transactions between or among any of these parties or these law firms.

RATINGS

The 2017A Bonds have been assigned ratings of "Aa3" by Moody's Investors Service, Inc., "AA-" by S&P Global Ratings, and "AA-" by Fitch Ratings. Each such rating reflects only the views of such rating agency. Any explanation of the significance of such ratings may be obtained only from the respective rating agencies. Certain information and materials concerning the 2017A Bonds, the Authority and the Tollway System, some of which have not been included in this Official Statement, were furnished to the rating agencies by the Authority and others. There is no assurance that any such rating will be

maintained for any given period of time or that it will not be lowered or withdrawn entirely. Any downward revision or withdrawal of any such rating may have an adverse effect on the prices at which the 2017A Bonds may be resold. The Underwriters have undertaken no responsibility either to bring any proposed revision or withdrawal of a rating to the attention of the owners of the 2017A Bonds or to oppose any such revision or withdrawal.

TAX MATTERS

Federal tax law contains a number of requirements and restrictions which apply to the 2017A Bonds, including investment restrictions, periodic payments of arbitrage profits to the United States, requirements regarding the proper use of bond proceeds and the facilities financed therewith, and certain other matters. The Authority has covenanted to comply with all requirements that must be satisfied in order for the interest on the 2017A Bonds to be excludable from gross income for federal income tax purposes. Failure to comply with certain of such covenants could cause interest on the 2017A Bonds to become includible in gross income for federal income tax purposes retroactively to the date of issuance of the 2017A Bonds.

Subject to the Authority's compliance with the above-referenced covenants, under present law, in the opinion of Bond Counsel, interest on the 2017A Bonds is excludable from the gross income of the owners thereof for federal income tax purposes, and is not included as an item of tax preference in computing the federal alternative minimum tax for individuals and corporations, but interest on the 2017A Bonds is taken into account, however, in computing an adjustment used in determining the federal alternative minimum tax for certain corporations.

In rendering its opinion, Bond Counsel will rely upon certifications of the Authority with respect to certain material facts within the Authority's knowledge. Bond Counsel's opinion represents its legal judgment based upon its review of the law and the facts that it deems relevant to render such opinion and is not a guarantee of a result.

The Internal Revenue Code of 1986, as amended (the "Code"), includes provisions for an alternative minimum tax ("AMT") for corporations in addition to the regular corporate tax in certain cases. The AMT, if any, depends upon the corporation's alternative minimum taxable income ("AMTI"), which is the corporation's taxable income with certain adjustments. One of the adjustment items used in computing the AMTI of a corporation (with certain exceptions) is an amount equal to 75% of the excess of such corporation's "adjusted current earnings" over an amount equal to its AMTI (before such adjustment item and the alternative tax net operating loss deduction). "Adjusted current earnings" would include certain tax-exempt interest, including interest on the 2017A Bonds.

Ownership of the 2017A Bonds may result in collateral federal income tax consequences to certain taxpayers, including, without limitation, corporations subject to the branch profits tax, financial institutions, certain insurance companies, certain S corporations, individual recipients of Social Security or Railroad Retirement benefits and taxpayers who may be deemed to have incurred (or continued) indebtedness to purchase or carry tax-exempt obligations. Prospective purchasers of the 2017A Bonds should consult their tax advisors as to applicability of any such collateral consequences.

The issue price (the "Issue Price") for each maturity of the 2017A Bonds is the price at which a substantial amount of such maturity of the 2017A Bonds is first sold to the public. The Issue Price of a maturity of the 2017A Bonds may be different from the price set forth, or the price corresponding to the yield set forth, on the inside cover page hereof.

Owners of Bonds who dispose of 2017A Bonds prior to the stated maturity (whether by sale, redemption or otherwise), purchase 2017A Bonds in the initial public offering, but at a price different

from the Issue Price or purchase 2017A Bonds subsequent to the initial public offering should consult their own tax advisors.

If a 2017A Bond is purchased at any time for a price that is less than the 2017A Bond's stated redemption price at maturity, the purchaser will be treated as having purchased a 2017A Bond with market discount subject to the market discount rules of the Code (unless a statutory de minimis rule applies). Accrued market discount is treated as taxable ordinary income and is recognized when a 2017A Bond is disposed of (to the extent such accrued discount does not exceed gain realized) or, at the purchaser's election, as it accrues. The applicability of the market discount rules may adversely affect the liquidity or secondary market price of such 2017A Bond. Purchasers should consult their own tax advisors regarding the potential implications of market discount with respect to the 2017A Bonds.

An investor may purchase a 2017A Bond at a price in excess of its stated principal amount. Such excess is characterized for federal income tax purposes as "bond premium" and must be amortized by an investor on a constant yield basis over the remaining term of the 2017A Bond in a manner that takes into account potential call dates and call prices. An investor cannot deduct amortized bond premium relating to a tax-exempt bond. The amortized bond premium is treated as a reduction in the tax-exempt interest received. As bond premium is amortized, it reduces the investor's basis in the 2017A Bond. Investors who purchase a 2017A Bond at a premium should consult their own tax advisors regarding the amortization of bond premium and its effect on the 2017A Bond's basis for purposes of computing gain or loss in connection with the sale, exchange, redemption or early retirement of the 2017A Bond.

There are or may be pending in the Congress of the United States legislative proposals, including some that carry retroactive effective dates, that, if enacted, could alter or amend the federal tax matters referred to above or affect the market value of the 2017A Bonds. For example, legislation is pending in the current session of Congress which would, among other things and if enacted, change the income tax rates for individuals and corporations and repeal the federal alternative minimum tax. It cannot be predicted whether or in what form any such proposal might be enacted or whether, if enacted, it would apply to bonds issued prior to enactment. Prospective purchasers of the 2017A Bonds should consult their own tax advisors regarding any pending or proposed federal tax legislation. Bond Counsel expresses no opinion regarding any pending or proposed federal tax legislation.

The Internal Revenue Service (the "Service") has an ongoing program of auditing tax-exempt obligations to determine whether, in the view of the Service, interest on such tax-exempt obligations is includible in the gross income of the owners thereof for federal income tax purposes. It cannot be predicted whether or not the Service will commence an audit of the 2017A Bonds. If an audit is commenced, under current procedures the Service may treat the Authority as a taxpayer and the 2017A Bondholders may have no right to participate in such procedure. The commencement of an audit could adversely affect the market value and liquidity of the 2017A Bonds until the audit is concluded, regardless of the ultimate outcome.

Payments of interest on, and proceeds of the sale, redemption or maturity of, tax-exempt obligations, including the 2017A Bonds, are in certain cases required to be reported to the Service. Additionally, backup withholding may apply to any such payments to any 2017A Bond owner who fails to provide an accurate Form W-9 Request for Taxpayer Identification Number and Certification, or a substantially identical form, or to any 2017A Bond owner who is notified by the Service of a failure to report any interest or dividends required to be shown on federal income tax returns. The reporting and

backup withholding requirements do not affect the excludability of such interest from gross income for federal tax purposes.

Interest on the 2017A Bonds is not exempt from present State of Illinois income taxes. Ownership of the 2017A Bonds may result in other state and local tax consequences to certain taxpayers. Bond Counsel expresses no opinion regarding any such collateral consequences arising with respect to the 2017A Bonds. Prospective purchasers of the 2017A Bonds should consult their tax advisors regarding the applicability of any such state and local taxes.

CONTINUING DISCLOSURE

The Authority will enter into a Continuing Disclosure Undertaking (the "Agreement") for the benefit of the Owners of the 2017A Bonds to provide certain information and notice of certain events to the Municipal Securities Rulemaking Board (the "MSRB") through its Electronic Municipal Market Access system for municipal securities disclosure (accessible at http://emma.msrb.org/default.aspx) ("EMMA"), in electronic format as prescribed by the MSRB for purposes of paragraph (b)(5) of Rule 15c2-12 (the "Rule"), or through such other format or system as may be prescribed by the MSRB for purposes of such paragraph (b)(5) of the Rule adopted by the Securities and Exchange Commission (the "SEC") under the Securities Exchange Act of 1934, as amended (the "1934 Act"). The events which will be subject to notices on an occurrence basis and a summary of other terms of the Agreement, including termination, amendment and remedies, are set forth below.

The Authority believes that it has complied with its previous undertakings under the Rule during the last five years, with the exception that:

- (i) The Authority did not file event notices in connection with changes to the ratings of the bond insurers insuring its Toll Highway Priority Refunding Revenue Bonds, 1998 Series A (the "1998A Bonds"), Toll Highway Refunding Revenue Bonds, 1998 Series B (the "1998B Bonds;" which, along with the 1998A Bonds are no longer outstanding), 2005A Bonds and 2006A-1 Bonds at the time such changes occurred. Event notices were filed on April 30, 2014 and May 6, 2014 providing such information. The Authority has implemented procedures to monitor future changes in the ratings of providers of bond insurance.
- (ii) The Authority's annual filings of audited financial statements and of financial and operating data (which are dependent on such audited financial statements) made with respect to its 1998A Bonds and 1998B Bonds (collectively, the "1998 Bonds") were not made within the six-month time period specified in the summary of the continuing disclosure undertaking for the 1998 Bonds that was included in the official statement for the 1998 Bonds. The annual filings were made within the ten-month time period specified in the continuing disclosure undertaking for the 1998 Bonds. A voluntary notice was filed on April 30, 2014 providing notice that, whereas the summary of the continuing disclosure undertaking for the 1998 bonds contained in the official statement for the 1998 Bonds specifies that the Authority will provide annual filings pursuant to the Rule within six months, the actual continuing disclosure undertaking executed and delivered by the Authority in connection with the issuance of the 1998 Bonds requires the annual filings within ten months.

Additionally, due to a scrivener's error, the forms of the continuing disclosure undertakings contained in the transcripts for the 2009B Bonds, the 2010A Bonds and the 2013A Bonds stated that the Authority would provide its agreed-upon continuing disclosure information within 210 days after the end of each fiscal year, rather than the ten-month period intended by the Authority and clearly and consistently described in the offering documents of the Authority for those and other outstanding issues. As such, the forms included in the bond transcripts did not accurately reflect the agreement of the

Authority to provide continuing disclosure information and such forms have not been generally made available to investors. The Authority's agreements to provide such information within ten months after the end of each fiscal year were accurately summarized and set forth in the Authority's offering documents and the Authority's filings of such information have been made consistently within the tenmonth time periods described in the offering documents. In an abundance of caution, the Authority reported this discrepancy in a filing made on April 30, 2014 with EMMA, referenced as "Notice of Late Filings".

A failure by the Authority to comply with the Agreement will not constitute a default under the Indenture and Owners of the 2017A Bonds are limited to the remedies described in the Agreement. See "CONTINUING DISCLOSURE – Consequences of Failure of the Authority to Provide Information" below. A failure by the Authority to comply with the Agreement must be reported in accordance with the Rule and must be considered by any broker, dealer or municipal securities dealer before recommending the purchase or sale of the 2017A Bonds in the secondary market. Consequently, such a failure may adversely affect the transferability and liquidity of the 2017A Bonds and their market price.

The following is a brief summary of certain provisions of the Agreement and does not purport to be complete. The statements made under this caption are subject to the detailed provisions of the Agreement, a copy of which is available upon request from the Underwriters.

Annual Report

The Authority will, not later than ten months after the end of each Fiscal Year, provide to the MSRB through EMMA an Annual Report. Notwithstanding the foregoing, the audited Financial Statements of the Authority prepared in accordance with generally accepted accounting principles ("GAAP Statements") may be submitted separately from the balance of the Annual Report when such GAAP Statements are available. In the event that the GAAP Statements are not included with the Annual Report and will be submitted at a later date, the Authority will include unaudited financial information in the Annual Report and will indicate in the Annual Report the date on which the GAAP Statements are expected to be submitted. If the Annual Report (or GAAP Statements which were to be separately submitted) is not available by the date required above, the Authority will send a notice to EMMA or through any other electronic format or system prescribed by the MSRB that the Annual Report (or GAAP Statements) has not been filed.

The Authority's Annual Report will contain or incorporate by reference the following:

- (a) Operating data and other information regarding the Authority for the prior Fiscal Year of the same type as included in Tables One through Five under the caption "THE TOLLWAY SYSTEM" and Table Six under the caption "THE CAPITAL PROGRAMS" in this Official Statement; and
 - (b) GAAP Statements for the prior Fiscal Year.

Any or all of the items listed above may be incorporated by reference from other documents, including official statements for debt issues with respect to which the Authority is an "obligated person" (as defined by the Rule), which have been filed with the MSRB or the SEC. If the document incorporated by reference is a final official statement, it must be available from the MSRB. The Authority shall clearly identify each such other document so incorporated by reference.

Events Notification

The Authority covenants that it will disseminate in a timely manner, not in excess of ten business days after the occurrence of the "Reportable Event" (as described below), to the MSRB in an electronic format as prescribed by the MSRB, accompanied by identifying information as prescribed by the MSRB,

the disclosure of the occurrence of a Reportable Event. Certain Reportable Events are required to be disclosed only to the extent that such Reportable Event is material, as materiality is interpreted under the 1934 Act. The "**Reportable Events**," certain of which may not be applicable to the 2017A Bonds, are:

- 1. principal and interest payment delinquencies;
- 2. non-payment related defaults, if material;
- 3. unscheduled draws on debt service reserves reflecting financial difficulties;
- 4. unscheduled draws on credit enhancements reflecting financial difficulties;
- 5. substitution of credit or liquidity providers, or their failure to perform;
- 6. adverse tax opinions, the issuance by the Internal Revenue Service of proposed or final determinations of taxability, notices of proposed issue (IRS Form 5701-TEB) or other material notices or determinations with respect to the tax status of the security, or other material events affecting the tax status of the security;
- 7. modifications to rights of security Owners, if material;
- 8. 2017A Bond calls, if material, and tender offers;
- 9. defeasances;
- 10. release, substitution or sale of property securing repayment of the securities, if material;
- 11. rating changes;
- bankruptcy, insolvency, receivership or similar event of the Authority (such a Reportable Event will be considered to have occurred in the following instances: the appointment of a receiver, fiscal agent or similar officer for the Authority in a proceeding under the U.S. Bankruptcy Code or in any other proceeding under state or federal law in which a court or governmental authority has assumed jurisdiction over substantially all of the assets or business of the Authority, or if the jurisdiction of the Authority has been assumed by leaving the Authority and the Authority's officials or officers in possession but subject to the supervision and orders of a court or governmental authority, or the entry of an order confirming a plan of reorganization, arrangement or liquidation by a court or governmental authority having supervision or jurisdiction over substantially all of the assets or business of the Authority);
- 13. the consummation of a merger, consolidation, or acquisition involving the Authority or the sale of all or substantially all of the assets of the Authority, other than in the ordinary course of business, the entry into a definitive agreement to undertake such an action or the termination of a definitive agreement relating to any such actions, other than pursuant to its terms, if material; and
- 14. appointment of a successor or additional trustee or the change of name of a trustee, if material.

Consequences of Failure of the Authority to Provide Information

The Authority agrees in the Agreement to give notice in a timely manner to the MSRB of any failure to provide disclosure of the Annual Report when the same are due under the Agreement.

In the event of a failure of the Authority to comply with any provision of the Agreement, the Owner of any 2017A Bond may seek mandamus or specific performance by court order to cause the Authority to comply with its obligations under the Agreement. A failure to comply under the Agreement shall not be deemed a default under the Indenture, and the sole remedy under the Agreement in the event of any failure of the Authority to comply with the Agreement shall be an action to compel performance.

Amendment; Waiver

Notwithstanding any other provision of the Agreement, the Authority may amend the Agreement, and any provision of the Agreement may be waived if:

- (1) The amendment or the waiver is made in connection with a change in circumstances that arises from a change in legal requirements, change in law, or change in the identity, nature, or status of the Authority, or type of business conducted;
- (2) The Agreement, as amended, or the provision, as waived, would have complied with the requirements of the Rule at the time of the primary offering, after taking into account any amendments or interpretations of the Rule, as well as any change in circumstances; and
- (3) The amendment or waiver does not materially impair the interests of the Owners of the 2017A Bonds, as determined by parties unaffiliated with the Authority (such as the Trustee or Bond Counsel) at the time of the amendment.

Termination of Agreement

The Agreement shall be terminated if the Authority shall no longer have any legal liability for any obligation on or relating to repayment of the 2017A Bonds under the Indenture. For the avoidance of doubt, the Agreement shall be terminated upon the defeasance of all of the 2017A Bonds. The Authority shall give notice to EMMA or through any other electronic format or system prescribed by the MSRB in a timely manner if this paragraph is applicable.

Additional Information

Nothing in the Agreement shall be deemed to prevent the Authority from disseminating any other information, using the means of dissemination set forth in the Agreement or any other means of communication, or including any other information in any notice of occurrence of a Reportable Event, in addition to that which is required by the Agreement. If the Authority chooses to include any information in any notice of occurrence of a Reportable Event in addition to that which is specifically required by the Agreement, the Authority shall have no obligation under the Agreement to update such information or include it in any future notice of occurrence of a Reportable Event.

Dissemination Agent

The Authority may, from time to time, appoint or engage a Dissemination Agent to assist it in carrying out its obligations under the Agreement, and may discharge any such Dissemination Agent, with or without appointing a successor Dissemination Agent.

LEGALITY FOR INVESTMENT

Under the Act, the 2017A Bonds are eligible in the State of Illinois for investment of sinking funds, moneys or other funds belonging to or within the control of banks, bankers, trust companies, savings banks and institutions, building and loan associations, savings and loan associations, investment companies, insurance associations, executors, administrators, guardians, trustees and other fiduciaries, municipal corporations, political subdivisions, public bodies, and public officers thereof.

FINANCIAL STATEMENTS

The financial statements of the Authority at December 31, 2016 and for the year then ended, included in **APPENDIX A** of this Official Statement, have been audited by KPMG LLP, independent auditors as set forth in their report thereon relating to such respective years appearing in **APPENDIX A** to this Official Statement.

The Authority has neither requested nor obtained any consent from the auditors to include the audited financial statements as an appendix to this Official Statement. KPMG LLP has not been engaged to perform and has not performed, since the date of its report included in this Official Statement, any procedures on the financial statements addressed in that report. KPMG LLP also has not performed any procedures relating to this Official Statement.

CliftonLarsonAllen LLP independent auditors, will be auditing the financial statements of the Authority commencing with its financial statements at December 31, 2017 and for the year then ended.

ACCOUNTING AND INVESTMENT PRACTICES

Audited financial statements of the Authority conforming to generally accepted accounting principles at December 31, 2016 and for the year then ended are included in this Official Statement in **APPENDIX A**.

The Authority's permitted investments are governed by the provisions of the Indenture. See **APPENDIX D** – "SUMMARY OF CERTAIN PROVISIONS OF THE INDENTURE – Definitions – *Investment Securities*." See also Note 2 to Notes to Financial Statements included in **APPENDIX A** to this Official Statement for a description of the Authority's investments at December 31, 2016.

MISCELLANEOUS

The financial data and other information contained in this Official Statement have been obtained from the Authority's records, audited financial statements and other sources that are believed to be reliable. There is no guarantee that any of the assumptions or estimates contained in this Official Statement will be realized.

The summaries or descriptions of provisions of the Act, the Indenture, the 2017A Bonds and all references to other materials not purporting to be quoted in full, are only brief outlines of certain of their provisions, are qualified in their entirety by reference to the complete documents relating to such matters and are subject to the full texts thereof.

The authorization, agreements and covenants of the Authority are set forth in the Indenture, and neither this Official Statement nor any advertisement of the 2017A Bonds is to be construed as a contract with the owners of the 2017A Bonds.

References to web site addresses presented herein are for informational purposes only and may be in the form of a hyperlink solely for the reader's convenience. Unless specified otherwise, such web sites and the information or links contained therein are not incorporated into, and are not part of, this Official Statement for purposes of, and as that term is defined in the Rule.

Any statements made in this Official Statement involving matters of opinion or of estimates, whether or not expressly so identified, are intended merely as such and not as representations of fact.

AUTHORIZATION

The Authority has duly authorized the use and distribution of this Official Statement and the execution and delivery of this Official Statement by its Chairman.

THE ILLINOIS STATE TOLL HIGHWAY AUTHORITY

By: /s/ Robert Schillerstorm

Chairman

APPENDIX A

FINANCIAL STATEMENTS

Audited Financial Statements for Fiscal Year Ended December 31, 2016





KPMG LLP Aon Center Suite 5500 200 E. Randolph Street Chicago, IL 60601-6436

Independent Auditors' Report

Honorable Frank J. Mautino Auditor General State of Illinois

and

The Board of Directors
Illinois State Toll Highway Authority

Report on the Financial Statements

As Special Assistant Auditors for the Illinois Auditor General, we have audited the accompanying basic financial statements of the Illinois State Toll Highway Authority (the Tollway), a component unit of the State of Illinois, as of and for the year ended December 31, 2016, and the related notes to the financial statements, which collectively comprise the Tollway's basic financial statements as listed in the table of contents.

Management's Responsibility for the Financial Statements

Management is responsible for the preparation and fair presentation of these financial statements in accordance with U.S. generally accepted accounting principles; this includes the design, implementation, and maintenance of internal control relevant to the preparation and fair presentation of financial statements that are free from material misstatement, whether due to fraud or error.

Auditors' Responsibility

Our responsibility is to express an opinion on these financial statements based on our audit. We conducted our audit in accordance with auditing standards generally accepted in the United States of America. Those standards require that we plan and perform the audit to obtain reasonable assurance about whether the financial statements are free from material misstatement.

An audit involves performing procedures to obtain audit evidence about the amounts and disclosures in the financial statements. The procedures selected depend on the auditors' judgment, including the assessment of the risks of material misstatement of the financial statements, whether due to fraud or error. In making those risk assessments, the auditor considers internal control relevant to the entity's preparation and fair presentation of the financial statements in order to design audit procedures that are appropriate in the circumstances, but not for the purpose of expressing an opinion on the effectiveness of the entity's internal control. Accordingly, we express no such opinion. An audit also includes evaluating the appropriateness of accounting policies used and the reasonableness of significant accounting estimates made by management, as well as evaluating the overall presentation of the financial statements.

We believe that the audit evidence we have obtained is sufficient and appropriate to provide a basis for our audit opinion.

Opinion

In our opinion, the financial statements referred to above present fairly, in all material respects, the financial position of the Illinois State Toll Highway Authority as of December 31, 2016, and the changes in financial position, and cash flows thereof for the year then ended in accordance with U.S. generally accepted accounting principles.



Report on Summarized Comparative Information

We have previously audited the Tollway's 2015 financial statements, and we expressed an unmodified audit opinion on those audited financial statements in our report dated June 30, 2016. In our opinion, the summarized comparative information presented herein as of and for the year ended December 31, 2015 is consistent, in all material respects, with the audited financial statements from which it has been derived.

Other Matters

Required Supplementary Information

U.S. generally accepted accounting principles require that the management's discussion and analysis on pages 4–11 and required supplementary information on Schedules 1 and 2 be presented to supplement the basic financial statements. Such information, although not a part of the basic financial statements, is required by the Governmental Accounting Standards Board who considers it to be an essential part of financial reporting for placing the basic financial statements in an appropriate operational, economic, or historical context. We have applied certain limited procedures to the required supplementary information in accordance with auditing standards generally accepted in the United States of America, which consisted of inquiries of management about the methods of preparing the information and comparing the information for consistency with management's responses to our inquiries, the basic financial statements, and other knowledge we obtained during our audit of the basic financial statements. We do not express an opinion or provide any assurance on the information because the limited procedures do not provide us with sufficient evidence to express an opinion or provide any assurance.

Supplementary and Other Information

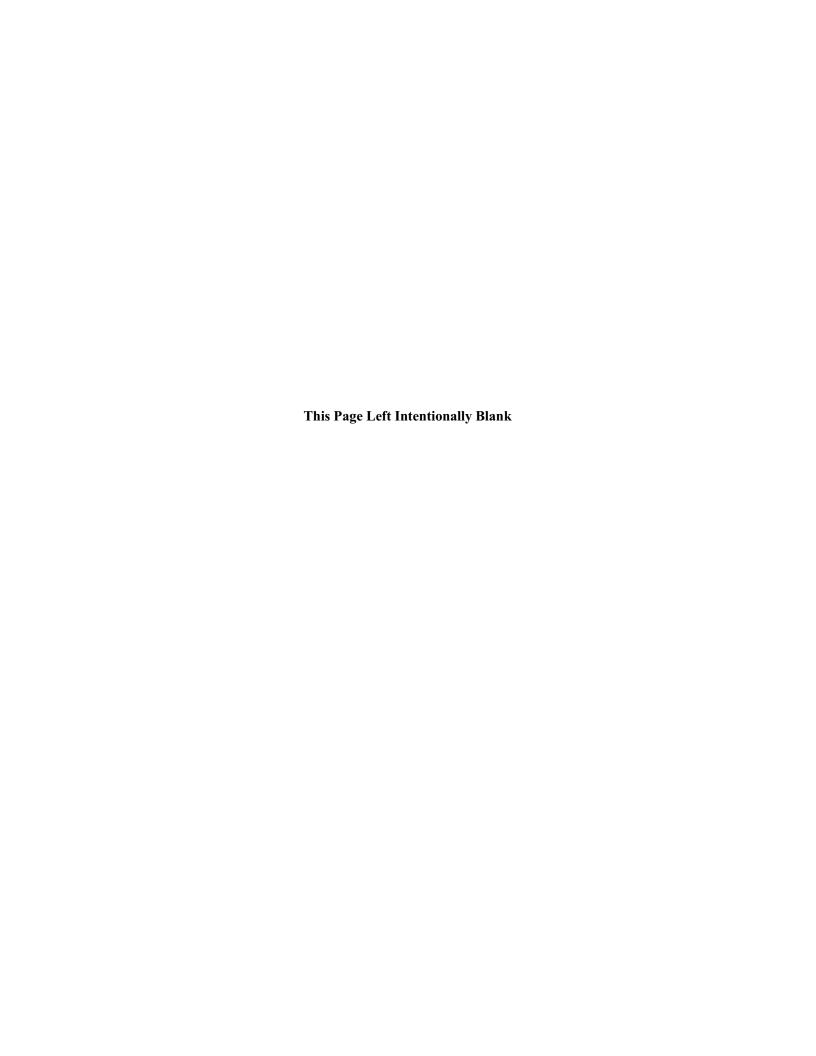
Our audit was conducted for the purpose of forming an opinion on the Tollway's basic financial statements. The accompanying supplementary information in Schedules 3 through 5 is presented for purposes of additional analysis and is not a required part of the basic financial statements.

The accompanying supplementary information in Schedules 3 through 5 is the responsibility of management and were derived from and relate directly to the underlying accounting and other records used to prepare the basic financial statements. Such information has been subjected to the auditing procedures applied in the audit of the basic financial statements and certain additional procedures, including comparing and reconciling such information directly to the underlying accounting and other records used to prepare the basic financial statements or to the basic financial statements themselves, and other additional procedures in accordance with auditing standards generally accepted in the United States of America. In our opinion, the supplementary information in Schedules 3 through 5 is fairly stated in all material respects in relation to the basic financial statements as a whole.

The introductory section and statistical section have not been subjected to the auditing procedures applied in the audit of the basic financial statements, and accordingly, we do not express an opinion or provide any assurance on them.

KPMG LLP

Chicago, Illinois June 21, 2017



Management's Discussion and Analysis December 31, 2016

This section offers readers a discussion and analysis of the financial performance of the Illinois State Toll Highway Authority (the Tollway), provides an overview of its financial activities, and identifies changes in the Tollway's financial position for the year ended December 31, 2016. Readers should use this section of this report in conjunction with the Tollway's basic financial statements.

2016 Financial Highlights

- In July, 2016, the Tollway opened the new Illinois Route 390 Tollway. This tollway represents a 6-mile- segment of the Elgin O'Hare Western Access Project. This is the first cashless roadway operated by the Tollway. This roadway accounted for approximately \$11.3 million in toll revenue in 2016.
- In 2016, the Tollway completed the reconstruction and widening of 62 miles of the Jane Addams Memorial Tollway (I-90).
- In August 2011, the Tollway's Board of Directors approved a \$12 billion capital program, called "*Move Illinois: the Illinois Tollway Driving the Future*", which defined the infrastructure investments to be made by the Tollway beginning in 2012 through 2026. During 2016, construction and professional engineering services contracts with a combined value of \$290.5 million were awarded under this program, bringing the total awards to date to \$3.7 billion.
- In addition to the "*Move Illinois*" Program, the previously approved Congestion Relief Program (CRP) provides for programmed capital investments. The CRP Program was approved in 2004, initiated in 2005, and currently includes \$5.7 billion in capital outlays. The bulk of this program has been expended, with about \$52.0 million approved in the current capital plans to be invested for years 2017 through 2018.
- To help fund the capital outlays approved for "*Move Illinois*", the Tollway Board set new toll rates for passenger vehicles using the system and these higher rates were effective January 1, 2012. The Tollway also affirmed a previously approved increase in commercial vehicle toll rates, which are being phased in over 2015 2017, with an annual Consumer Price Index adjustment applied beginning January 1, 2018.
- Including \$300 million of revenue bonds issued in June, 2016, a total of \$2.5 billion of revenue bonds have been issued in 2013-2016 to fund the capital program.
- In January, 2016, the Tollway issued bonds in the amount of \$333.1 million to advance refund its 2008B series, in order to reduce debt service.
- The Tollway's 2016 operating revenue totaled \$1,303.3 million, an increase of \$74.7 million from the previous year. Operating expenses increased \$84.5 million (to \$763.9 million) due to depreciation expense and the pension expense required to be computed under GASB 68. Net operating income for 2016 was \$539.4 million, a decrease of \$9.8 million from 2015.
- Amounts on deposit on behalf of I-PASS account holders increased by 1.7% at year-end to \$177.9 million; the percentage of Tollway users paying by I-PASS was 87.6% in 2016.

Management's Discussion and Analysis December 31, 2016

Basic Financial Statements

The Tollway accounts for its operations and financial transactions in a manner similar to that used by private business enterprises: the accrual basis of accounting. In these statements revenue is recognized in the period in which it is earned, and an expense is recognized in the period in which it is incurred, regardless of the timing of its related cash flow.

Overview of the Financial Statements

This discussion and analysis is intended to serve as an introduction to the Tollway's basic financial statements. For each fiscal year the Tollway's basic financial statements are comprised of the following:

- Statement of Net Position
- Statement of Revenues, Expenses and Changes in Net Position
- Statement of Cash Flows
- Notes to the Financial Statements

The Statement of Net Position presents information on all of the Tollway's assets, deferred outflows, liabilities, and deferred inflows, with the difference between these items reported as net position. Increases or decreases in net position, over time, may serve as a useful indicator of whether the financial position of the Tollway is improving or deteriorating.

The Statement of Revenues, Expenses and Changes in Net Position presents revenue and expense information and the change in the Tollway's net position during the measurement period as a result of these transactions.

The Statement of Cash Flows presents sources and uses of cash for the fiscal year, displayed in the following categories: cash flows from operating activities, cash flows from non-capital financing activities, cash flows from capital financing activities and cash flows from investing activities.

The notes provide additional information that is essential to a full understanding of the data provided in the basic financial statements. They are an integral part of the basic financial statements.

Financial Analysis

2016 Results Compared to 2015

Operating Revenue

The Tollway's total 2016 operating revenues exceeded those of the previous year, up \$74.7 million (6.1%) to \$1,303.3 million (compared to \$1,228.6 million in 2015). This increase came from toll revenue which totaled \$1,216.3 million in 2016 (up from \$1,146.6 million in 2015), due to an increase in both commercial and passenger vehicle traffic, an increase in the commercial vehicle toll rates, and the commencement of tolling on the first phase of the IL-390 Tollway. Revenue from toll evasion recovery was also slightly higher (0.3%) than 2015, at \$64.5 million in 2016 (versus \$64.3 million in 2015).

Management's Discussion and Analysis December 31, 2016

Miscellaneous income in 2016 was \$4.8 million higher than 2015, due mainly to a legal settlement and increased IPASS transponder replacement revenue due to forfeited deposits on transponders not returned.

Concession revenue remained fairly consistent year over year.

Operating Expenses

Operating expenses, excluding depreciation, increased \$42.8 million (12.2%) in 2016. The increased operating costs were due to an increased pension expense per GASB Statement No. 68 of \$33.0 million and increased credit card fees, equipment rental and consulting expenses.

Depreciation expense increased by 12.7% to \$370.3 million, from \$328.7 million, in 2015. The resulting net operating income for the year, \$539.4 million, decreased by \$9.8 million from the previous year.

Non-operating Revenue and Expense

Net non-operating expense increased this year (by 8.9%) from \$202.2 million in 2015 to \$220.1 million for 2016, primarily the result of increased interest and amortization of financing costs due to additional bond issues. Again, this year the Tollway received an interest rebate from the federal treasury relating to bonds which were issued as Build America Bonds. The 2016 rebate totaled \$15.1 million, substantially the same as 2015.

Management's Discussion and Analysis December 31, 2016

Statement of Changes in Net Position

		2016	2015
Revenues:		_	
Operating revenues:			
Toll revenue	\$	1,216,298,044	\$ 1,146,629,436
Toll evasion recovery		64,490,869	64,323,149
Concessions		2,253,646	2,117,517
Miscellaneous		20,240,108	15,493,528
Nonoperating revenues:			
Investment income		6,763,207	1,859,314
Revenues under intergovernmental agreements		22,293,657	79,451,042
Bond interest subsidy (Build America Bonds)		15,131,407	15,098,919
Miscellaneous		33,340	
Total revenues		1,347,504,278	1,324,972,905
Expenses		_	
Operating expenses:			
Engineering and maintenance of roadway and structures		106,920,897	98,064,006
Services and toll collection		179,818,194	160,233,841
Traffic control, safety patrol, and radio communications		58,315,004	50,307,156
Procurement, IT, finance and administration		48,533,427	42,135,110
Depreciation & Amortization		370,336,593	328,650,467
Nonoperating expenses:			
Expenses under intergovernmental agreements		22,293,657	79,451,042
Net loss on disposal of property		828,136	261,018
Miscellaneous		-	3,937,904
Interest expense and amortization of financing costs	_	241,220,736	214,946,627
Total expenses		1,028,266,644	977,987,171
Capital contributed under intergovernmental agreements	_		481,600
Increase in net position		319,237,634	347,467,334
Net position, beginning of year	_	2,192,922,497	1,845,455,163
Net position, end of year	\$_	2,512,160,131	\$ 2,192,922,497
	_		

(A Component Unit of the State of Illinois)

Management's Discussion and Analysis December 31, 2016

Changes in Net Position

Net operating income decreased in 2016 by \$9.8 million to \$539.4 million. After deducting this year's net non-operating expense of \$220.1 million, the Tollway posted an increase in net position for the year of \$319.2 million compared to \$347.5 million increase in net position for 2015, which represented a decrease of \$28.3 million. After this year's result, the Tollway's net position totaled \$2.5 billion.

Statements of Net Position

		2016	2015
ASSETS			
Current and other assets	\$	1,997,361,478	\$ 2,363,616,681
Capital assets - net		8,203,957,718	7,379,283,872
Total Assets	_	10,201,319,196	9,742,900,553
DEFERRED OUTFLOWS OF RESOURCES			
Accumulated decrease in fair value of hedging derivatives		214,573,706	273,981,681
Net loss on bond refundings		90,067,310	62,856,712
Pension related		198,416,401	101,517,012
		503,057,417	438,355,405
LIABILITIES			
Current debt outstanding		88,860,000	101,325,000
Long-term debt outstanding		6,264,818,438	6,048,812,340
Other liabilities		1,808,382,807	1,806,241,988
Total liabilities		8,162,061,245	7,956,379,328
DEFERRED INFLOWS OF RESOURCES			
Pension related		30,155,237	31,954,133
NET POSITION			
Net investment in capital assets		1,947,927,058	1,714,006,541
Restricted under trust indenture agreements		389,470,553	427,583,679
Restricted for supplemental pension benefits obligations		50,575	54,049
Unrestricted		174,711,945	51,278,228
Total Net Position	\$	2,512,160,131	\$ 2,192,922,497

Management's Discussion and Analysis December 31, 2016

Capital Assets and Debt Administration

Capital Assets

Capital assets continue to represent the largest category of Tollway assets, totaling \$8.2 billion at year-end (\$7.4 billion a year ago) comprising 76.7% of total Tollway assets and deferred outflows of resources. See the accompanying Notes to the Financial Statements - Notes 1 and 6 - for further information about capital assets.

CAPITAL ASSETS December 31, 2016 and 2015

	January 1, 2016 Net Balance	2016 Net Activity	2016 Depreciation	December 31, 2016 Net Balance
Land \$	454,898,994	\$ 28,077,350	\$ -	\$ 482,976,344
Construction in progress	1,254,798,075	(419,307,236)	-	835,490,839
Buildings	14,684,302	1,605,633	(1,058,644)	15,231,291
Infrastructure	5,549,781,371	1,482,283,056	(305,216,650)	6,726,847,777
Machinery and equipment	105,121,130	54,368,109	(16,077,772)	143,411,467
Total \$	7,379,283,872	\$ 1,147,026,912	\$ (322,353,066)	\$ 8,203,957,718

	January 1, 2015 Net Balance	2015 Net Activity	2015 Depreciation		per 31, 2015 Balance
Land \$	389,297,651	\$ 65,601,343	\$ - 5	}	454,898,994
Construction in progress	817,322,173	437,475,902	-	1	,254,798,075
Buildings	15,216,135	474,800	(1,006,633)		14,684,302
Infrastructure	4,918,650,178	939,572,256	(308,441,063)	5	,549,781,371
Machinery and equipment	94,828,678	29,049,125	(18,756,673)		105,121,130
Total \$	6,235,314,815	\$ 1,472,173,426	\$ (328,204,369)	7	,379,283,872

Long-Term Debt

At year-end 2016, total revenue bonds payable had increased by \$203.5 million (from \$6.2 billion), primarily the result of three principal payments (1998A, 1998B, and 2013B-1), one refunding (2016A refunding of 2008B) and one new money bond issuance (2016B) in 2016. All debt issues and related transactions are described more fully in Note 8.

The amount of additional senior bonds that the Tollway may issue at any time is limited by the requirement that the projected net revenues are sufficient to meet the Net Revenue Requirement, after giving effect to the debt service attributable to such additional bonds. The Net Revenue Requirement is comprised of the amount necessary to cure deficiencies, if any, in debt service accounts and debt reserve accounts established under the Trust Indenture, plus the greater of (i) the sum of Aggregate Debt Service on Senior Bonds, the Junior Bond Revenue Requirement, and the Renewal and Replacement Deposit for such period, and (ii) 1.3 times the Aggregate Debt Service on Senior Bonds for such period (all

Management's Discussion and Analysis December 31, 2016

capitalized terms as defined in the Trust Indenture). Under the terms of the Trust Indenture the revenue bond debt service coverage ratio for 2016 was 2.55.

The following table lists, as of December 31, 2016, the Tollway's bond series and the Current and Noncurrent amounts outstanding. Amounts presented in this table exclude unamortized bond premiums and deferred amounts on refunding. Additional information concerning long term debt can be found in Note 8.

		2016	
	Noncurrent	Current	Total
Revenue bonds payable:	_	_	
Issue of 2007 Series A-1	\$ 350,000,000	\$ -	\$ 350,000,000
Issue of 2007 Series A-2	350,000,000	-	350,000,000
Issue of 2008 Series A-1	383,100,000	-	383,100,000
Issue of 2008 Series A-2	95,800,000	-	95,800,000
Issue of 2009 Series A	500,000,000	-	500,000,000
Issue of 2009 Series B	280,000,000	-	280,000,000
Issue of 2010 Series A-1	279,300,000	-	279,300,000
Issue of 2013 Series A	500,000,000	-	500,000,000
Issue of 2013 Series B-1	93,305,000	88,860,000	182,165,000
Issue of 2014 Series A	378,720,000	-	378,720,000
Issue of 2014 Series B	500,000,000	-	500,000,000
Issue of 2014 Series C	400,000,000	-	400,000,000
Issue of 2014 Series D	264,555,000	-	264,555,000
Issue of 2015 Series A	400,000,000	-	400,000,000
Issue of 2015 Series B	400,000,000	-	400,000,000
Issue of 2016 Series A	333,060,000	-	333,060,000
Issue of 2016 Series B	 300,000,000	 	300,000,000
Total revenue bonds payable	\$ 5,807,840,000	\$ 88,860,000	\$ 5,896,700,000

Other Debt-Related Information

The 1998 Series B, 2007 Series A-1 and A-2, and 2008 Series A-1 and A-2 bonds were issued as variable rate bonds. In connection with the issuance of these variable rate series, the Tollway entered into ten separate variable-to-fixed interest rate exchange (swap) agreements in total notional amounts and with amortizations matching the total principal amounts and amortizations of the Tollway's three variable rate bond issues. One of the swap agreements was terminated in connection with a refunding of a portion of the 2008 Series A-2 Bonds on July 1, 2010, and two of the swap agreements were terminated in connection with an early redemption of the 1998 Series B Bonds on April 28, 2016. Seven swap agreements are outstanding as of December 31, 2016. Four swap agreements are associated with the 2007 Series A-1 and A-2 bonds, in original notional amounts totaling \$700 million, all of which are outstanding as of December 31, 2016. Three swap agreements are associated with the 2008 Series A-1 and A-2 bonds, in original notional amounts totaling \$478.9 million, all of which are outstanding as of

Management's Discussion and Analysis December 31, 2016

December 31, 2016. The Tollway utilized these swap agreements in order to hedge against rising interest rates and to reduce its borrowing rate (as compared to the borrowing rate obtainable through fixed rate bonds). The risks associated with these types of arrangements and the strategies employed by the Tollway to mitigate those risks are discussed in Note 9 of the financial statements. As of December 31, 2016, respectively, fair market value analyses of the swap agreements estimate that if the Tollway had terminated the swap contracts on that date, the Tollway would have been required to make payments, net of accrued interest, of: a total of \$134 million for the four 2007 Series A-1 and A-2 swap agreements; and a total of \$81 million for the three 2008 Series A-1 and A-2 swap agreements.

As more fully described in Note 8, as of December 31, 2016, each of the Tollway's three sub-series of 2008 Series A variable rate bonds was liquidity supported by a standby bond purchase agreement that qualified as a Liquidity Facility under the Supplemental Indenture for the Series 2008A Bonds. As more fully described in Note 8, as of December 31, 2016, each of the Tollway's six sub-series of 2007 Series A variable rate bonds was liquidity and credit supported by a letter of credit that qualified as a Credit Facility under the Supplemental Indenture for the Series 2007A Bonds. No Tollway bonds were held by providers of Liquidity or Credit Facilities in 2016.

Factors Impacting Future Operations

In 2016, the Tollway continued the work of its \$12 billion "Move Illinois" capital program. The widening and rebuilding of the Jane Addams Memorial Tollway (I-90) was completed. Land acquisition, design and construction work continued for the Elgin-O'Hare Western Access Project. One new bond series was issued in 2016 to fund capital construction. The Tollway forecasts that for the 15-year span of the "Move Illinois" Program, about 60% of the program's costs are expected to be funded by toll revenues.

Contacting the Tollway's Financial Management

This financial report is designed to provide our customers, bondholders, employees and other stakeholders with an overview of the Tollway's finances and to demonstrate the Tollway's accountability for the funds it receives and deploys. Questions concerning this report or requests for additional financial information should be directed to the Controller, Illinois State Toll Highway Authority, 2700 Ogden Avenue, Downers Grove, Illinois 60515.

(A Component Unit of the State of Illinois)
Statement of Net Position
December 31, 2016
(With Comparative Totals for 2015)

Assets	_	2016	_	2015
Current assets:				
Current unrestricted assets:	\$	156,759,167	\$	228 606 262
Cash and cash equivalents Accounts receivable, less allowance for doubtful accounts of \$47,195,416		17,574,197	Ф	238,606,262 14,181,437
Intergovernmental receivables		30,805,629		33,282,390
Accrued interest receivable		2,422		1,674
Risk management reserved cash and cash equivalents		16,925,345		18,192,303
Investments		874,107,250		699,601,768
Prepaid expenses		, ,		
Total current unrestricted assets	-	1,719,350		1,579,926 1,005,445,760
Current restricted assets:	-	1,077,073,300		1,003,443,700
Cash and cash equivalents - debt service		129,389,157		183,467,919
Cash and cash equivalents – I-PASS accounts		177,917,639		174,903,373
Prepaid expenses restricted for debt service		141,818		177,032
Accrued interest receivable		714,884		321,906
Supplemental pension benefits assets		32,128		32,122
Total current restricted assets	-	308,195,626		358,902,352
Total current assets	-	1,406,088,986		1,364,348,112
Noncurrent unrestricted assets: Capital assets:	=	1,100,000,700		1,501,510,112
Land, improvements and construction in progress		1,318,467,182		1,709,697,069
Other capital assets, net of accumulated depreciation		6,885,490,536		5,669,586,803
Total capital assets	_	8,203,957,718		7,379,283,872
Other noncurrent unrestricted assets:				
Intergovernmental receivable less current portion		217,997,002		222,856,244
Prepaid expenses less current portion		1,569,541		94,920
Total noncurrent unrestricted assets	-	219,566,543		222,951,164
Noncurrent restricted assets:	-			
Cash and cash equivalents - debt reserve		46,459,331		178,687,472
Investments - debt reserve		320,000,000		170,000,000
Prepaid expenses - debt reserve		3,310,345		3,517,242
Prepaid expenses - debt service - less current portion		1,843,635		1,985,452
Supplemental pension benefits assets Cash and cash equivalents - construction		92,639		123,941 422,003,298
Total noncurrent restricted assets	-	371,705,950		776,317,405
Total assets	-	10,201,319,196		9,742,900,553
Deferred Outflows of Resources	-			· · · · · · · · · · · · · · · · · · ·
Accumulated decrease in fair value of hedging derivatives		214,573,706		273,981,681
Net loss on bond refundings		90,067,310		62,856,712
Deferred outflows of resources - pension related		198,416,401		101,517,012
Total deferred outflows of resources	\$	503,057,417	\$	438,355,405

See accompanying notes to the financial statements.

(A Component Unit of the State of Illinois)
Statement of Net Position
December 31, 2016
(With Comparative Totals for 2015)

Liabilities and Net Position	_	2016	 2015
Liabilities: Current liabilities			
Payable from unrestricted current assets:			
Accounts payable	\$	18,948,176	\$ 53,898,570
Accrued liabilities		170,843,516	221,769,427
Accrued compensated absences		6,500,000	6,100,000
Intergovernmental agreement payable		105,269,961	104,457,859
Risk management claims payable		6,737,844	7,770,609
Deposits and retainage		68,182,628	95,193,672
Unearned revenue, net of accumulated amortization of \$1,914,046	_	1,481,171	 1,018,222
Total current liabilities payable from unrestricted			
current assets	_	377,963,296	 490,208,359
Payable from current restricted assets:			
Supplemental pension benefit obligation		27,821	27,822
Current portion of revenue bonds payable		88,860,000	101,325,000
Accrued interest payable		112,388,616	104,893,618
Deposits and unearned revenue – I-PASS accounts	_	177,917,639	 174,903,373
Total current liabilities payable from current restricted			
assets	-	379,194,076	 381,149,813
Total current liabilities	_	757,157,372	 871,358,172
Noncurrent liabilities:			
Revenue bonds payable, less current portion		6,264,818,438	6,048,812,340
Accrued compensated absences		3,295,969	3,459,353
Risk management claims payable		10,572,063	10,889,098
Supplemental penion benefit obligation, less current portion		46,371	74,192
Net pension liability		900,824,457	735,523,053
Derivative instrument liability		214,573,706	273,981,681
Unearned revenue, less accumulated amortization of \$24,685,320	_	10,772,869	 12,281,439
Total noncurrent liabilities	-	7,404,903,873	 7,085,021,156
Total liabilities	_	8,162,061,245	 7,956,379,328
Deferred Inflows of Resources			
Deferred inflows of resources - pension related	_	30,155,237	 31,954,133
Net Position			
Net position:			
Net investment in capital assets		1,947,927,058	1,714,006,541
Restricted under trust indenture agreements		389,470,553	427,583,679
Restricted for supplemental pension benefits obligations		50,575	54,049
Unrestricted		174,711,945	51,278,228
Total net position	\$	2,512,160,131	\$ 2,192,922,497

See accompanying notes to the financial statements.

(A Component Unit of the State of Illinois)
Statement of Revenues, Expenses and Changes in Net Position
Year ended December 31, 2016
(With Comparative Totals for the year ended December 31, 2015)

Operating revenues:	2016	2015
Toll revenue \$	1,216,298,044 \$	1,146,629,436
Toll evasion recovery	64,490,869	64,323,149
Concessions	2,253,646	2,117,517
Miscellaneous	20,240,108	15,493,528
Total operating revenues	1,303,282,667	1,228,563,630
Operating expenses:		
Engineering and maintenance of roadway and structures	106,920,897	98,064,006
Services and toll collection	179,818,194	160,233,841
Traffic control, safety patrol and radio communications	58,315,004	50,307,156
Procurement, IT, finance, and administration	48,533,427	42,135,110
Depreciation and amortization	370,336,593	328,650,467
Total operating expenses	763,924,115	679,390,580
Operating income	539,358,552	549,173,050
Nonoperating revenues (expenses):		
Revenues under intergovernmental agreements	22,293,657	79,451,042
Expenses under intergovernmental agreements	(22,293,657)	(79,451,042)
Net loss on disposal of property	(828,136)	(261,018)
Interest expense and amortization of financing costs	(241,220,736)	(214,946,627)
Bond interest subsidy (Build America Bonds)	15,131,407	15,098,919
Miscellaneous revenue	33,340	(3,937,904)
Investment income	6,763,207	1,859,314
Total nonoperating revenues (expenses), net	(220,120,918)	(202,187,316)
Income before other revenues, expenses, gains, losses, and transfers	319,237,634	346,985,734
Capital contribution under intergovernmental agreements		481,600
Change in net position	319,237,634	347,467,334
Net position, beginning of year	2,192,922,497	1,845,455,163
Net position, end of year \$	2,512,160,131 \$	2,192,922,497

See accompanying notes to the financial statements.

(A Component Unit of the State of Illinois)

Statement of Cash Flows

Year ended December 31, 2016

(With Comparative Totals for the year ended December 31, 2015)

Cash flows from operating activities:		2016		2015
Cash received from sales and services	\$	1,294,488,210	\$	1,227,720,342
Cash payments to suppliers		(160,417,369)		(133,097,689)
Cash payments to employees		(168,499,744)		(169,215,755)
Net cash provided by operating activities		965,571,097		925,406,898
Cash flows from capital and related financing activities:				
Acquisition and construction of capital assets		(1,286,312,235)		(1,467,516,490)
Cash received from other governments for capital assets		34,212,267		8,925,049
Cash paid for intergovernmental services		(2,700,027)		(2,648,386)
Proceeds from sale of property		699,276		238,151
Bond proceeds		711,717,366		886,864,261
Principal paid on revenue bonds		(170,525,000)		(97,795,000)
Defeased bonds		(350,000,000)		_
Bond subsidy (Build America Bonds)		15,131,407		15,098,919
Interest expense and issuance costs paid on revenue bonds		(286,436,614)		(246,651,010)
Net cash used in capital and related financing activities		(1,334,213,560)		(903,484,506)
Cash flows from investing activities:				
Proceeds from sales and maturities of investments		262,511,400		55,800,000
Purchase of investments		(1,286,618,653)		_
Interest on investments		4,706,661	_	1,801,955
Net cash provided by investing activities		(1,019,400,592)	_	57,601,955
Net increase in cash and cash equivalents		(1,388,043,055)		79,524,347
Cash and cash equivalents at beginning of year		1,915,618,458		1,836,094,111
Cash and cash equivalents at end of year	\$	527,575,403	\$	1,915,618,458
Reconciliation of cash and cash equivalents:				
Cash and cash equivalents	\$	156,759,164	\$	938,208,030
Risk management reserved cash and cash equivalents		16,925,345		18,192,303
Cash and cash equivalents restricted for debt service and debt reserve		175,848,488		362,155,391
Cash and cash equivalents restricted for construction		_		422,003,298
Cash and cash equivalents – I-PASS accounts		177,917,639		174,903,373
Supplemental pension benefit assets		124,767		156,063
Total cash and cash equivalents at end of year	\$	527,575,403	\$.	1,915,618,458
Non-cash investing and financing activities:	\$	_	\$	481.600
Land contribution	Ψ:		= =	101,000
Land Conditional				

See accompanying notes to the financial statements.

(A Component Unit of the State of Illinois)
Statement of Cash Flows
Year ended December 31, 2016

(With Comparative Totals for the year ended December 31, 2015)

Reconciliation of operating income to net cash provided by operating activities:	-	2016	_	2015
Operating income Adjustments to reconcile operating income to net cash provided by operating activities:	\$	539,358,552	\$	549,173,050
Depreciation and amortization		370,336,593		328,650,467
Provision for bad debt		8,676,014		8,567,107
Amortization of unearned revenue		(1,782,921)		(1,767,787)
Miscellaneous revenue		-		344,740
Pension changes		66,603,118		32,710,851
Effects of changes in operating assets and liabilities:				
(Increase) in accounts receivable		(15,773,052)		(9,128,944)
(Increase) in intergovernmental receivables		(1,814,118)		(5,144,212)
(Increase) in prepaid expenses		(1,942,821)		153,079
(Decrease) in accounts payable		(2,044,996)		1,290,369
Increase in accrued liabilities		958,367		13,102,599
Increase in accrued compensated absences		236,616		(489,729)
Decrease in supplemental pension obligation		(27,822)		(27,822)
Increase in intergovernmental agreement payable		721,531		2,288,857
Increase in deposits - I-PASS		3,014,266		6,585,356
Increase in unearned revenue		333,643		184,001
Decrease in risk management claims payable	_	(1,281,873)	_	(1,085,084)
Net cash provided by operating activities	\$	965,571,097	\$	925,406,898

See accompanying notes to the financial statements.

(A Component Unit of the State of Illinois)

Notes to the Financial Statements December 31, 2016

(1) Summary of Significant Accounting Policies

The accounting policies and financial reporting practices of the Illinois State Toll Highway Authority (the Tollway), a component unit of the State of Illinois, conform to U.S. generally accepted accounting principles (GAAP), as promulgated by the Governmental Accounting Standards Board (GASB).

(a) Financial Reporting Entity

The Illinois State Toll Highway Authority, a component unit of the State of Illinois, was created by an Act of the General Assembly of the State of Illinois – the Toll Highway Act – for the purpose of constructing, operating, regulating, and maintaining a toll highway or a system of toll highways and, in connection with the financing of such projects, is authorized to issue revenue bonds which shall be retired from revenues derived from the operation of the Tollway. Under the provisions of the Act, no bond issue of the Tollway, or any interest thereon, is an obligation of the State of Illinois. In addition, the Tollway is empowered to issue refunding bonds for the purpose of refunding any revenue bonds issued under the provisions of the Act, which are then outstanding.

The enabling legislation empowers the Tollway's Board of Directors with duties and responsibilities which include, but are not limited to, the ability to approve and modify the Tollway's budget, the ability to approve and modify toll rates and fees charged for use of the system, the ability to employ and discharge employees as necessary in the judgment of the Tollway, and the ability to acquire, own, use, hire, lease, operate, and dispose of personal property, real property, and any interest therein.

Component units are separate legal entities for which the primary government is legally accountable. The Tollway is a component unit of the State of Illinois for financial reporting purposes because exclusion would cause the State's financial statements to be incomplete. The governing body of the Tollway is an 11 member Board of Directors of which nine members are appointed by the Governor of Illinois with the advice and consent of the Illinois Senate. The Governor and the Secretary of the Illinois Department of Transportation are also members of the Tollway's Board of Directors. These financial statements are included in the State's comprehensive annual financial report and the State's separately issued basic financial statements. The Tollway itself does not have any component units.

(b) Basis of Accounting

The Tollway accounts for its operations and financings in a manner similar to private business enterprises; the intent is that costs of providing goods or services to the general public on a continuing basis be financed or recovered primarily through user charges.

Accordingly, the Tollway is accounted for as a proprietary fund (enterprise fund) using the flow of economic resources measurement focus and the accrual basis of accounting. Under this measurement focus, all assets and all liabilities associated with the Tollway's operations are included in the Statement of Net Position. Revenue is recognized in the period in which it is earned and expenses are recognized in the period in which incurred.

(A Component Unit of the State of Illinois)

Notes to the Financial Statements December 31, 2016

Non-exchange transactions, in which the Tollway receives value without directly giving equal value in return, include fines for toll evasion.

(c) Cash Equivalents

With the exception of \$52 million in locally held funds and cash on hand at December 31, 2016, all cash and investments are held for the Tollway either by the Illinois State Treasurer (the Treasurer) as custodian or by the bond trustee under the Tollway's Trust Indenture.

For purposes of the Statement of Cash Flows, the Tollway considers all highly liquid investments, including assets with a maturity of three months or less when purchased, repurchase agreements and investments held on its behalf by the Treasurer to be cash equivalents, as these investments are available upon demand.

(d) Investments

The Tollway reports investments at fair value in its Statement of Net Position with the corresponding changes in fair value being recognized as an increase or decrease to non-operating revenue in the Statement of Revenues, Expenses and Changes in Net Position. All investments are held for the Tollway either by the Treasurer as custodian or by the bond trustee under the Tollway's Trust Indenture.

The primary objectives in the investment of Tollway funds is to ensure the safety of principal, while managing liquidity to meet the financial obligations of the Tollway, and to provide the highest investment return using authorized instruments.

All investments in U.S. Treasury and agency issues owned by the Tollway are reported at fair value. Fair value for the investments in Illinois Funds (a state-operated money market fund, sponsored by the Treasurer in accordance with Illinois state law that is rated AAAm by Standard & Poor's rating agency) is equal to the value of the pool shares. Other funds held for the Tollway by the Treasurer are invested in U.S. Treasury and agency issues at the direction of the Tollway and in repurchase agreements which are recorded at face value which approximates fair value. State statute requires that all investments comply with the Illinois Public Funds Investment Act.

The Trust Indenture, as amended, under which the Tollway's revenue bonds were issued, authorizes the Tollway to invest in U.S. Treasury and agency issues, money market funds comprised of U.S. Treasury and agency issues, repurchase agreements thereon, time deposits, and certificates of deposit. All funds held by the Tollway's bond trustee were held in compliance with these restrictions for the year ended December 31, 2016.

(e) Accounts Receivable

The Tollway's accounts receivable consist of various toll charges and amounts due from individuals and commercial, governmental and other entities. A provision for doubtful accounts has been recorded for the estimated amount of uncollectible accounts.

(A Component Unit of the State of Illinois)

Notes to the Financial Statements December 31, 2016

(f) Prepaid Expenses and Inventory

Certain payments made to vendors reflect costs applicable to future accounting periods and are recorded as prepaid expenses. The Tollway's inventory items consist mostly of consumable supplies that are quickly turned over and therefore the payments for such are directly expensed.

(g) Noncurrent Cash and Investments

Cash and investments that are externally restricted for sinking or reserve funds for the purchase or construction of capital or other noncurrent assets are classified as noncurrent assets in the Statement of Net Position.

(h) Capital Assets

Capital assets include the historical cost of land and improvements, easements, roadway and transportation structures (infrastructure), buildings and related improvements, software and equipment, with a cost exceeding \$5,000. (Projects whose individual components are less than \$5,000 but in its entirety are greater than \$5,000 may be capitalized at the discretion of the Tollway). Most expenses for the maintenance and repairs to the roadway and transportation structures, buildings, and related improvements are charged to operations when incurred. All expenses for land, buildings, infrastructure, and construction in progress that increase the value or productive capacities of assets are capitalized. The Tollway capitalizes interest related to construction in progress. Capital assets are depreciated using the straight line method of depreciation over the asset's useful life, as follows:

Building 20 Years
Infrastructure 5 to 40 Years
Machinery, equipment and software 3 to 20 Years

(i) Accounting for Leases

The Tollway makes a distinction between 1) capital leases that effectively transfer from the lessor to the lessee substantially all the risks and benefits incidental to ownership of the leased assets and 2) operating leases under which the lessor effectively retains all such risks and benefits. The Tollway currently is not a party to any capital leases.

Operating leases are accounted for as an operating revenue or expense, depending on whether the Tollway is the lessor or lessee.

(j) Long-Term Accounts Receivable

In the course of business the Tollway may enter into contracts with various parties that call for payments to the Tollway to be made at a date more than one year in the future. These receivables are classified as long-term. See Note 7.

(A Component Unit of the State of Illinois)

Notes to the Financial Statements December 31, 2016

(k) Debt Refunding

In accordance with GASB 65, *Items Previously Reported as Assets and Liabilities*, the difference between the reacquisition price and the net carrying amount of the old debt is reported as a deferred outflow or inflow of resources and recognized as a component of interest expense systematically over the remaining life of the old debt or the life of the new debt, whichever is shorter.

(1) Unearned Revenue

The Tollway recognizes revenue when earned. Amounts received in advance of the periods in which related services are rendered are recorded as an unearned revenue liability in the Statement of Net Position.

(m) Retirement Costs

Substantially all of the Tollway's employees participate in the State Employee Retirement System (SERS), a single-employer, public employee defined benefit pension plan of the State of Illinois, as more fully described in Note 12.

In accordance with the Tollway's adoption of GASB Statement No. 68, Accounting and Financial Reporting for Pension - an amendment of GASB Statement No. 27, and GASB Statement No. 71, Pension Transition for Contributions Made Subsequent to the Measurement Date - an amendment of GASB Statement No. 68, the net pension liability, deferred outflows of resources, deferred inflows of resources and pension expense have been recognized in the Tollway's financial statements.

The net pension liability is calculated as the difference between the actuarially calculated value of the projected benefit payments attributed to past periods of service and the plan's fiduciary net position. The total pension expense is comprised of the service cost or actuarial present value of projected benefit payments attributed to the valuation year, interest on the total pension liability, plan administrative expenses, current year benefit changes, and other changes in plan fiduciary net position less employee contributions and projected earnings on plan investments.

Additionally, the total pension expense includes the annual recognition of outflows and inflows of resources due to pension assets and liabilities.

For purposes of measuring the net pension liability, deferred outflows of resources, deferred inflows of resources, expense and expenditures associated with the Tollway's contribution requirements, information about the fiduciary net position of the plan and additions to/deductions from the plan's fiduciary net position have been determined on the same basis as they are reported within the separately issued plan financial statements. For this purpose, benefit payments (including refunds of employee contributions) are recognized when due and payable in accordance with the terms of the plan. Investments are reported at fair value.

(A Component Unit of the State of Illinois)

Notes to the Financial Statements December 31, 2016

(n) Adoption of New Accounting Pronouncements

Effective for the year ended December 31, 2016, the Tollway implemented GASB Statement No. 72, *Fair Value Measurement and Application*. This statement establishes principles for measuring and reporting assets and liabilities measured at fair value and requires certain additional disclosures, which are reported in Note 2. There was no impact on the Tollway's net position as a result of implementing GASB Statement No. 72.

(o) Swap Agreements

In accordance with GASB Statement No. 53, *Accounting and Financial Reporting for Derivative Instruments*, the Tollway records changes in fair values of the hedging derivative instruments (swaps) as deferred outflows of resources or deferred inflows of resources in the Statement of Net Position.

(p) Net Position

The Statement of Net Position presents the Tollway's assets and liabilities with the difference reported in three categories:

Net investment in capital assets consists of capital assets, net of accumulated depreciation and reduced by outstanding balances for revenue bonds and other debt that is attributable to the acquisition, construction, or improvement of those assets.

Restricted Net Position results when constraints placed on net position use are either externally imposed by creditors, grantors, contributors, and the like, or imposed by law through constitutional provisions or enabling legislation.

Unrestricted Net Position consists of net positions that do not meet the criteria of the two preceding categories.

At December 31, 2016, restrictions on net positions consisted of:

Restricted for Supplemental Pension Obligation reflects monies set aside for a retirement plan established in 1990 and suspended in 1994.

Restricted under Trust Indenture Agreements reflects restrictions imposed by the Tollway's Master Trust Indenture Agreements.

(q) Toll Revenue

Toll Revenue is recognized in the month in which the transaction occurs. The fines attributed to toll evasion recovery are recorded as revenue when received in cash. Both tolls and fines recovered under the evasion recovery enforcement system are recorded as toll evasion recovery revenue.

(A Component Unit of the State of Illinois)

Notes to the Financial Statements
December 31, 2016

(r) Classification of Operating Revenues and Expenses

The Tollway's operating revenues and expenses consist of revenues earned and expenses incurred relating to the operation and maintenance of its tollway system, including the Tollway's allocated share of SERS' net pension liability pursuant to GASB 68. All other revenues and expenses are reported as nonoperating revenues and expenses or as special items.

Toll evasion revenue is shown net of bad debt expense; concession revenue includes only oasis revenue.

The majority of the Tollway's expenses are exchange transactions, which GASB defines as operating expenses for financial statement presentation purposes. Nonoperating expenses include transfers under intergovernmental agreements and capital financing costs.

Employee benefits and retirement costs have been allocated to functional expense categories within in these statements on the basis of gross payroll for each category of functional expense.

(s) Risk Management

The Tollway has self-insured risk retention programs with stop-loss limits for current employee group health and self-insured reserves for workers' compensation claims and has provided accruals for estimated losses arising from such claims.

(t) Use of Estimates in Preparing Financial Statements

The preparation of financial statements in conformity with U.S. generally accepted accounting principles requires management to make estimates and assumptions that affect the reported amounts of assets and liabilities and disclosure of contingent assets and liabilities at the date of the financial statements and the reported amounts of revenues and expenses during the reporting period. Actual results could differ from those estimates.

(u) Reclassifications

Certain amounts presented in the 2015 financial statements have been reclassified to conform to the 2016 presentation.

(2) Cash and Investments

(a) Custodial Credit Risk -Deposits

Custodial credit risk is the risk that an institution holding Tollway deposits may fail and expose the Tollway to a loss if the Tollway's deposits were not returned upon maturity or demand. State law (30 ILCS 230/2C) requires that all deposits of public funds be covered by

(A Component Unit of the State of Illinois)

Notes to the Financial Statements
December 31, 2016

FDIC insurance or eligible collateral. The Tollway has no policy that would further limit the requirements under state law. As of December 31, 2016, the Tollway's deposits were not exposed to custodial credit risk.

(b) Schedule of Investments

As of December 31, 2016, the Tollway had the following investments and maturities:

		Investment Maturi	ities (in years)
	Fair Value	Less	
Investment Type	or Amortized Cost	Than 1	1 - 5
Repurchase agreements \$	119,000,000 \$	119,000,000 \$	_
Money market funds*	175,848,487	175,848,487	-
U.S. Treasury - SLGS	320,000,000	175,000,000	145,000,000
Federal Home Loan Bank	224,820,750	224,820,750	-
Federal Home Loan Mortgage Corp	599,387,500	599,387,500	-
Federal National Mortgage Association	49,899,000	49,899,000	-
Illinois Funds Money Market *	192,469,772	192,469,772	-
5	\$ 1,681,425,509 \$	1,536,425,509 \$	145,000,000

^{*} Weighted average maturity is less than one year.

For purposes of the Statement of Net Position, the repurchase agreements, money market funds and Illinois Funds are classified as cash equivalents.

The Tollway categorizes its fair value measurements within the fair value hierarchy established by generally accepted accounting principles. The hierarchy is based on the valuation inputs used to measure the fair value of the asset. Level 1 inputs are quoted prices in active markets; Level 2 inputs are significant other observable inputs; Level 3 inputs are significant unobservable inputs.

The Tollway has the following recurring fair value measurements as of December 31, 2016:

• Federal Home Loan Bank, Federal Home Loan Mortgage Corp., and Federal National Mortgage Association investments of \$874,107,250 are valued using quoted market prices (Level 1 inputs).

Repurchase agreements, money market funds and Illinois funds are measured at amortized cost.

(A Component Unit of the State of Illinois)

Notes to the Financial Statements December 31, 2016

(c) Interest Rate Risk

Interest rate risk is the risk that the fair value of investments will decrease as a result of an increase in interest rates. As a means of limiting its exposure to fair value losses from rising interest rates, and as a means of managing liquidity, the Tollway's investment policy requires that the majority of Tollway funds be invested in instruments with maturities of less than one year. No investment is to exceed a ten-year maturity.

(d) Credit and Concentration Risks

Credit risk is the risk that the Tollway will not recover its investments due to the inability of the issuer to fulfill its obligation. The Tollway's investment policy limits investment of Tollway funds to: securities guaranteed by the United States government; obligations of agencies and instrumentalities of the United States; interest-bearing savings accounts, certificates of deposit, or bank time deposits with institutions which meet specified capitalization requirements; money market mutual funds registered under the Investment Company Act of 1940; the Illinois Funds; and repurchase agreements of government securities as defined in the Government Securities Act of 1986. Investment policy further requires that the investment portfolio be diversified, as necessary to reduce the risk of loss in terms of specific maturity, specific issuer, or specific class of securities. Final maturities are limited to ten years; the majority of Tollway funds should be invested in maturities of less than one year. The Tollway was in compliance with these policies during 2016.

The Tollway's investments in debt securities (or the securities underlying the repurchase agreements) were rated by Moody's and Standard & Poor's as follows for the year ended December 31, 2016:

	2016 (Moody's/S&P)				
		Fair Value			
Investment Type	or A	Amortized Cost	Rating		
Repurchase agreements	\$	119,000,000	Aaa/AA+u		
Money market funds		175,848,487	Aaa-mf/AAAm		
US Treasury-SLGS		320,000,000	Aaa/AA+u		
Federal Home Loan Bank		224,820,750	Aaa/AA+		
Federal Home Loan Mortgage Corp		599,387,500	Aaa/AA+		
Federal National Mortgage Association		49,899,000	Aaa/AA+		
Illinois Funds Money Market		192,469,772	N/R/AAAm		

(A Component Unit of the State of Illinois)

Notes to the Financial Statements December 31, 2016

(3) Accounts Receivable

The Tollway's accounts receivable consist of various toll charges and other amounts due from individuals and commercial and other entities. A provision for doubtful accounts has been recorded for estimated uncollectible amounts. As of December 31, 2016, the Tollway's accounts receivable balance consists of the following:

	Gross accounts receivables			Allowance for abtful accounts	Net accounts receivable		
		receivables	uot	ibtiui accounts		receivable	
Tolls	\$	14,755,592	\$	(2,974,582)	\$	11,781,010	
Toll evasion recovery		45,595,346		(40,764,545)		4,830,801	
Oases receivables		124,501		-		124,501	
Damage claims/emergency services		296,191		(275,157)		21,034	
Over dimension vehicle permit		124,931		(38,291)		86,640	
Fiber optic agreements		1,479,729		(1,010,599)		469,130	
Other		2,393,323		(2,132,242)		261,081	
Total non-governmental receivables		64,769,613		(47,195,416)		17,574,197	
Various local and municipal government		81,838,548		-		81,838,548	
E-Z Pass Agency Group		18,044,581		-		18,044,581	
Other agencies of the state of Illinois		148,919,502				148,919,502	
Total intergovernmental receivables		248,802,631				248,802,631	
Total receivables	\$	313,572,244	\$	(47,195,416)	\$	266,376,828	

(4) Prepaid Expenses

In the normal course of business the Tollway pays for services that will be consumed beyond the current year. These are established as prepaid expenses. As of December 31, 2016, the Tollway has \$8.6 million in prepaid expenses. These are categorized as both current and noncurrent.

(A Component Unit of the State of Illinois)

Notes to the Financial Statements December 31, 2016

(5) Leases Receivable

During 2002, the Tollway, as lessor, entered into two 25-year lease agreements for the oasis system (a retail lease and a fuel lease). Under the terms of each lease, the lessee is financially responsible for rebuilding and renovating the oasis structures. At the end of each lease, ownership of the improvements reverts to the Tollway. In the retail lease, the lessee is responsible for the payment of all expenses associated with administration and operation of the facilities including the securing of tenants. In the fuel lease, the lessee is responsible for the operation of the service station and car wash facilities.

In order to rebuild and widen the Jane Addams Tollway, it was necessary to remove the over-the-road building at the Des Plaines oasis. Accordingly, effective April 1, 2014, the retail lease was amended to revise the annual rent downward to reflect the closure of the Des Plaines site over-the-road facility.

The fuel lease agreement requires the parties to complete a remediation program to ensure that the oasis system is in compliance with current environmental laws, and that compliance continues for the term of the lease. The Tollway is solely responsible for the remediation program up until the lease commencement date until it has received "No Further Remediation" (NFR) letters from the Illinois Environmental Protection Agency (IEPA). The IEPA issues the letters along with approval for reimbursement of approved expenses from the LUST (Leaking Underground Storage Tank) Fund established by Congress. Remediation work has been completed at all oasis sites. NFR letters have been received by the Tollway for all remediation sites that are the responsibility of the Tollway, except for the Lincoln Oasis North and South locations. The Tollway believes that the remaining NFR letters will be issued without further material remediation costs being incurred.

The future minimum lease payments receivable under these agreements as of December 31, 2016 are as follows:

Year Ended December 31	_	Retail Lease F		Fuel Lease	_T	Total Leases		
2017	\$	728,571	\$	900,250	\$	1,628,821		
2018		728,571		900,250		1,628,821		
2019		728,571		900,250		1,628,821		
2020		728,571		900,250		1,628,821		
2021		728,571		900,250		1,628,821		
Thereafter		3,885,712		4,801,333		8,687,045		
	\$	7,528,567	\$	9,302,583	\$	16,831,150		

The future minimum leases receivable do not include contingent rents that may be owed under these leases should the lessees generate revenues in excess of specific target amounts. The future minimum lease amounts above will be treated as revenue in the year they are earned.

(A Component Unit of the State of Illinois)

Notes to the Financial Statements December 31, 2016

(6) Capital Assets

Changes in capital assets for the year ended December 31, 2016 are as follows:

	Balance		Additions and		Deletions and		Balance
	January 1		transfers in		transfers out		December 31
Nondepreciable capital assets:							
Land and improvements \$	454,898,994	\$	28,805,522	\$	(728,173)	\$	482,976,343
Construction in progress	1,254,798,075		1,015,058,446		(1,434,365,682)		835,490,839
Total nondepreciable capital assets	1,709,697,069		1,043,863,968		(1,435,093,855)		1,318,467,182
Depreciable capital assets							
Buildings	56,710,416		1,605,633		-		58,316,049
Infrastructure	8,199,767,035		1,520,614,248		(38,331,192)		9,682,050,091
Machinery and equipment	281,200,272		65,038,682		(10,670,573)	_	335,568,381
Total depreciable capital assets	8,537,677,723		1,587,258,563		(49,001,765)		10,075,934,521
Less accumulated depreciation							
Buildings	(42,026,114)		(1,058,644)		-		(43,084,758)
Infrastructure	(2,649,985,664)		(343,547,841)		38,331,192		(2,955,202,313)
Machinery and equipment	(176,079,142)		(25,083,333)		9,005,561		(192,156,914)
Total accumulated depreciation_	(2,868,090,920)		(369,689,818)		47,336,753		(3,190,443,985)
Total depreciable assets, net	5,669,586,803		1,217,568,745		(1,665,012)		6,885,490,536
Total capital assets, net <u>\$</u>	7,379,283,872	\$	2,261,432,713	\$	(1,436,758,867)	\$_	8,203,957,718

(7) Long-Term Accounts Receivable

As of December 31, 2016, long-term accounts receivable consisted of the following:

Northwest Suburban Municipal Joint Action Water Agency (NSMJAWA) 69,115,000
Illinois Department of Transportation 148,882,002
\$\frac{148,882,002}{217,997,002}\$

(A Component Unit of the State of Illinois)

Notes to the Financial Statements December 31, 2016

(8) Revenue Bonds Payable

Changes in revenue bonds payable for the year ended December 31, 2016 are as follows:

									Amounts
		Balance						Balance	due within
		January 1*		Additions		Deletions		December 31	one year**
1998 Series A	\$	12,200,000	\$	-	\$	(12,200,000)	\$	- \$	-
1998 Series B		123,100,000		-		(123,100,000)		-	-
2007 Series A-1 & A-2		700,000,000		-		-		700,000,000	-
2008 Series A-1 & A-2		478,900,000		-		-		478,900,000	-
2008 Series B		350,000,000		-		(350,000,000)		-	-
2009 Series A		500,000,000		-		-		500,000,000	-
2009 Series B		280,000,000		-		-		280,000,000	-
2010 Series A-1		279,300,000		-		-		279,300,000	-
2013 Series A		500,000,000		-		-		500,000,000	-
2013 Series B-1		217,390,000		-		(35,225,000)		182,165,000	88,860,000
2014 Series A		378,720,000		-		-		378,720,000	-
2014 Series B		500,000,000		-		-		500,000,000	-
2014 Series C		400,000,000		-		-		400,000,000	-
2014 Series D		264,555,000		-		-		264,555,000	-
2015 Series A		400,000,000		-		-		400,000,000	-
2015 Series B		400,000,000		-		-		400,000,000	-
2016 Series A		-		333,060,000		-		333,060,000	-
2016 Series B		-		300,000,000		-		300,000,000	-
Totals	\$	5,784,165,000	\$	633,060,000	\$	(520,525,000)	\$	5,896,700,000 \$	88,860,000
Unamortized bond premium		365,972,340		116,799,763		(25,793,665)		456,978,438	
Current portion of revenue									
bonds payable	_	(101,325,000)		(88,860,000)	_	101,325,000	_	(88,860,000)	
Revenue bonds payable, net									
of current portion	\$_	6,048,812,340	\$_	660,999,763	\$	(444,993,665)	\$_	6,264,818,438	

^{*} The January 1, 2016 balances are before any payments of principal due on January 1, 2016.

Principal amounts either due within one year or for which required third-party liquidity is expiring within one year and was not renewed prior to report issuance date. As of December 31, 2016, there was no principal outstanding for which required third-party liquidity was expiring within one year and was not renewed prior to report issuance.

(A Component Unit of the State of Illinois)

Notes to the Financial Statements
December 31, 2016

(a) Series 1998B Bonds

On December 30, 1998, the Tollway issued \$123,100,000 of Toll Highway Refunding Revenue Bonds, 1998 Series B (Variable Rate). The bonds refunded a portion of the Tollway's 1992 Series A Bonds and funded costs of issuance. The bonds were initially issued as weekly mode variable rate bonds and were in a weekly mode during the entire portion of 2016 in which the bonds were outstanding. While in the weekly mode the bonds were subject to optional redemption by the Tollway. On April 28, 2016, the Tollway redeemed in full the \$69,200,000 principal amount of the bonds then outstanding, in advance of their January 1, 2017 scheduled maturity, at a price equal to such principal amount plus accrued interest. The purpose of the redemption was to produce savings and to reduce risks associated with third-party agreements related to the bonds. In connection with the redemption, the Tollway terminated the two variable-to-fixed interest rate exchange (swap) agreements associated with the 1998 Series B bonds. The Tollway made termination payments totaling \$1,918,425 from funds on hand in connection with the swap terminations.

(b) Series 2007A Bonds

On November 1, 2007, the Tollway issued \$700,000,000 of Toll Highway Variable Rate Senior Priority Revenue Bonds (2007 Series A-1 and Series A-2). This issuance was the third bond sale utilized to finance capital projects in the Congestion-Relief Program. The bonds also financed a deposit to the Debt Reserve Account and costs of issuance. The bonds were sold at par and initially issued in a weekly mode and remained in a weekly mode through fiscal year end 2016. Interest rates on the bonds are set pursuant to the terms of a remarketing agreement. While in the weekly mode, the bonds are subject to optional redemption by the Tollway. While in the weekly mode, the bonds are subject to bondholder tender for purchase. Any such bonds tendered for purchase are remarketed pursuant to the terms of a remarketing agreement. Funding for any bonds tendered for purchase that failed to be remarketed was available, under certain circumstances, from a Liquidity Facility in the form of a Standby Bond Purchase Agreement provided by Dexia Credit Local, New York Branch, through March 18, 2011, the effective expiration date of that Standby Bond Purchase Agreement. On March 18, 2011, the 2007 Series A Bonds were mandatorily tendered and, on the same day, subsequently remarketed as six separate sub-series, each sub-series secured by a direct-pay letter of credit that qualified as a Substitute Credit Facility under the Supplemental Indenture for the 2007 Series A Bonds. The final maturity of each of the sub-series of bonds is July 1, 2030. The following provides additional information regarding each of those sub-series, and their respective letters of credit as of December 31, 2016.

(A Component Unit of the State of Illinois)

Notes to the Financial Statements
December 31, 2016

(c) Series 2007A-1a Bonds

On March 18, 2011 the Tollway remarketed \$175,000,000 of the 2007 Series A-1 Bonds as 2007 Series A-1a (the "Series 2007A-1a Bonds"). While in the weekly mode, the Series 2007A-1a Bonds are secured by a direct-pay letter of credit from Citibank, N.A. pursuant to the terms of the Letter of Credit Reimbursement Agreement dated as of March 1, 2011 between the Tollway and such bank (the "2007A-1a Credit Facility"). The 2007A-1a Credit Facility provides up to \$175,000,000 for payment of principal and up to \$3,595,891 for payment of interest (equivalent to 50 days' accrued interest at 15%), including for the purpose of paying the principal and interest portions of the purchase price of any bonds tendered and not remarketed. To the extent the 2007A-1a Credit Facility is utilized to purchase bonds tendered and not remarketed, and such bonds continue to fail to be remarketed, then such bonds are required to be repaid by the Authority thirteen months after the termination date of the 2007A-1a Credit Facility. The cost of the 2007A-1a Credit Facility is a per annum fee of 45 basis points times the stated amount of \$178,595,891. The variable interest rate of the Series 2007A-1a Bonds as of December 31, 2016 was 0.73%. The 2007A-1a Credit Facility, which was scheduled to expire on January 31, 2017, was replaced on January 31, 2017 by a substitute credit facility with a term scheduled to expire on January 30, 2022 (see Note 21 – Subsequent Events).

(d) Series 2007A-1b Bonds

On March 18, 2011 the Tollway remarketed \$175,000,000 of the 2007 Series A-1 Bonds as 2007 Series A-1b (the "Series 2007A-1b Bonds"). While in the weekly mode, the Series 2007A-1b Bonds are secured by a direct-pay letter of credit from Mizuho Bank Ltd. pursuant to the terms of the Reimbursement Agreement dated as of March 1, 2014 between the Tollway and such bank (the "2007A-1b Credit Facility"). The 2007A-1b Credit Facility provides up to \$175,000,000 for payment of principal and up to \$3,236,302 for payment of interest (equivalent to 45 days' accrued interest at 15%), including for the purpose of paying the principal and interest portions of the purchase price of any bonds tendered and not remarketed. To the extent the 2007A-1b Credit Facility is utilized to purchase bonds tendered and not remarketed, and to the extent such bonds continue to either (a) remain unremarketed for 180 days or (b) remain unremarketed on the termination date of the 2007A-1b Credit Facility, then such funded bonds are required to be repaid by the Authority in equal semiannual principal installments commencing on the earlier of (i) 180 days after the date the bonds were purchased and (ii) the termination date of the 2007A-1b Credit Facility, and ending on the date three years following the date the bonds were purchased. The cost of the 2007A-1b Credit Facility is a per annum fee of 40 basis points times the stated amount of \$178,236,302. The variable interest rate of the Series 2007A-1b Bonds as of December 31, 2016 was 0.72%. The 2007A-1b Credit Facility, which was scheduled to expire on March 16, 2017, was replaced on March 9, 2017 by a substitute credit facility with a term scheduled to expire on March 7, 2019 (see Note 21 – Subsequent Events).

(A Component Unit of the State of Illinois)

Notes to the Financial Statements December 31, 2016

(e) Series 2007A-2a Bonds

On March 18, 2011 the Tollway remarketed \$100,000,000 of the 2007 Series A-2 Bonds as 2007 Series A-2a (the "Series 2007A-2a Bonds"). While in the weekly mode, the Series 2007A-2a Bonds are secured by a direct-pay letter of credit from The Bank of Tokyo-Mitsubishi UFJ, Ltd., acting through its New York Branch pursuant to the terms of the Reimbursement Agreement dated as of March 1, 2011 between the Tollway and such bank (the "2007A-2a Credit Facility"). The 2007A-2a Credit Facility provides up to \$100,000,000 for payment of principal and up to \$1,849,316 for payment of interest (equivalent to 45 days' accrued interest at 15%), including for the purpose of paying the principal and interest portions of the purchase price of any bonds tendered and not remarketed. To the extent the 2007A-2a Credit Facility is utilized to purchase bonds tendered and not remarketed, and to the extent such bonds continue to remain unremarketed on the first business day of the fourth calendar month immediately succeeding the date the bonds were purchased, then such funded bonds are required to be repaid by the Authority in equal quarterly principal installments commencing on such first business day of the fourth calendar month immediately succeeding the date the bonds were purchased, and ending on the date four (4) years after the date the bonds were purchased. The cost of the 2007A-2a Credit Facility is a per annum fee of 42.5 basis points times the stated amount of \$101,849,316. The variable interest rate of the Series 2007A-2a Bonds as of December 31, 2016 was 0.73%. The scheduled expiration of the 2007A-2a Credit Facility was extended on February 22, 2017 from March 17, 2017 to March 16, 2020 (see Note 21 – Subsequent Events).

(f) Series 2007A-2b Bonds

On March 18, 2011 the Tollway remarketed \$107,500,000 of the 2007 Series A-2 Bonds as 2007 Series A-2b (the "Series 2007A-2b Bonds"). While in the weekly mode, the Series 2007A-2b Bonds are secured by a direct-pay letter of credit from BMO Harris Bank, N.A. pursuant to the terms of the Reimbursement Agreement dated as of March 1, 2011 between the Tollway and Harris N.A. (the "2007A-2b Credit Facility"). The 2007A-2b Credit Facility provides up to \$107,500,000 for payment of principal and up to \$1,988,014 for payment of interest (equivalent to 45 days' accrued interest at 15%), including for the purpose of paying the principal and interest portions of the purchase price of any bonds tendered and not remarketed. To the extent the 2007A-2b Credit Facility is utilized to purchase bonds tendered and not remarketed, and to the extent such bonds continue to either (a) remain unremarketed for 180 days or (b) remain unremarketed on the termination date of the 2007A-2b Credit Facility, then such funded bonds are required to be repaid by the Authority in equal quarterly principal installments commencing on the date one year following the earlier of (i) 180 days after the date the bonds were purchased and (ii) the termination date of the 2007A-2b Credit Facility, and ending on the date two years following the earlier of (i) 180 days after the date the bonds were purchased and (ii) the termination date of the 2007A-2b Credit Facility. The cost of the 2007A-2b Credit Facility is a per annum fee of 45 basis points times the stated amount of \$109,488,014. The variable interest rate of the Series 2007A-2b Bonds as of December 31, 2016 was 0.72%. The 2007A-2b Credit Facility, which was scheduled to expire on March 18, 2017, was replaced on March 9, 2017 by a substitute credit facility with a term scheduled to expire on March 5, 2020 (see Note 21 – Subsequent Events).

(A Component Unit of the State of Illinois)

Notes to the Financial Statements
December 31, 2016

(g) Series 2007A-2c Bonds

On March 18, 2011 the Tollway remarketed \$55,000,000 of the 2007 Series A-2 Bonds as 2007 Series A-2c (the "Series 2007A-2c Bonds"). While in the weekly mode, the Series 2007A-2c Bonds are secured by a direct-pay letter of credit from The Northern Trust Company pursuant to the terms of the Reimbursement Agreement dated as of March 1, 2011 between the Tollway and such bank (the "2007A-2c Credit Facility"). The 2007A-2c Credit Facility provides up to \$55,000,000 for payment of principal and up to \$1,017,123 for payment of interest (equivalent to 45 days' accrued interest at 15%), including for the purpose of paying the principal and interest portions of the purchase price of any bonds tendered and not remarketed. To the extent the 2007A-2c Credit Facility is utilized to purchase bonds tendered and not remarketed, and to the extent such bonds continue to either (a) remain unremarketed for 270 days or (b) remain unremarketed on the termination date of the 2007A-2c Credit Facility, then such funded bonds are required to be repaid by the Authority in equal semi-annual principal installments commencing on the next ensuing January 1 or July 1 after the earlier of (i) 270 days after the date the bonds were purchased and (ii) the termination date of the 2007A-2c Credit Facility, and ending on the date three years following the earlier of (i) 270 days after the date the bonds were purchased and (ii) the termination date of the 2007A-2c Credit Facility. The cost of the 2007A-2c Credit Facility is a per annum fee of 37.5 basis points times the stated amount of \$56,017,123. The variable interest rate of the Series 2007A-2c Bonds as of December 31, 2016 was 0.72%. The 2007A-2c Credit Facility, which was scheduled to expire on March 17, 2017, was replaced on January 31, 2017 by a substitute credit facility with a term scheduled to expire on January 30, 2022 (see Note 21 – Subsequent Events).

(h) Series 2007A-2d Bonds

On March 18, 2011 the Tollway remarketed \$87,500,000 of the 2007 Series A-2 Bonds as 2007 Series A-2d (the "Series 2007A-2d Bonds"). While in the weekly mode, the Series 2007A-2d Bonds are secured by a direct-pay letter of credit from Royal Bank of Canada pursuant to the terms of the Reimbursement Agreement dated as of March 18, 2014 between the Tollway and such bank (the "2007A-2d Credit Facility"). The 2007A-2d Credit Facility provides up to \$87,500,000 for payment of principal and up to \$1,618,151 for payment of interest (equivalent to 45 days' accrued interest at 15%), including for the purpose of paying the principal and interest portions of the purchase price of any bonds tendered and not remarketed. To the extent the 2007A-2d Credit Facility is utilized to purchase bonds tendered and not remarketed, and to the extent such bonds continue to either (a) remain unremarketed for 181 days or (b) remain unremarketed on the termination date of the 2007A-2d Credit Facility, then such funded bonds are required to be repaid by the Authority in equal semiannual principal installments commencing on the earlier of (i) 181 days after the date the bonds were purchased and (ii) the termination date of the 2007A-2d Credit Facility, and ending on the date three years following the date the bonds were purchased. The cost of the 2007A-2d Credit Facility is a per annum fee of 40 basis points times the stated amount of \$89,118,151. The variable interest rate of the Series 2007A-2d Bonds as of December 31, 2016 was 0.72%. The 2007A-2d Credit Facility, which was scheduled to expire on March 17, 2017, was replaced on March 9, 2017 by a substitute credit facility with a term scheduled to expire on March 7, 2019 (see Note 21 – Subsequent Events).

(A Component Unit of the State of Illinois)

Notes to the Financial Statements
December 31, 2016

(i) Series 2008A Bonds

On February 7, 2008, the Tollway issued \$766,200,000 of Toll Highway Variable Rate Senior Refunding Revenue Bonds (\$383,100,000 2008 Series A-1 and \$383,100,000 2008 Series A-2). The bonds advance refunded \$708,340,000 of the Tollway's Toll Highway Senior Priority Revenue Bonds, 2006 Series A and financed costs of issuance. Payments of principal when due at maturity and interest are insured by Assured Guaranty Municipal Corp., pursuant to the acquisition of the original bond insurer, Financial Security Assurance Inc., by Assured Guaranty Ltd. on July 1, 2009. The bonds were sold at par and initially issued in a weekly mode and have remained in a weekly mode through fiscal year end 2016. On July 1, 2010, \$287,300,000 of the 2008 Series A-2 bonds was refunded by the Tollway's \$279,300,000 Toll Highway Senior Refunding Revenue Bonds (2010 Series A-1). \$383,100,000 of the 2008 Series A-1 Bonds and \$95,800,000 of the 2008 Series A-2 Bonds remain outstanding. Interest rates on the bonds are set pursuant to the terms of a remarketing agreement. While in the weekly mode, the bonds are subject to optional redemption by the Tollway. While in the weekly mode, the bonds are subject to bondholder tender for purchase. Any such bonds tendered for purchase are remarketed pursuant to the terms of a remarketing agreement. Funding for any bonds tendered for purchase that failed to be remarketed was available, under certain circumstances, from a Liquidity Facility in the form of a Standby Bond Purchase Agreement provided by Dexia Credit Local, New York Branch, through February 7, 2011, the effective expiration date of that Standby Bond Purchase Agreement. On February 7, 2011, the 2008 Series A Bonds were mandatorily tendered and, on the same day, subsequently remarketed as three separate sub-series, each sub-series secured by a standby bond purchase agreement that qualified as a Substitute Liquidity Facility under the Supplemental Indenture for the 2008 Series A Bonds. The final maturity of each of the subseries of bonds is January 1, 2031. The following provides additional information regarding each of those sub-series, and their respective liquidity agreements as of December 31, 2016.

(j) Series 2008A-1a Bonds

On February 7, 2011 the Tollway remarketed \$191,500,000 of the 2008 Series A-1 Bonds as 2008 Series A-1a (the "Series 2008A-1a Bonds"). While in the weekly mode, liquidity support is provided for the Series 2008A-1a Bonds by a Standby Bond Purchase Agreement dated as of February 1, 2011 among the Tollway, the Trustee, and JPMorgan Chase Bank, National Association (the "2008A-1a Liquidity Facility"). The 2008A-1a Liquidity Facility provides up to \$191,500,000 for payment of principal and up to \$2,203,562 for payment of interest (equivalent to 35 days' accrued interest at 12%) for the purpose of paying the principal and interest portions of the purchase price of any bonds tendered and not remarketed. To the extent the 2008A-1a Liquidity Facility is utilized to purchase bonds tendered and not remarketed, and to the extent such bonds continue to remain unremarketed for 91 days, then such funded bonds are required to be repaid by the Authority in ten equal semi-annual principal installments commencing on the first business day of the sixth full month following the date 91 days after the date the bonds were purchased. The cost of the 2008A-1a Liquidity Facility is a per annum fee of 48 basis points times the commitment amount of \$193,703,562. The variable interest rate of the Series 2008A-1a Bonds as of December 31, 2016 was 0.73%. The scheduled expiration of the 2008A-1a Liquidity Facility was extended on January 12, 2017 from February 3, 2017 to February 2, 2018 (see Note 21 – Subsequent Events).

(A Component Unit of the State of Illinois)

Notes to the Financial Statements
December 31, 2016

(k) Series 2008A-1b Bonds

On February 7, 2011 the Tollway remarketed \$191,600,000 of the 2008 Series A-1 Bonds as 2008 Series A-1b (the "Series 2008A-1b Bonds"). While in the weekly mode, liquidity support is provided for the Series 2008A-1b Bonds by a Standby Bond Purchase Agreement dated as of February 7, 2014 among the Tollway, the Trustee, and Bank of America, N.A. (the "2008A-1b Liquidity Facility"). The 2008A-1b Liquidity Facility provides up to \$191,600,000 for payment of principal and up to \$2,141,721 for payment of interest (equivalent to 34 days' accrued interest at 12%) for the purpose of paying the principal and interest portions of the purchase price of any bonds tendered and not remarketed. To the extent the 2008A-1b Liquidity Facility is utilized to purchase bonds tendered and not remarketed, and to the extent such bonds continue to remain unremarketed for 180 days, then such funded bonds are required to be repaid by the Authority in equal semi-annual principal installments commencing on the first business day of the sixth full month following the date 180 days after the date the bonds were purchased and ending on the date five years after the date the bonds were purchased. The cost of the 2008A-1b Liquidity Facility is a per annum fee of 35 basis points times the commitment amount of \$193,741,721. The variable interest rate of the Series 2008A-1b Bonds as of December 31, 2016 was 0.72%. The 2008A-1b Liquidity Facility, which was scheduled to expire on February 3, 2017, was replaced on February 3, 2017 by a direct purchase of the Series 2008A-1b Bonds with a term scheduled to expire on February 3, 2020 (see Note 21 – Subsequent Events).

(1) Series 2008A-2 Bonds

On February 7, 2011 the Tollway remarketed \$95,800,000 of the 2008 Series A-2 Bonds (the "Series 2008A-2 Bonds"). While in the weekly mode, liquidity support is provided for the Series 2008A-2 Bonds by a Standby Bond Purchase Agreement dated as of February 1, 2011 among the Tollway, the Trustee, and JPMorgan Chase Bank, National Association (the "2008A-2 Liquidity Facility"). The 2008A-2 Liquidity Facility provides up to \$95,800,000 for payment of principal and up to \$1,102,357 for payment of interest (equivalent to 35 days' accrued interest at 12%) for the purpose of paying the principal and interest portions of the purchase price of any bonds tendered and not remarketed. To the extent the 2008A-2 Liquidity Facility is utilized to purchase bonds tendered and not remarketed, and to the extent such bonds continue to remain unremarketed for 91 days, then such funded bonds are required to be repaid by the Authority in ten equal semi-annual principal installments commencing on the first business day of the sixth full month following the date 91 days after the date the bonds were purchased. The cost of the 2008A-2 Liquidity Facility is a per annum fee of 48 basis points times the commitment amount of \$96,902,357. The variable interest rate of the Series 2008A-2 Bonds as of December 31, 2016 was 0.75%. The scheduled expiration of the 2008A-2 Liquidity Facility was extended on January 12, 2017 from February 3, 2017 to February 2, 2018 (see Note 21 – Subsequent Events).

(A Component Unit of the State of Illinois)

Notes to the Financial Statements December 31, 2016

(m) Series 2008B Bonds

On November 18, 2008, the Tollway issued \$350,000,000 of Toll Highway Senior Priority Revenue Bonds, 2008 Series B. This issuance was the fourth bond sale utilized to finance capital projects in the Congestion-Relief Program. The bonds also financed capitalized interest through June 30, 2009 and costs of issuance. In connection with the issuance of the bonds, a Debt Reserve Account Financial Guaranty Insurance Policy in the face amount of \$100,000,000 was purchased from Berkshire Hathaway Assurance Corporation for deposit in the Debt Reserve Account, which such policy expires on January 1, 2033. The bonds were sold as a term bond maturing on January 1, 2033 bearing a 5.50% interest rate and priced to yield 5.70%, which produced an Original Issue Discount of \$9,142,000. The bonds are subject to optional redemption on or after January 1, 2018 at a redemption price of 100% of the principal amount plus accrued interest. The bonds are not insured. On January 14, 2016, all \$350,000,000 of the 2008 Series B bonds were advance refunded in connection with the issuance of the \$333,060,000 of Toll Highway Senior Revenue Bonds, 2016 Series A (Refunding).

(n) Build America Bonds

The American Recovery and Reinvestment Act of 2009 authorized the Tollway to issue taxable bonds known as "Build America Bonds" to finance capital expenditures for which it could issue tax-exempt bonds and to elect to receive a subsidy payment from the federal government equal to 35% of the amount of each interest payment on such taxable bonds. The receipt of such subsidy payments by the Tollway is subject to certain requirements, including the filing of a form with the Internal Revenue Service prior to each interest payment date. The subsidy payments are not full faith and credit obligations of the United States of America. As a result of the impact of sequestration, the federal government reduced the amount of the subsidy payments by: 8.7% for subsidies received between March 2013 and September 2013; 7.2% for subsidies received between October 2013 and September 2014; 7.3% for subsidies received between October 2014 and September 2015; 6.8% for subsidies received between October 2016 and September 2017. The Series 2009A Bonds and Series 2009B Bonds are taxable Build America Bonds. All other Tollway bonds are tax-exempt bonds.

(A Component Unit of the State of Illinois)

Notes to the Financial Statements
December 31, 2016

(o) Series 2009A Bonds

On May 21, 2009, the Tollway issued \$500,000,000 of Toll Highway Senior Priority Revenue Bonds, Taxable 2009 Series A (Build America Bonds – Direct Payment). The Tollway made an irrevocable election to designate the bonds as Build America Bonds pursuant to the provisions of Section 54AA(g) of the Internal Revenue Code of 1986. The Tollway covenanted to apply Build America Bonds subsidy payments to the payment of debt service. This issuance was the fifth bond sale utilized to finance capital projects in the Congestion-Relief Program. The bonds also financed a deposit to the Debt Reserve Account and costs of issuance. The bonds were sold as two term bonds maturing on January 1, 2024 and January 1, 2034. The bonds maturing January 1, 2024 bear an interest rate of 5.293%, were sold at a price of 100% of the par amount of the bonds, and are subject to optional redemption on or after January 1, 2019 at a redemption price of 100% of the principal amount plus accrued interest. The bonds maturing January 1, 2034 bear an interest rate of 6.184%, were sold at a price of 100% of the par amount of the bonds, and are subject to optional redemption at a redemption price equal to the greater of: (i) 100% of the principal amount of the bonds to be redeemed; and (ii) the sum of the present value of the remaining scheduled payments of principal and interest to the maturity date of the bonds to be redeemed, discounted to the date on which the bonds are to be redeemed on a semi-annual basis at the yield to maturity as of such redemption date of the United States Treasury security with a constant maturity most nearly equal to the period from the redemption date to the maturity date of the bonds to be redeemed, plus 30 basis points, plus, in each case, accrued interest. The bonds are subject to sinking fund redemption prior to maturity. The bonds are not insured.

(p) Series 2009B Bonds

On December 8, 2009, the Tollway issued \$280,000,000 of Toll Highway Senior Priority Revenue Bonds, Taxable 2009 Series B (Build America Bonds – Direct Payment). The Tollway made an irrevocable election to designate the bonds as Build America Bonds pursuant to the provisions of Section 54AA(g) of the Internal Revenue Code of 1986. The Tollway covenanted to apply Build America Bonds subsidy payments to the payment of debt service. This issuance was the sixth bond sale utilized to finance capital projects in the Congestion-Relief Program. The bonds also financed a deposit to the Debt Reserve Account and costs of issuance. In connection with the issuance of the bonds, the Tollway deposited \$12,000,000 funds on hand into the debt service account to pay the bond interest due on June 1, 2010 and a portion of the bond interest due on December 1, 2010. The bonds mature on December 1, 2034. The bonds bear an interest rate of 5.851% and were sold at a price of 100% of the par amount of the bonds. The bonds are subject to optional redemption at a redemption price equal to the greater of: (i) 100% of the principal amount of the bonds to be redeemed; and (ii) the sum of the present value of the remaining scheduled payments of principal and interest to the maturity date of the bonds to be redeemed, discounted to the date on which the bonds are to be redeemed on a semi-annual basis at the yield to maturity as of such redemption date of the United States Treasury security with a constant maturity most nearly equal to the period from the redemption date to the maturity date of the bonds to be redeemed, plus 25 basis points, plus, in each case, accrued interest. The bonds are not insured.

(A Component Unit of the State of Illinois)

Notes to the Financial Statements December 31, 2016

.

(q) Series 2010A-1 Bonds

On July 1, 2010, the Tollway issued \$279,300,000 of Toll Highway Senior Refunding Revenue Bonds, 2010 Series A-1. The bonds refunded \$287,300,000 of the Tollway's \$383,100,000 then-outstanding 2008 Series A-2 Bonds. The bonds also financed costs of issuance. The bonds were sold as serial bonds maturing on January 1 of each of the years 2018 through 2031 and were sold bearing interest rates ranging from 3.50% to 5.25%. The bonds were sold at yields which produced a net Original Issue Premium of \$9,648,275. The bonds are subject to optional redemption on or after January 1, 2020 at a redemption price of 100% of the principal amount plus accrued interest. In connection with the refunding, the Tollway terminated a variable-to-fixed interest rate exchange (swap) agreement associated with the refunded bonds. The Tollway made a termination payment of \$10,331,527 from Tollway funds on hand in connection with the swap termination.

(r) Series 2013A Bonds

On May 16, 2013, the Tollway issued \$500,000,000 of Toll Highway Senior Revenue Bonds, 2013 Series A. This issuance was the first bond sale utilized to finance capital projects in the Move Illinois Program. The bonds also financed a deposit to the Debt Reserve Account and costs of issuance. The bonds were sold as serial bonds maturing on January 1 of each of the years 2027 through 2035 and a term bond maturing January 1, 2038. All bonds were sold bearing a 5.0% interest rate. The bonds were sold at yields which produced an Original Issue Premium of \$63,601,290. The bonds are subject to optional redemption on or after January 1, 2023 at a redemption price of 100% of the principal amount plus accrued interest. The term bond maturing January 1, 2038 is subject to sinking fund redemption prior to maturity. The bonds were not insured.

(s) Series 2013B-1 Bonds

On August 13, 2013 the Tollway issued \$217,390,000 of Toll Highway Senior Revenue Bonds, 2013 Series B-1 (Refunding). The bonds advance refunded \$228,195,000 of the Tollway's Toll Highway Senior Priority Revenue Bonds, 2005 Series A. The bonds also financed costs of issuance. The bonds were sold as serial bonds maturing on December 1 of each of the years 2016 through 2018. All bonds were sold bearing a 5.0% interest rate. The bonds were sold at yields which produced an Original Issue Premium of \$32,127,075. The bonds are not subject to optional redemption. The bonds were not insured. The outstanding amount of the bonds is \$182,165,000.

The purpose of the refunding was to reduce debt service. The aggregate difference in debt service between the refunding debt, if outstanding through final maturity, and the refunded debt, had it remained outstanding through final maturity, net of Tollway funds on hand that were applied to the refunding transaction, was \$14.4 million. The present value of such savings was estimated at \$13.2 million at the time of the transaction's closing.

(A Component Unit of the State of Illinois)

Notes to the Financial Statements December 31, 2016

(t) Series 2014A Bonds

On February 26, 2014, the Tollway issued \$378,720,000 of Toll Highway Senior Revenue Bonds, 2014 Series A (Refunding). The bonds advance refunded \$436,545,000 of the Tollway's Toll Highway Senior Priority Revenue Bonds, 2005 Series A. The bonds also financed costs of issuance. The bonds were sold as serial bonds maturing on December 1 of each of the years 2019 through 2022. The bonds were sold bearing interest rates ranging from 4.5% - 5.0%. The bonds were sold at yields which produced an Original Issue Premium of \$66,772,076. The bonds are not subject to optional redemption. The bonds were not insured.

The purpose of the refunding was to reduce debt service. The aggregate difference in debt service between the refunding debt, if outstanding through final maturity, and the refunded debt, had it remained outstanding through final maturity, net of Tollway funds on hand that were applied to the refunding transaction, was \$55.7 million. The present value of such savings was estimated at \$44.1 million at the time of the transaction's closing.

(u) Series 2014B Bonds

On June 4, 2014, the Tollway issued \$500,000,000 of Toll Highway Senior Revenue Bonds, 2014 Series B. This issuance was the second bond sale utilized to finance capital projects in the Move Illinois Program. The bonds also financed a deposit to the Debt Reserve Account and costs of issuance. The bonds were sold as serial bonds maturing on January 1 of each of the years 2026 through 2039. All bonds were sold bearing a 5.0% interest rate. The bonds were sold at yields which produced an Original Issue Premium of \$48,929,739. The bonds are subject to optional redemption on or after January 1, 2024 at a redemption price of 100% of the principal amount plus accrued interest. The bonds were not insured.

(v) Series 2014C Bonds

On December 4, 2014, the Tollway issued \$400,000,000 of Toll Highway Senior Revenue Bonds, 2014 Series C. This issuance was the third bond sale utilized to finance capital projects in the Move Illinois Program. The bonds also financed a deposit to the Debt Reserve Account and costs of issuance. The bonds were sold as serial bonds maturing on January 1 of each of the years 2027 through 2039. All bonds were sold bearing a 5.0% interest rate. The bonds were sold at yields which produced an Original Issue Premium of \$53,737,539. The bonds are subject to optional redemption on or after January 1, 2025 at a redemption price of 100% of the principal amount plus accrued interest. The bonds were not insured.

(w) Series 2014D Bonds

On December 18, 2014, the Tollway issued \$264,555,000 of Toll Highway Senior Revenue Bonds, 2014 Series D (Refunding). The bonds advance refunded \$291,660,000 of the Tollway's Toll Highway Senior Priority Revenue Bonds, 2006 Series A-1. The bonds also financed costs of issuance. The bonds were sold as serial bonds maturing on January 1 of each of the years 2018 through 2025. All bonds were sold bearing a 5.0% interest rate. The bonds were sold at yields which produced an Original Issue Premium of \$49,884,988. The bonds are not subject to optional redemption. The bonds were not insured.

(A Component Unit of the State of Illinois)

Notes to the Financial Statements December 31, 2016

The purpose of the refunding was to reduce debt service. The aggregate difference in debt service between the refunding debt, if outstanding through final maturity, and the refunded debt, had it remained outstanding through final maturity, net of Tollway funds on hand that were applied to the refunding transaction, was \$38.4 million. The present value of such savings was estimated at \$33.0 million at the time of the transaction's closing.

(x) Series 2015A Bonds

On July 30, 2015, the Tollway issued \$400,000,000 of Toll Highway Senior Revenue Bonds, 2015 Series A. This issuance was the fourth bond sale utilized to finance capital projects in the Move Illinois Program. The bonds also financed a deposit to the Debt Reserve Account and costs of issuance. The bonds were sold as serial bonds maturing on January 1 of each of the years 2027 through 2037 and a term bond maturing January 1, 2040. All bonds were sold bearing a 5.0% interest rate. The bonds were sold at yields which produced an Original Issue Premium of \$39,445,649. The bonds are subject to optional redemption on or after July 1, 2025 at a redemption price of 100% of the principal amount plus accrued interest. The term bond maturing January 1, 2040 is subject to sinking fund redemption prior to maturity. The bonds were not insured.

(y) Series 2015B Bonds

On December 17, 2015, the Tollway issued \$400,000,000 of Toll Highway Senior Revenue Bonds, 2015 Series B. This issuance was the fifth bond sale utilized to finance capital projects in the Move Illinois Program. The bonds also financed a deposit to the Debt Reserve Account and costs of issuance. The bonds were sold as serial bonds maturing on January 1 of each of the years 2027 through 2037 and a term bond maturing January 1, 2040. All bonds were sold bearing a 5.0% interest rate. The bonds were sold at yields which produced an Original Issue Premium of \$47,418,612. The bonds are subject to optional redemption on or after January 1, 2026 at a redemption price of 100% of the principal amount plus accrued interest. The term bond maturing January 1, 2040 is subject to sinking fund redemption prior to maturity. The bonds were not insured.

(z) Series 2016A Bonds

On January 14, 2016, the Tollway issued \$333,060,000 of Toll Highway Senior Revenue Bonds, 2016 Series A (Refunding). The bonds advance refunded \$350,000,000 of the Tollway's Toll Highway Senior Priority Revenue Bonds, 2008 Series B. The bonds also financed costs of issuance. The bonds were sold as serial bonds maturing on December 1, 2031 bearing interest rates of 4.00% and 5.00% and December 1, 2032 bearing an interest rate of 5.00%. The bonds were sold at yields which produced an Original Issue Premium of \$49,635,106. The bonds are subject to optional redemption on or after January 1, 2026 at a redemption price of 100% of the principal amount plus accrued interest. The bonds were not insured.

The purpose of the refunding was to reduce debt service. The aggregate difference in debt service between the refunding debt, if outstanding through final maturity, and the refunded debt, had it remained outstanding through final maturity, net of Tollway funds on hand that were applied to the refunding transaction, was \$70.0 million. The present value of such savings was estimated at \$50.9 million at the time of the transaction's closing.

(A Component Unit of the State of Illinois)

Notes to the Financial Statements
December 31, 2016

(aa) Series 2016B Bonds

On June 16, 2016, the Tollway issued \$300,000,000 of Toll Highway Senior Revenue Bonds, 2016 Series B. This issuance was the sixth bond sale utilized to finance capital projects in the Move Illinois Program. The bonds also financed a deposit to the Debt Reserve Account and costs of issuance. The bonds were sold as serial bonds maturing on January 1 of each of the years 2027 through 2038 and a term bond maturing January 1, 2041. All bonds were sold bearing a 5.0% interest rate. The bonds were sold at yields which produced an Original Issue Premium of \$59,573,902. The bonds are subject to optional redemption on or after July 1, 2026 at a redemption price of 100% of the principal amount plus accrued interest. The term bond maturing January 1, 2041 is subject to sinking fund redemption prior to maturity. The bonds were not insured.

(bb) Defeased Bonds

On January 14, 2016, the Tollway issued \$333,060,000 of Toll Highway Senior Revenue Bonds, 2016 Series A (Refunding) (the "refunding bonds") in connection with the advance refunding of \$350,000,000 of Toll Highway Senior Priority Revenue Bonds, 2008 Series B (the "refunded bonds"). Net proceeds from the refunding bonds were used to purchase U.S. government securities that were deposited into an irrevocable trust with an escrow agent to provide for the future interest payments on the refunded bonds through January 1, 2018 and the redemption of such refunded bonds on January 1, 2018. The refunded bonds were deemed defeased and the liability for those bonds was removed from the Statement of Net Position in 2016.

As of December 31, 2016 the principal amount of Tollway defeased bonds outstanding is \$350,000,000.

(A Component Unit of the State of Illinois)

Notes to the Financial Statements December 31, 2016

(cc) All Series

Details of outstanding revenue bonds as of December 31, 2016, are as follows:

Issue of 2007 Series A-1, variable rates, due on July 1, 2024-2030	\$;	350,000,000
Issue of 2007 Series A-2, variable rates, due on July 1, 2024-2030			350,000,000
Issue of 2008 Series A-1, variable rates, due on January 1, 2018-2031			383,100,000
Issue of 2008 Series A-2, variable rates, due on January 1, 2018-2031			95,800,000
Issue of 2009 Series A, 5.293% to 6.184%, due on January 1, 2019-2024 and	1 2032-2034		500,000,000
Issue of 2009 Series B, 5.851%, due on December 1, 2034			280,000,000
Issue of 2010 Series A-1, 3.50% to 5.25%, due on January 1, 2018-2031			279,300,000
Issue of 2013 Series A, 5.00%, due on January 1, 2027-2038			500,000,000
Issue of 2013 Series B-1, 5.00%, due on December 1, 2016-2018			182,165,000
Issue of 2014 Series A, 4.50% - 5.00%, due on December 1, 2019-2022			378,720,000
Issue of 2014 Series B, 5.00%, due on January 1, 2026 - 2039			500,000,000
Issue of 2014 Series C, 5.00%, due on January 1, 2027 - 2039			400,000,000
Issue of 2014 Series D, 5.00%, due on January 1, 2018 - 2025			264,555,000
Issue of 2015 Series A, 5.00%, due on January 1, 2027 - 2040			400,000,000
Issue of 2015 Series B, 5.00%, due on January 1, 2027 - 2040			400,000,000
Issue of 2016 Series A, 4.00 - 5.00%, due on December 1, 2031-2032			333,060,000
Issue of 2016 Series B, 5.00%, due on January 1, 2027-2041		_	300,000,000
	Total \$;	5,896,700,000
	Unamortized bond premium Current portion of revenue bonds payal	b <u> </u>	456,978,438 (88,860,000)
	Total long-term portion \$; _	6,264,818,438

^{*}Principal amounts either due within one year or for which required third-party liquidity is expiring within one year and was not renewed prior to report issuance. As of December 31, 2016, there was no principal outstanding for which required third-party liquidity was expiring within one year and was not renewed prior to report issuance.

Accrued interest payable for the year ended December 31, 2016, was \$112,388,616.

(A Component Unit of the State of Illinois)

Notes to the Financial Statements December 31, 2016

The annual requirements to retire the principal and interest amounts for all bonds outstanding at December 31, 2016, are as follows:

Year ended						
December 31	_	Principal	_	Interest		Total debt service
2017	\$	88,860,000	\$	289,351,587	\$	378,211,587
2018		113,160,000		283,816,252		396,976,252
2019		118,780,000		277,896,162		396,676,162
2020		134,840,000		271,694,675		406,534,675
2021		142,230,000		264,805,961		407,035,961
2022		149,090,000		257,689,766		406,779,766
2023		49,485,000		250,187,233		299,672,233
2024		208,595,000		245,036,343		453,631,343
2025		192,945,000		235,379,936		428,324,936
2026		188,650,000		227,625,470		416,275,470
2027		291,070,000		218,339,319		509,409,319
2028		252,330,000		207,272,837		459,602,837
2029		263,050,000		196,168,593		459,218,593
2030		274,295,000		184,595,565		458,890,565
2031		323,750,000		172,528,867		496,278,867
2032		303,330,000		158,674,548		462,004,548
2033		140,435,000		142,508,900		282,943,900
2034		607,205,000		128,847,902		736,052,902
2035		66,700,000		101,062,500		167,762,500
2036		357,625,000		90,454,375		448,079,375
2037		375,475,000		72,126,875		447,601,875
2038		393,900,000		52,892,500		446,792,500
2039		383,000,000		33,470,000		416,470,000
2040		337,800,000		15,450,000		353,250,000
2041		140,100,000		3,502,500	_	143,602,500
Total	\$	5,896,700,000	\$	4,381,378,668	\$	10,278,078,668

(dd) Capitalized Interest

In 2016, the Tollway's total interest expense for revenue bonds equaled \$284.6 million, of which \$39.8 million was capitalized in respect of construction in progress.

(A Component Unit of the State of Illinois)

Notes to the Financial Statements December 31, 2016

(ee) Trust Indenture Agreement

On March 31, 1999, the Tollway executed an Amended and Restated Trust Indenture with the Trustee acting as fiduciary for bondholders. The Indenture establishes the conditions under which the Tollway may issue bonds and the security to be pledged to bondholders. The Indenture establishes two funds: (i) a Construction Fund to account for the spending of Tollway bond proceeds; and (ii) a Revenue Fund to account for the deposit of Tollway revenues. The Construction Fund is divided into different Accounts for each Project under the Indenture. The Revenue Fund is divided into six different Accounts (some of which are further divided into Sub-Accounts) which establish an order of funding priority through which Tollway revenues flow. Revenues first fund the Maintenance and Operation Account, which is the only Account in the Revenue Fund in which bondholders do not have a security interest. Remaining revenues fund the other Accounts of the Revenue Fund in the following order of priority: the Debt Service Account, the Debt Reserve Account, the Renewal and Replacement Account, the Improvement Account, and the System Reserve Account. (The Indenture also allows for the creation of Junior Lien Bond Accounts; to date the Tollway has never issued Junior Lien Bonds.) All Accounts of the Construction Fund and the Debt Service Account and Debt Reserve Account of the Revenue Fund are held by the Trustee. The Trustee-held funds classified as net position restricted under the Trust Indenture is included in Note 11.

(ff) Arbitrage Rebate

In the 1980's, Congress determined that arbitrage rebate rules were needed to curb issuance of investment motivated tax-exempt bonds. These rules were designed to create additional safeguards against issuers obtaining an arbitrage benefit by issuing bonds either prematurely or in excess of actual need in order to benefit from an expected spread between tax-exempt borrowing cost and return on investment of bond proceeds. As a result, under certain conditions gain from arbitrage must be rebated to the United States Government. The Tollway determined that as of December 31, 2016, no arbitrage rebate liability had accrued.

(9) Derivative Instruments

The fair value balances and notional amounts of derivative instruments outstanding as of December 31, 2016, classified by type, and the changes in fair value of such derivatives instruments for the year then ended as reported in the 2016 financial statements are as follows (amounts in thousands; debit (credit))

	Changes in fair value			December 31		Notional	
Cash flow hedges:	Classification		Amount	Classification	Amount	_	Amount
Pay fixed, receive variable,				Derivative			
interest rate swaps	Deferred outflow	\$	59,408	instrument liability	\$ (214.574)	\$	1.178.875

(A Component Unit of the State of Illinois)

Notes to the Financial Statements December 31, 2016

In connection with the issuances of Tollway variable rate bonds that were outstanding for part or all of 2016, as a means of lowering its borrowing costs, the Tollway entered into nine separate variable-to-fixed interest rate exchange agreements (swaps). Per the terms of each of the swaps, the Tollway pays a fixed rate of interest to the swap provider in exchange for a variable rate of interest expected to match or closely approximate the variable rate of interest owed by the Tollway to bondholders. At the time each of the swaps was entered into by the Tollway, the Tollway's fixed rate obligation in the swap was less than the fixed rate of interest obtainable by the Tollway from issuing fixed rate bonds.

Three of the swaps became effective February 7, 2008, two of which are associated with the 2008 Series A-1 bonds and one of which is associated with the 2008 Series A-2 bonds. Four of the swaps became effective November 1, 2007, two of which are associated with the 2007 Series A-1 bonds and two of which are associated with the 2007 Series A-2 bonds. Two of the swaps became effective December 30, 1998 and were associated with the 1998 Series B bonds.

On April 28, 2016, the Tollway redeemed all \$69,200,000 principal amount of 1998 Series B bonds outstanding, in advance of their January 1, 2017 scheduled maturity. In connection with the redemption, the Tollway terminated the two swaps associated with the 1998 Series B bonds. The Tollway made termination payments totaling \$1,918,425 from funds on hand in connection with the swap terminations.

Details of these derivative instruments outstanding are as follows (amounts in thousands):

	Outs tanding notional	Effective	Swap Termination	Fixed	Variable	Fair value		counterparty credit ratings
Bond Issues	amount	date	Date	rate paid	rate received	as of 12/31/16	Counterparty	(Moody's/S&P)
2007A-1	175,000	11/1/2007	7/1/2030	3.9720%	SIFMA S	\$ (33,231)	Citibank N.A.	A1 / A
2007A-1	175,000	11/1/2007	7/1/2030	3.9720%	SIFMA	(33,231)	Goldman Sachs Bank USA	A1 / A-
2007A-2	262,500	11/1/2007	7/1/2030	3.9900%	SIFMA	(50,350)	Bank of America, N.A.	A1 / A
2007A-2	87,500	11/1/2007	7/1/2030	3.9900%	SIFMA	(16,784)	Wells Fargo Bank, N.A.	Aa2 / AA-
2008A-1	191,550	2/7/2008	1/1/2031	3.7740%	SIFMA	(32,426)	The Bank of New York Mellon, N.A.	Aa2 / AA-
2008A-1	191,550	2/7/2008	1/1/2031	3.7740%	SIFMA	(32,426)	Deutsche Bank AG, New York Branch	A3 / BBB+
2008A-2	95,775	2/7/2008	1/1/2031	3.7640%	SIFMA	(16,126)	Bank of America, N.A.	A1 / A
Totals	\$ 1,178,875				\$	(214,574)		

The swap counterparty ratings included in the above chart are from Moody's Investors Service ("Moody's") and S&P Global Ratings ("S&P"), respectively.

The notional amounts of the swaps match the outstanding principal amounts of the associated bonds, with the exception that the swap associated with the Tollway's \$95,800,000 outstanding 2008 Series A-2 bonds is in a notional amount of \$95,775,000. The amortizations of the 2008 Series A-2 Bonds and the related swap result in the bond amount outstanding always exceeding the swap notional amount outstanding, with the difference between the two never exceeding \$25,000.

The interest rate swaps do not trade on an exchange-type market with observed quotes. The mark-to-market values and expected swap cash flows were calculated using the zero coupon method as described

(A Component Unit of the State of Illinois)

Notes to the Financial Statements
December 31, 2016

in GASB 53. The income approach as described in GASB 72 is used to obtain the fair value of the swaps, where future amounts (the expected swap cash flows) are converted to a single current (discounted) amount, using a rate of return that takes into account the relative risk of nonperformance associated with the cash flows and time value of money.

Risks

(a) Credit Risk

Counterparty credit risk is the risk that a swap is terminated and the counterparty fails to make one or more required payments. The termination payment is a market-based payment approximating the fair value of the swap at the time of termination. The Tollway was not exposed to termination payment credit risk as of December 31, 2016 because the negative fair values of each swap would render no payments owing by the counterparties in the event of a termination. If changes in interest rates were to create positive fair values for the swaps in the future, the Tollway would be exposed to counterparty credit risk in the amount of those positive fair values. The swaps require full collateralization from the counterparty of any fair value in favor of the Tollway if: (a) the counterparty's credit rating were to fall below AA- or Aa3 by S&P or Moody's, respectively; and (b) the fair value were to exceed certain thresholds as specified in the swap agreements. If the counterparty's credit rating were to fall below A- or A3 by S&P or Moody's, respectively, then the threshold is zero, requiring full collateralization regardless of the amount of fair value. The swaps require such collateral to be held by a third party custodian in the form of cash, debt obligations issued by the U.S. Treasury or debt issued by federally sponsored agencies. The seven swaps outstanding as of December 31, 2016 are with six different counterparties. The highest percentage of the total notional amount of swaps with a single counterparty is 30%.

(b) Basis Risk

Basis risk is the extent to which the Tollway's variable rate interest payments to bondholders differs from the variable rate payments received from the swap counterparties. The Tollway's variable rate interest payments to bondholders are determined by rates established by remarketing agents on a weekly basis. In the case of the swaps associated with the Series 2007A bonds, the variable rate payments received from the swap counterparties is equal to the SIFMA 7-day Municipal Swap Index, so basis risk is incurred to the extent the rates set by remarketing agents on the Tollway's Series 2007A bonds exceed the SIFMA 7-day Municipal Swap Index. During 2016, the average interest rate paid to Series 2007A bondholders was 0.42%, compared to an average SIFMA 7-day Municipal Swap Index of 0.41%. In the case of the swaps associated with the Series 2008A bonds, the variable rate payments received from the swap counterparties are equal to the SIFMA 7-day Municipal Swap Index, so basis risk is incurred to the extent the rates set by remarketing agents on the Tollway's Series 2008A bonds exceed the SIFMA 7-day Municipal Swap Index. During 2016, the average interest rate paid to Series 2008A bondholders was 0.43%, compared to an average SIFMA 7-day Municipal Swap Index of 0.41%.

Low interest rates contributed to the negative December 31, 2016 market valuations (fair values) included in the preceding chart for the Tollway's swaps. At the time the swaps were entered into, the synthetic fixed rates achieved by the swaps were less than the fixed rates that could have been achieved by issuing fixed rate bonds.

(A Component Unit of the State of Illinois)

Notes to the Financial Statements December 31, 2016

(c) Termination Risk

The Tollway's swap agreements do not contain any out-of-the-ordinary termination provisions that would expose it to significant termination risk. Consistent with agreements of this type, the Tollway and the counterparty each have the ability to terminate a swap agreement if the other party fails to perform under the terms of the agreement. The agreements allow either party to terminate in the event of a significant loss of creditworthiness by the other party. If a swap were to be terminated, the associated variable rate bonds would no longer be hedged and the Tollway would be subject to variable rate risk, unless it entered into a new hedge following termination. If variable rate bonds were to be redeemed early, the net payments owing under the associated swap agreement(s) would continue to accrue, unless and until the associated swap(s) were to be terminated. If a swap were to have a negative market value at time of termination, the Tollway would be liable to the counterparty for a payment approximately equal to the market value of such swap.

(d) Rollover Risk

There is no swap rollover risk, given that the swap agreements have final maturities and amortizations that approximately match the final maturities and amortizations of the related bond issues.

Derivative Instrument Payments and Hedged Debt

As of December 31, 2016, aggregate projected debt service requirements of the Tollway's hedged debt and net receipts/payments on associated hedging derivative instruments are presented below. The projected amounts assume that the interest rates on variable-rate debt and reference rates on associated hedging derivative instruments as of December 31, 2016 will remain the same for their terms. As these rates vary, interest payments on variable-rate bonds and net receipts/payments on the associated hedging derivative instruments will vary. The hedging derivative instruments column reflects only the net receipts/payments on derivative instruments that qualify for hedge accounting. All of the Tollway's derivative instruments as of December 31, 2016 qualified for hedge accounting.

(A Component Unit of the State of Illinois)

Notes to the Financial Statements December 31, 2016

			Hedging	
Fiscal year			derivative	
ending	Hedged d	lebt	instruments -	
December 31,	Principal	Interest	net payments	Total
2017	\$ - \$	8,561,295	\$ 37,410,398	\$ 45,971,694
2018	2,375,000	8,547,422	37,384,686	48,307,108
2019	2,500,000	8,529,250	37,308,710	48,337,960
2020	2,625,000	8,512,139	37, 269, 483	48,406,622
2021	2,750,000	8,488,193	37, 104, 750	48,342,943
2022	2,812,500	8,469,675	37,059,638	48,341,813
2023	2,937,500	8,448,309	36,970,309	48,356,118
2024	53,062,500	8,276,672	37,068,139	98,407,311
2025	150,062,500	7,331,286	33,330,299	190,724,085
2026	140,250,000	6,307,801	28,904,569	175,462,370
2027	202,312,500	5,056,224	24,280,475	231,649,199
2028	176,750,000	3,759,679	18,577,252	199,086,931
2029	182,687,500	2,434,600	12,719,304	197,841,404
2030	188,500,000	1,070,487	6,733,182	196,303,668
2031	69,250,000	42,935	179,504	69,472,439
	\$ 1,178,875,000 \$	93,835,967	\$ 422,300,698	\$ 1,695,011,666

(10) Unearned Revenue

The Tollway's communications network includes a fiber optic system. Excess capacity on the fiber optic lines is leased to other organizations in order to offset the cost of the system. Since 2000, when the system was initially upgraded, the Tollway has entered into fiber optic system lease agreements with terms of twenty years. The Tollway has collected a cumulative total of \$35,444,027 in upfront payments; the related revenue will be earned over the lease terms.

The total unearned revenue balance for the fiber optic system was \$11,308,170 at December 31, 2016, and the amount earned was \$24,671,158 through December 31, 2016.

The Tollway also invoices annual fiber optic maintenance fees. At December 31, 2016, some of these fees had been paid in advance. These have also been recorded as unearned revenue.

On October 1, 2016, the Tollway entered into a 3-year agreement with Travelers Marketing, LLC, for sponsorship of the Tollway's Highway Emergency Lane Patrol (H.E.L.P.) trucks. In exchange for a sponsorship fee of \$1,802,000, Travelers has the exclusive right to place its branding on Tollway H.E.L.P trucks and H.E.L.P truck operator uniforms. The unearned portion of the sponsorship fee paid by Travelers in 2016 has been recorded as unearned revenue.

(A Component Unit of the State of Illinois)

Notes to the Financial Statements December 31, 2016

A summary of changes in unearned revenue for the year ended December 31, 2016, is as follows:

	Balance at	Current	Balance at	~
-	January 1	year activity	December 31	<u>Current</u>
Unearned revenue				
Fiber optics and co-location \$	35,658,802	\$ 320,526	\$ 35,979,328	\$ 2,324,139
Accumulated amortization	(22,888,237)	(1,782,921)	(24,671,158)	(1,788,838)
_	12,770,565	(1,462,395)	11,308,170	535,301
Intergovernmental agreements	53,304	416,774	470,078	470,078
Accumulated amortization				
<u>_</u>	53,304	416,774	470,078	470,078
H.E.L.P. Truck advertising revenue	1,802,000	602,000	2,404,000	601,000
Accumulated amortization	(1,326,208)	(602,000)	(1,928,208)	(125,208)
<u>-</u>	475,792		475,792	475,792
Totals				
Unearned revenue	37,514,106	1,339,300	38,853,406	3,395,217
Accumulated amortization	(24,214,445)	(2,384,921)	(26,599,366)	(1,914,046)
Net deferred revenue \$	13,299,661	\$ (1,045,621)	\$ 12,254,040	\$ 1,481,171

(11) Restricted Net Position

As of December 31, 2016, the Tollway reported the following restricted net position:

Description	 December 31, 2016
Net assets restricted under Trust	
Indenture agreement	\$ 389,470,553
Restricted for pension benefit obligation	50,575
Total	\$ 389,521,128

(A Component Unit of the State of Illinois)

Notes to the Financial Statements
December 31, 2016

(12) Contributions to State Employees' Retirement System

Plan Description

Substantially all of the Tollway's full-time employees, as well as the State Police assigned to the Tollway who are not eligible for any other state-sponsored retirement plan, participate in the State Employees' Retirement System (SERS or System), which is a component unit of the State of Illinois reporting entity. SERS is a single-employer defined benefit public employee retirement system in which state employees participate, except those covered by the State Universities, Teachers, General Assembly and Judges' Retirement Systems. SERS is governed by a 13 member Board of Trustees, consisting of the Illinois Comptroller, six trustees appointed by the Governor with the advice and consent of the Illinois Senate, four trustees elected by SERS members, and two trustees appointed by SERS retirees. SERS issues a separate comprehensive annual financial report (CAFR). The financial position and results of operations for SERS for fiscal year 2015 are also included in the state's Comprehensive Annual Financial Report (CAFR) for the year ended June 30, 2016.

As of June 30, 2016, the breakdown of employees participating or benefitting from the System, as a whole, is as follows:

Active employees	61,317
Retirees and beneficiaries currently receiving	70,031
benefits	
Inactive employees entitled to but not yet	4,107
receiving benefits	

A summary of SERS' benefit provisions, changes in benefit provisions, employee eligibility requirements including eligibility for vesting, and the authority under which benefit provisions are established are included as an integral part of the SERS' CAFR. Also included therein is a discussion of employer and employee obligations to contribute and the authority under which those obligations are established.

To obtain a copy of SERS' CAFR, write, call, or email:

State Employees Retirement System 2101 S. Veterans Parkway Springfield, IL. 62794-9255 (217) 785-2340 sers@mail.state.il.us

(A Component Unit of the State of Illinois)

Notes to the Financial Statements December 31, 2016

Benefit Provisions

SERS provides retirement benefits based on the member's final average compensation and the number of years of credited service that have been established. The retirement benefit formula available to general State employees is 1.67% for each year of covered service and 2.2% for each year of noncovered service. Alternative formula employees have a formula of 2.5% for covered service and 3.0% for noncovered service. The maximum retirement annuity payable is 75% of final average compensation as calculated under the regular formula. The maximum retirement annuity payable is 80% of final average compensation as calculated under the alternative formula.

The minimum monthly retirement annuity payable is \$15 for each year of covered employment and \$25 for each year of noncovered employment.

Participants in SERS under the regular formula Tier 1 and Tier 2 receive the following levels of benefits based on their respective age and years of service credits.

Regular Formula Tier 1

A member must have a minimum of eight years of service credit and may retire at:

- Age 60, with 8 years of service credit.
- Any age, when the member's age (years & whole months) plus years of service credit (years & whole months) equal 85 years (1,020 months) (Rule of 85) with eight years of credited service.
- Between ages 55-60 with 25-30 years of service credit (reduced 1/2 of 1% for each month under age 60).

The retirement benefit is based on final average compensation and credited service. Final average compensation is the 48 highest consecutive months of service within the last 120 months of service.

Under the Rule of 85, a member is eligible for the first 3% increase on January 1 following the first full year of retirement, even if the member is not age 60. If the member retires at age 60 or older, he/she will receive a 3% pension increase every year on January 1, following the first full year of retirement.

If the member retires before age 60 with a reduced retirement benefit, he/she will receive a 3% pension increase every January 1 after the member turns age 60 and has been retired at least one full year. These pension increases are not limited by the 75% maximum.

Regular Formula Tier 2

A member must have a minimum of 10 years of credited service and may retire at:

- Age 67, with 10 years of credited service.
- Between ages 62-67 with 10 years of credited service (reduced 1/2 of 1% for each month under age 67).

The retirement benefit is based on final average compensation and credited service. For regular formula employees, final average compensation is the average of the 96 highest consecutive months of service within the last 120 months of service. The retirement benefit is calculated on a maximum salary of \$106,800. This amount increases annually by 3% or one-half of the Consumer Price Index, whichever is less.

If the member retires at age 67 or older, he/she will receive a pension increase of 3% or one-half of the Consumer Price Index for the preceding calendar year, whichever is less, every year on January 1, following the first full year of retirement. The salary limits for calendar year 2016 is \$111,572.

If the member retires before age 67 with a reduced retirement benefit, he/she will receive a pension increase of 3% or 1/2 of the Consumer Price Index for the preceding calendar year, whichever is less, every January 1 after the member turns age 67 and has been retired at least one full year. These pension increases are not limited by the 75% maximum.

(A Component Unit of the State of Illinois)

Notes to the Financial Statements December 31, 2016

Additionally, the Plan provides an alternative retirement formula for State employees in high-risk jobs, such as State policemen, fire fighters, and security employees. Employees qualifying for benefits under the alternative formula may retire at an earlier age depending on membership in Tier 1 or Tier 2. The retirement formula is 2.5% for each year of covered service and 3.0% for each year of non-covered service.

SERS also provides occupational and nonoccupational (including temporary) disability benefits. To be eligible for nonoccupational (including temporary) disability benefits, an employee must have at least eighteen months of credited service to the System. The nonoccupational (including temporary) disability benefit is equal to 50% of the average rate of compensation of the employee on the date of removal from the payroll. Occupational disability benefits are provided when the member becomes disabled as a direct result of injuries or diseases arising out of and in the course of State employment. The monthly benefit is equal to 75% of the average rate of compensation on the date of removal from the payroll. This benefit amount is reduced by Workers' Compensation or payments under the Occupational Diseases Act.

Occupational and nonoccupational death benefits are also available through the System. Certain nonoccupational death benefits vest after eighteen months of credited service. Occupational death benefits are provided from the date of employment.

Contributions

Contribution requirements of active employees and the State are established in accordance with Chapter 40, section 5/14-133 of the Illinois Compiled Statutes. Member contributions are based on fixed percentages of covered payroll ranging between 4% and 12.50%. Employee contributions are fully refundable, without interest, upon withdrawal from State employment. Tier 1 members contribute based on total annual compensation. Tier 2 members contribute based on an annual compensation rate not to exceed \$111,572 for 2016 with limitations for future years increased by the lessor of 3% or one-half of the annual percentage increase in the Consumer Price Index.

The State is required to make payment for the required departmental employer contributions, all allowances, annuities, any benefits granted under Chapter 40, Article 5/14 of the ILCS and all administrative expenses of the System to the extent specified in the ILCS. State law provides that the employer contribution rate be determined based upon the results of each annual actuarial valuation.

For fiscal year 2016, the required employer contributions were computed in accordance with the State's funding plan. This funding legislation provides for a systematic 50-year funding plan with an ultimate goal to achieve 90% funding of the plan's liabilities. In addition, the funding plan provided for a 15-year phase-in period to allow the State to adapt to the increased financial commitment. Since the 15-year phase-in period ended June 30, 2010, the State's contribution will remain at a level percentage of payroll, recomputed annually, for the next 35 years until the 90% funded level is achieved. For state fiscal year 2016, the employer contribution rate was 45.598%. For state fiscal year 2017, the employer contribution rate was 44.568%. The Tollway's contribution amount for calendar year 2016 was \$50,197,749.

The Tollway has made all required contributions through December 31, 2016.

(A Component Unit of the State of Illinois)

Notes to the Financial Statements December 31, 2016

Pension Liability, Deferred Outflows of Resources, Deferred Inflows of Resources, and Expense Related to Pensions

GASB Statement No. 68, as amended by GASB Statement No. 71, requires that SERS produce an allocation of net pension liability and pension expense and to recognize proportionate shares for the primary government and component units, including the Tollway.

At December 31, 2016, the Tollway reported a net pension liability of \$900,824,457 for its allocated share of the State's net pension liability for SERS on the statement of net position. The net pension liability was measured as of June 30, 2016 (current year measurement date), and the total pension liability used to calculate the net pension liability was determined by an actuarial valuation as of that date. The Tollway's portion of the net pension liability was based on the Tollway's proportion of employer contributions relative to all employer contributions made to the plan during the year ended June 30, 2016. As of the current year measurement date of June 30, 2016, the Tollway's proportion was 2.6382%, which was an increase of .0121% from its proportion of 2.6261% measured as of the prior year measurement date of June 30, 2015.

Change in the net pension liability allocated to the Tollway for the year ended December 31, 2016 is as follows:

Balance				Balance			Amounts due	
		January 1	 Additions	 Deletions	I	December 31	_	within one year
Net Pension Liability	\$	735,523,053	\$ 214,084,123	\$ (48,782,719)	\$	900,824,457	\$	-

For the year ended December 31, 2016, the Tollway recognized pension expense of \$115.4 million. This expense is higher than the statutory actual contributions made by the Tollway, due to the implementation of GASB Statement No. 68. At December 31, 2016, the Tollway reported deferred outflows and deferred inflows of resources related to pensions from the following sources:

Deferred	Deferred
Outflows	Inflows
of Resources	of Resources
\$ 1,379,147	22,029,310
138,466,893	-
19,124,356	- ,
14,481,517	8,125,927
24,964,488	
\$ 198,416,401	30,155,237
	Outflows of Resources \$ 1,379,147 138,466,893 19,124,356 14,481,517 24,964,488

(A Component Unit of the State of Illinois)

Notes to the Financial Statements
December 31, 2016

\$ 24.9 million of the amount reported as deferred outflow of resources related to pensions resulting from Tollway contributions subsequent to the measurement date will be recognized as a reduction of the net pension liability in the year ended December 31, 2017.

Other amounts reported as deferred outflows and deferred inflows of resources related to pensions will be recognized as pension expense as follows:

Year Ending	
12/31/2017	\$ 50,125,278
12/31/2018	39,239,626
12/31/2019	31,576,425
12/31/2020	 22,355,347
Total	\$ 143,296,676

Actuarial Methods and Assumptions

The total pension liability was determined by an actuarial valuation as of June 30, 2016, using the following actuarial assumptions, applied to all periods included in the measurement:

Mortality: 105 percent of the RP2014 Healthy Annuitant mortality table, sex distinct, with generational mortality improvements using the MP-2014 two-dimensional mortality improvement scales recently released by the Society of Actuaries.

Inflation: 2.75%

Investment Rate of Return: 7.00%, net of pension plan investment expense, including inflation.

Salary increases: Salary increase rates based on age related productivity and merit rates plus inflation.

Post-retirement benefit increases of 3.00%, compounded, for Tier 1 and the lessor of 3.00% or one-half of the annual increase in the Consumer Price Index for Tier 2.

Retirement Age: Experience-based table of rates specific to the type of eligibility condition. Table was last updated for the June 30, 2014, valuation pursuant to an experience study of the period July 1, 2009 to June 30, 2013.

The long-term expected real rate of return on pension plan investments was determined based on the simulated average 20-year annualized geometric return for each major asset class. These returns are combined to produce the long-term expected rate of return by weighting the expected future real rates of return by the target asset allocation percentage. For each major asset class that is included in the pension plan's target asset allocation, calculated as of the measurement date of June 30, 2016, the 20 year simulated real rates of return are summarized in the following table:

(A Component Unit of the State of Illinois)

Notes to the Financial Statements December 31, 2016

Asset Allocation

·	Target	20 Year Simulated
	Allocation	Rate of Return
U.S. Equity	23.0%	5.8%
Developed Foreign Equity	13.0%	6.1%
Emerging Market Equity	7.0%	8.5%
Private Equity	9.0%	7.4%
Hedge Funds	3.0%	3.6%
Intermediate Investment Grade Bonds	11.0%	1.6%
Long-Term Government Bonds	3.0%	1.6%
TIPS	5.0%	1.3%
High Yield and Bank Loans	5.0%	4.8%
Opportunistic Debt	4.0%	4.8%
Emerging Market Debt	2.0%	4.1%
Real Estate	10.0%	4.5%
Infrastructure	5.0%	5.9%
Total	100.0%	5.0%

Discount Rate

A discount rate of 6.64% was used to measure the total pension liability as of June 30, 2016. This single blended discount rate was based on the expected rate of return on pension plan investments of 7.00% and a municipal bond rate of 2.85%, based on an index of 20 year general obligation bonds with an average AA credit rating as published by the Federal Reserve. The projection of cash flows used to determine this single discount rate assumed that plan member contributions will be made at the current contribution rate and that contributions will be made at rates equal to the difference between the statutory contributions and the member rate. Based on these assumptions, the pension plan's fiduciary net position and future contributions were sufficient to finance the benefit payments through the year 2072 at June 30, 2016. As a result, the long-term expected rate of return on pension plan investments was applied to projected benefit payments through the year 2072, and the municipal bond rate was applied to all benefit payments after that date.

Sensitivity of the Net Pension Liability to Changes in the Discount Rate

The net pension liability for the plan was calculated using a single discount rate of 6.64%, as well as what the net pension liability would be if it were calculated using a discount rate that is 1-percentage point lower or 1-percentage point higher than the current rate as shown below as of June 30, 2016:

(A Component Unit of the State of Illinois)

Notes to the Financial Statements December 31, 2016

_		June 30, 2016	
· ·	1% decrease	Current	1% increase
_	5.64%	Discount Rate	7.64%
Tollway's net pension liability	\$1,087,210,175	\$900,824,457	\$748,728,274

Payables to the Pension Plan

At December 31, 2016, the Tollway had no payable to SERS for outstanding contributions to the pension plans.

Other Post-Employment Benefits (OPEB)

Under provisions of SERS, the State of Illinois provides certain health, dental, and life insurance benefits to annuitants who are former Tollway employees. Substantially all Tollway employees may become eligible for post-employment benefits if they eventually become annuitants. As of December 31, 2016, 1057 retirees meet the eligibility requirements. Life insurance benefits are limited to \$5,000 per annuitant age 60 or older. For the year ended December 31, 2016, the Tollway contributed \$4,192,543 towards the state's current cost of benefits.

The actuarially determined annual OPEB cost for providing these benefits and the related OPEB obligations are recorded in the financial statements of the state agencies responsible for paying these benefits. Since the end of fiscal year 2013, the Department of Central Management Services (CMS) has administrative responsibilities for the program. CMS uses the services of an administrator, which purchase insurance policies to fund these benefits.

A summary of OPEB benefit provisions, changes in benefit provisions, and the authority under which benefit provisions are established are included as an integral part of the state's CAFR. Also included therein is a discussion of employer and employee obligations to contribute and the authority under which those obligations are established.

(13) Risk Management

The Tollway has a self-insured risk program for workers' compensation claims, and is liable to pay all approved claims. Claims liabilities are reported when it is probable that a loss has occurred and the amount of the loss can be reasonably estimated. Claims liabilities include non-incremental claims adjustment expenses. The estimated liabilities for workers' compensation claims of \$16,881,063 and incurred but not reported employee health claims of \$428,844 as of December 31, 2016, are included in the accompanying financial statements.

(A Component Unit of the State of Illinois)

Notes to the Financial Statements
December 31, 2016

Workers compensation:

	Estimated			Estimated	
	claims payable	Current	Claims	claims payable	Current
Year	January 1	claims	payments	December 31	Portion
2016	\$ 18,289,098	\$ 4,900,821	\$ 6,308,856	\$ 16,881,063	\$ 6,309,000
2015	\$ 19,386,483	\$ 6,271,420	\$ 7,368,805	\$ 18,289,098	\$ 7,400,000

Health insurance:

	Estimated			Estimated	
	claims payable	Current	Claims	claims payable	Current
Year	January 1	claims	payments	December 31	Portion
2016	\$ 370,609	\$ 9,214,154	\$ 9,155,919	\$ 428,844	\$ 428,844
2015	\$ 358,309	\$ 9,547,026	\$ 9,534,726	\$ 370,609	\$ 370,609

Additionally, the Tollway purchases commercial insurance policies for general liability insurance and vehicle liability insurance which have a level of retention of \$500,000 per occurrence for general liability and \$250,000 per occurrence for vehicle insurance. Property insurance coverage for damages to capital assets other than vehicles includes retention of \$1,000,000 per occurrence.

The Tollway has not had significant reductions in insurance coverage during the current or prior year nor did settlements exceed insurance coverage in any of the last three years.

(14) Compensated Absences

The liability reported in the Statement of Net Position represents the vacation and 50% of unused sick time for the period beginning January 1, 1984, and ending December 31,1997, accrued by the employees, and is payable upon termination or death of the employee. The payment provided shall not be allowed if the purpose of the separation from employment and any subsequent re-employment is for the purpose of obtaining such payment. The Tollway's liability for unused annual vacation leave and sick leave as defined above is recorded in the accompanying financial statements at the employee's pay rate.

Amounts accrued as compensated absences payable at December 31, 2016 are as follows:

	Balance at			Balance at	Due within	
	January 1	Accrued	Used	December 31	one year	
2016 \$	9.559.353	\$ 6.666.809	\$ 6.430.193	\$ 9.795.969	\$ 6.500.000	

(15) Pledges of Future Revenues

All revenue bonds issued under the Tollway's Trust Indenture are secured by a pledge of and lien on Tollway revenues and certain other funds (excluding amounts reserved for the payment of maintenance and operating expenses) as provided in the Trust Indenture.

(A Component Unit of the State of Illinois)

Notes to the Financial Statements December 31, 2016

		 December 3	I, 2016
		Future pledged	Term of
Bond issue	Purpose	revenues	commitment
2007 Series A-1 & A-2 Variable Rate Senior Priority Revenue Bonds	Fund Congestion Relief Program	\$ 1,021,843,589	2030
2008 Series A-1 & A-2 Variable Rate Senior Refunding Revenue Bonds	Refund 2006A Bonds	673,195,004	2031
2009 Series A Senior Priority Revenue Bonds (Build America Bonds - Direct Payment)	Fund Congestion Relief Program	945,284,910	2034
2009 Series B Senior Priority Revenue Bonds (Build America Bonds - Direct Payment)	Fund Congestion Relief Program	574,890,400	2034
2010 Series A-1 Senior Priority Refunding Revenue Bonds	Refund 2008A Bonds	435,779,090	2031
2013 Series A Senior Revenue Bonds	Fund Move Illinois Program	970,499,750	2038
2013 Series B-1 (Refunding) Senior Revenue Bonds	Refund 2005A Bonds	195,938,500	2018
2014 Series A (Refunding) Senior Revenue Bonds	Refund 2005A Bonds	465,042,300	2022
2014 Series B Senior Revenue Bonds	Fund Move Illinois Program	993,625,000	2039
2014 Series C Senior Revenue Bonds	Fund Move Illinois Program	791,400,000	2039
2014 Series D (Refunding) Senior Revenue Bonds	Refund 2006A Bonds	345,736,875	2025
2015 Series A Senior Revenue Bonds	Fund Move Illinois Program	827,482,500	2040
2015 Series B Senior Revenue Bonds	Fund Move Illinois Program	827,482,500	2040
2016 Series A (Refunding) Senior Revenue Bonds	Refund 2008B Bonds	583,553,250	2032
2016 Series B Senior Revenue Bonds	Fund Move Illinois Program	626,325,000	2041
		\$ 10,278,078,668	

(A Component Unit of the State of Illinois)

Notes to the Financial Statements
December 31, 2016

Proceeds from the bonds identified above provided financing or refinancing for the construction and/or improvement of the various toll highway systems in Illinois. Annual principal and interest payments on the bonds are expected to require approximately 32 percent of the currently projected pledged net revenue (incorporating approved, as of December 31, 2016, future toll rate increases for commercial vehicles). The total principal and interest remaining to be paid on the bonds is \$10.3 billion. Principal and interest paid in the current year and total pledged net revenues were \$390 million and \$990 million, respectively. Annual principal and interest payments for synthetic fixed rate bonds (1998 Series B, 2007 Series A and 2008 Series A) are estimated based on rates applicable on December 31, 2016.

(16) Commitments

At December 31, 2016, the remaining obligations against current contracts open for capital programs for CRP and Move Illinois totaled \$712.4 million. The Tollway plans to fund remaining payments under these contracts through revenues, accumulated cash and bond issue proceeds.

(17) Pending Litigation

There are lawsuits pending against the Tollway claiming, among other things, damages for wrongful discharge and personal injury. The Tollway's exposure is generally limited to the self-insured retention of \$500,000 per general liability incident. Also pending are various Workers' Compensation claims and numerous Administrative Review actions in which individual parties are challenging the results of toll violation enforcement proceedings against them.

Management, after taking into consideration legal counsel's evaluation of such actions, is of the opinion that the outcome of these matters will have no material adverse effect on the financial position of the Tollway.

(18) Contingent Liabilities

A contingent liability is defined as a liability that is not sufficiently predictable to permit recording in the accounts but in which there is a reasonable possibility of an outcome which might affect financial position or results of operations. It is the opinion of management that the Tollway has no contingent liabilities as of December 31, 2016.

(19) New Governmental Accounting Standards

The Governmental Accounting Standards Board (GASB) has issued the following statements:

Statement No. 73 – Pensions Not Administered through Trusts - This Statement establishes requirements for defined benefit pensions that are not within the scope of Statement No. 68, Accounting and Financial Reporting for Pensions. This statement is effective for fiscal years beginning after June 15, 2015. This statement had no impact on the Tollway's financial statement.

Statement No. 74 – Financial Reporting for Postemployment Benefit Plans other than Pension Plans – This statement establishes standards for the financial reports of defined benefit OPEB plans administered through trusts that meet specific criteria. The standard

(A Component Unit of the State of Illinois)

Notes to the Financial Statements
December 31, 2016

requires plans to present a statement of fiduciary net position, as well as a statement of changes in net position. The standard also requires more extensive note disclosures and required supplementary information related to significant assumptions and other inputs used in the measurements of OPEB liabilities. This statement is effective for fiscal years beginning after June 15, 2016. Management has not yet determined the impact of this statement on its financial statements.

Statement No. 75 – Accounting and Financial Reporting for Postemployment Benefits Other Than Pension Plans- This statement requires the Tollway to report a liability on the face of the financial statements for the OPEB it provides and identifies the methods and assumptions that are required to be used to project benefit payments, discounted benefit payments to their actuarial present value and attribute that present value to periods of employee service. This statement established standards for measuring and recognizing liabilities, deferred outflows of resources, deferred inflows of resources, expenses, and expenditures and identifies the note disclosure and RSI reporting requirements. This statement is effective for fiscal years beginning after June 15, 2017. Management has not yet determined the impact of this statement on its financial statements.

Statement No. 76 – *The Hierarchy of GAAP for State and Local Governments* - The "GAAP hierarchy" consists of the sources of accounting principles used to prepare financial statements of state and local governmental entities in conformity with GAAP and the framework for selecting those principles. This Statement reduces the GAAP hierarchy to two categories of authoritative GAAP and addresses the use of authoritative and non-authoritative literature in the event that the accounting treatment for a transaction or other event is not specified within a source of authoritative GAAP. This statement is effective for the Tollway's year ending December 31, 2016. The adoption of this standard did not have a material impact on the Tollway's financial statements.

Statement No. 77 – Tax Abatement Disclosures – This statement requires governments that enter into tax abatement agreements to disclose specific information about the nature and magnitude of tax abatements to make these transactions more transparent to financial statement users. The Tollway does not enter into tax abatement agreements; thus, this statement has no impact on the Tollway's financial statements.

Statement No. 78 – Pensions Provided through Certain Multiple-Employer Defined Benefit Pension Plans-This statement amends Statement No. 68 to establish requirements for recognition and measurement of pension expense for pensions provided through certain cost-sharing multiple-employer defined benefit plans. This statement does not apply to the Tollway.

Statement No. 79 – Certain Investment Pools and Pool Participants – This statement establishes criteria for external investment pools to qualify to elect to measure its investments at amortized cost. This statement does not have a material impact on the Tollway's financial statements.

(A Component Unit of the State of Illinois)

Notes to the Financial Statements
December 31, 2016

Statement No. 80 – *Blending Requirements for Certain Component Units* – This statement amends the blending requirements of Statement No. 14 for component units that are incorporated as not-for-profit corporations. This statement does not apply to the Tollway.

Statement No. 81 – *Irrevocable Split-Interest Agreements* –This statement establishes the required accounting for resources received pursuant to a split-interest agreement. This statement does not apply to the Tollway.

Statement No. 82 – Pension Issues – an Amendment of GASB Statements No. 67,68 and 73 – This statement amends the definition of covered payroll on which contributions to a pension plan are based, clarifies that a deviation from the guidance in an Actuarial Standard of Practice is not considered to be in conformity with Statements No. 67, 68 or 73, and clarifies that employer contributions on behalf of members should be classified as plan member contributions. This statement is effective for fiscal years beginning after June 15, 2017. Management has not yet determined the impact of this statement on its financial statements.

Statement No. 83 – Certain Asset Retirement Obligations – This statement addresses accounting and financial reporting for certain asset retirement obligations. It is not anticipated that this statement will apply to the Tollway.

Statement no. 84 – *Fiduciary Activities* – This statement establishes criteria for identifying fiduciary activities that should be reported in a fiduciary fund. This statement is effective for fiscal years beginning after December 15, 2018. Management has not yet determined the impact of this statement on its financial statements.

Statement No 85 – *Omnibus 2017* – This statement addresses a variety of practice issues that have been identified during implementation of certain GASB Statements. This statement is effective for fiscal years beginning after June 15, 2017. Management has not yet determined the impact of this statement on its financial statements.

Statement No. 86 – Certain Debt Extinguishment issues – This statement provides guidance for insubstance defeasance of debt in which cash and other monetary assets acquired with existing resources are placed in an irrevocable trust for the sole purpose of extinguishing debt. This statement is effective for fiscal years beginning after June 15, 2017. Management has not yet determined the impact of this statement on its financial statements.

(20) Related Parties

The Tollway has entered into various intergovernmental agreements with the State of Illinois, through the Illinois Department of Transportation (IDOT). Intergovernmental receivables of approximately \$148.9 million are recorded at December 31, 2016, representing construction projects performed by the Tollway that pertain to the infrastructure owned by IDOT. Accrued liabilities totaling approximately \$84.2 million are recorded for amounts owed to IDOT for construction projects IDOT has performed for infrastructure assets owned by the Tollway.

(A Component Unit of the State of Illinois)

Notes to the Financial Statements
December 31, 2016

(21) Subsequent Events

Effective January 1, 2017, a toll rate increase for commercial vehicles took effect. The rate increase was approved by the Tollway Board of Directors in 2008 and affirmed in 2011.

On January 12, 2017, the Tollway, the Trustee, and JPMorgan Chase Bank, N.A. executed an amendment extending the 2008A-1a Liquidity Facility supporting the \$191,500,000 Series 2008A-1a Bonds from February 3, 2017 to February 2, 2018.

On January 12, 2017, the Tollway, the Trustee, and JPMorgan Chase Bank, N.A. executed an amendment extending the 2008A-2 Liquidity Facility supporting the \$95,800,000 Series 2008A-2 Bonds from February 3, 2017 to February 2, 2018.

On January 31, 2017, Landesbank Hessen-Thüringen Girozentrale, acting through its New York Branch, replaced Citibank, N.A. as provider of a Credit Facility supporting the \$175,000,000 Series 2007A-1a Bonds. The stated expiration date of the replacement Credit Facility is January 30, 2022.

On January 31, 2017, Landesbank Hessen-Thüringen Girozentrale, acting through its New York Branch, replaced The Northern Trust Company as provider of a Credit Facility supporting the \$55,000,000 Series 2007A-2c Bonds. The stated expiration date of the replacement Credit Facility is January 30, 2022.

On February 3, 2017, the Tollway entered into a Remarketing Agreement with RBC Capital Markets, LLC and a Bondholder Agreement with RBC Municipal Products, LLC, whereby RBC Capital Markets, LLC purchased the \$191,600,000 Series 2008A-1b Bonds for placement with RBC Municipal Products, LLC until February 3, 2020.

On February 22, 2017, The Bank of Tokyo-Mitsubishi UFJ, Ltd. extended the 2007A-2a Credit Facility supporting the \$100,000,000 Series 2007A-2a Bonds from March 17, 2017 to March 16, 2020.

On March 9, 2017, Bank of America, N.A. replaced Mizuho Bank, Ltd. as provider of a Credit Facility supporting the \$175,000,000 Series 2007A-1b Bonds. The stated expiration date of the replacement Credit Facility is March 7, 2019.

On March 9, 2017, PNC Bank, N.A. replaced BMO Harris Bank, N.A. as provider of a Credit Facility supporting the \$107,500,000 Series 2007A-2b Bonds. The stated expiration date of the replacement Credit Facility is March 5, 2020.

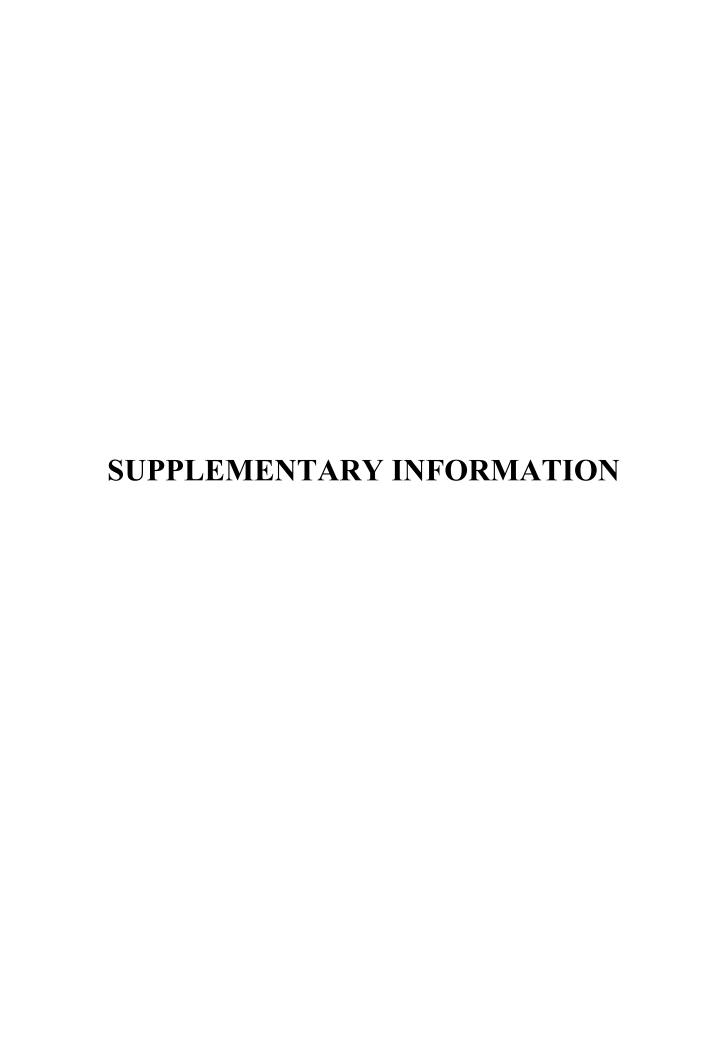
On March 9, 2017, Bank of America, N.A. replaced Royal Bank of Canada as provider of a Credit Facility supporting the \$87,500,000 Series 2007A-2d Bonds. The stated expiration date of the replacement Credit Facility is March 7, 2019.

(A Component Unit of the State of Illinois)

Notes to the Financial Statements December 31, 2016

On April 27, 2017 the Tollway Board of Directors approved a modification to its 2012-2026 capital program known as the Move Illinois Program. The modification is primarily related to the Central Tri-State portion of the Program, and is estimated to increase the approximate total cost of the Program from \$12 billion to \$14 billion. This modification changes the program from a reconstruction of 95th Street to Balmoral Avenue to a widening and reconstruction of this segment of the Central Tri-State, including bridge and interchange improvements.

The Tollway has been notified by the U.S. Treasury of a 6.9% reduction in U.S. Treasury subsidies of Build America Bond interest payments for the federal fiscal year ending September 30, 2017. This reduction is expected to reduce the subsidy payments received by the Tollway for the Series 2009B interest payment due June 1, 2017 and the Series 2009A interest payment due July 1, 2017 by a total amount of \$560,422.



(A Component Unit of the State of Illinois)

Schedule of Illinois Tollway's Proportionate Share of the Net Pension Liability of the State Employees' Retirement System (SERS) (Unaudited) Year ended December 31, 2016

Last 10 Fiscal Years**

	SERS Fiscal Year Ended June 30,							
		2016		2015	2014			
Tollway's proportion of the net pension liability*		2.6382%		2.6261%	2.6826%			
Tollway's proportionate share of the net pension liability, pursuant to GASB 68 reporting requirments	\$	900,824,457	\$	733,523,053	\$ 727,079,026			
Tollway's covered employee payroll	\$	111,478,841	\$	112,947,877	\$ 110,979,470			
Tollway's proportionate share of the net pension liability as a percentage of its covered-employee payroll		808.07%		649.44%	655.15%			
Plan fiduciary net position as a percentage of the total pension liability		30.58%		35.27%	34.98%			

^{*} Tollway's proportion of net pension liability is estimated as the percentage of Tollway annual contributuions to SERS to total annual contributions to SERS.

See accompanying independent auditors' report.

^{**}GASB 68 requires disclosure of this information over a 10 year period. However, since GASB 68 was just implemented in 2015, applicable information is only available for the three years presented.

(A Component Unit of the State of Illinois)
Schedule of Contributions to SERS Pension Plan (Unaudited)
Year ended December 31, 2016

	Actuarially		Contribution		Actual Contribution as a % of
Year	Determined	Actual	Deficiency	Covered	Covered
Ended	Contribution	Contribution*	 (Excess)	 Payroll	<u> Payroll</u>
6/30/16 \$	53,283,494 \$	50,197,749	\$ 3,085,745	\$ 111,478,841	45.03%
6/30/15	53,713,047	48,299,509	5,413,538	112,947,877	42.76%
6/30/14	52,494,228	44,751,713	7,742,515	110,979,470	40.32%

Note: The amounts presented represent amounts reported in SERS financial statements for fiscal years 2016, 2015 and 2014. GASB 68 requires disclosure of this information over a 10 year period. However, since GASB 68 was just implemented in 2015, applicable information is only available for the three years presented.

Actuarially determined contributions are calculated as of June 30th, which is 6 months prior to the beginning of the fiscal year in which the contributions will be made.

See accompanying independent auditors' report.

^{*}Actual contributions were equal to the statutorially required contribution.

(A Component Unit of the State of Illinois)
Schedule of Changes in Fund Balance – by Fund
Trust Indenture Basis of Accounting (Non GAAP)
Year ended December 31, 2016

	_	Revenue fund	 Construction fund	 Total
Increases:				
Toll revenue	\$	1,216,298,044	\$ _	\$ 1,216,298,044
Toll evasion recovery		64,490,869	_	64,490,869
Concessions		2,253,646	_	2,253,646
Interest		6,529,526	233,681	6,763,207
Miscellaneous		9,227,672	 	 9,227,672
Total increases	_	1,298,799,757	 233,681	 1,299,033,438
Decreases:				
Engineering and maintenance of				
roadway and structures		53,649,567	_	53,649,567
Services and toll collection		109,853,849	_	109,853,849
Traffic control, safety patrol, and				
radio communications		27,256,135	_	27,256,135
Procurement, IT, finance and administration		25,731,583	_	25,731,583
Insurance and employee benefits		92,747,724	_	92,747,724
Construction		1,158,760,566	_	1,158,760,566
Construction expense reimbursed by bond				
proceeds		(763,758,045)	763,758,045	_
Bond principal payments		170,525,000	_	170,525,000
Net funds applied to refunding		(555,999)	_	(555,999)
Build America bond subsidy		(15,131,407)	_	(15,131,407)
Bond interest and other financing costs	-	292,854,283	 	 292,854,283
Total decreases	-	1,151,933,255	 763,758,045	 1,915,691,300
Net increases (decreases)		146,866,502	(763,524,364)	(616,657,862)
Bond proceeds		16,640,010	342,933,892	359,573,902
Bond issuance costs	-		 (1,411,717)	 (1,411,717)
	_	16,640,010	 341,522,175	 358,162,185
Change in fund balance		163,506,512	(422,002,189)	(258,495,677)
Fund balance, January 1	_	1,025,434,662	 422,002,189	 1,447,436,851
Fund balance, December 31	\$	1,188,941,174	\$ _	\$ 1,188,941,174

Statement of Net Position is presented on the full accrual basis in the basic financial statements

See accompanying independent auditors' report.

(A Component Unit of the State of Illinois)
Schedule of Changes in Fund Balance – by Fund
Trust Indenture Basis of Accounting (Non GAAP)
Year ended December 31, 2015

	_	Revenue fund		Construction fund	 Total
Increases:					
Toll revenue	\$	1,146,629,436	\$	_	\$ 1,146,629,436
Toll evasion recovery		64,323,149		_	64,323,149
Concessions		2,117,517		_	2,117,517
Interest		1,846,445		12,869	1,859,314
Miscellaneous	_	5,546,834			 5,546,834
Total increases	_	1,220,463,381		12,869	 1,220,476,250
Decreases:					
Engineering and maintenance of					
roadway and structures		55,476,770		_	55,476,770
Services and toll collection		101,415,350		_	101,415,350
Traffic control, safety patrol, and					
radio communications		24,958,011		_	24,958,011
Procurement, IT, finance and administration		23,850,677		_	23,850,677
Insurance and employee benefits		92,778,364		_	92,778,364
Construction		1,513,515,226		_	1,513,515,226
Construction expense reimbursed by bond					
proceeds		(895,315,685)		895,315,685	_
Bond principal payments		134,605,000		_	134,605,000
Net funds applied to refunding				_	_
Build America bond subsidy		(15,098,919)		_	(15,098,919)
Bond interest and other financing costs	_	261,914,644		_	 261,914,644
Total decreases	_	1,298,099,438		895,315,685	 2,193,415,123
Net increases (decreases)		(77,636,057)		(895,302,816)	(972,938,873)
Bond proceeds		47,106,497		839,757,763	886,864,260
Bond issuance costs	_	_	_	(3,598,084)	 (3,598,084)
		47,106,497	_	836,159,679	 883,266,176
Change in fund balance		(30,529,560)		(59,143,137)	(89,672,697)
Fund balance, January 1	_	1,055,964,222	_ ,	481,145,326	 1,537,109,548
Fund balance, December 31	\$	1,025,434,662	\$	422,002,189	\$ 1,447,436,851

Statement of Net Position is presented on the full accrual basis in the basic financial statements

See accompanying independent auditors' report.

(A Component Unit of the State of Illinois)
Schedule of Changes in Fund Balance – Revenue Fund – by Account
Trust Indenture Basis of Accounting (Non GAAP)

Year ended December 31, 2016

Revenue fund and accounts

	-				_	chuc fund and act	coun	11.5			
	_	Revenue account	Maintenance a Operating sub account	Operations Operating reserve sub account	_	Debt service		Debt service reserve	Renewal and replacement	Improvement	Total
Increases:											
Toll revenue	\$	1,216,298,044 \$	— \$	_	\$	_	\$	\$	- \$	— \$	1,216,298,044
Toll evasion recovery		64,490,869	_	_		_		_	_	_	64,490,869
Concessions		2,253,646	_	_		_		_	_	_	2,253,646
Interest		2,422,803	_	_		241,466		1,643,214	845,345	1,376,699	6,529,527
Miscellaneous		9,227,672	_	_		_		_		_	9,227,672
Intrafund transfers	_	(1,299,910,327)	309,706,768		_	383,055,769			300,000,000	307,147,790	
Total increases	_	(5,217,293)	309,706,768		_	383,297,235		1,643,214	300,845,345	308,524,489	1,298,799,758
Decreases: Engineering and maintenance of roadway											
and structures		_	53,649,567	_		_		_	_	_	53,649,567
Services and toll collection		_	109,853,848	_		_		_	_	_	109,853,848
Traffic control, safety patrol, and radio											
communications		_	27,256,135	_		_		_	_	_	27,256,135
Procurement, IT, finance and administration		_	25,731,583	_		_		_	_	_	25,731,583
Insurance and employee benefits		_	92,747,724	_		_		_	_	_	92,747,724
Construction expenses		_	_	_		_		_	298,786,776	859,973,790	1,158,760,566
Construction expenses reimbursed by bond										(5(2,550,045)	(7/2 7/2 04/5)
proceeds		_	_	_				_	_	(763,758,045)	(763,758,045)
Bond principal payments Gain/loss on defeased bonds			_	_		170,525,000		_	_	_	170,525,000
Build America bond subsidy		_	_	_		(15,131,407)		_	_	_	(15,131,407)
Interest and other financing costs		_	_	_		292,647,386		206,897	_	_	292,854,283
Č.	-	 .			-						
Total decreases	-	<u> </u>	309,238,857		_	448,040,979		206,897	298,786,776	96,215,745	1,152,489,254
Net increase (decrease)		(5,217,293)	467,911	_		(64,743,744)		1,436,317	2,058,569	212,308,744	146,310,503
Bond proceeds		_	_	_		_		16,640,010	_	_	16,640,010
Net funds applied to refunding		_			_	695,139	_	(139,140)			555,999
Change in fund balance		(5,217,293)	467,911	_		(64,048,605)		17,937,187	2,058,569	212,308,744	163,506,512
Fund balance, January 1	_	18,140,002	12,131,044	27,400,000	_	88,764,904		352,586,131	279,767,721	246,644,860	1,025,434,662
Fund balance, December 31	\$	12,922,709 \$	12,598,955 \$	27,400,000	\$	24,716,299	\$ _	370,523,318 \$	281,826,290 \$	458,953,604 \$	1,188,941,174

See accompanying independent auditors' report.

(A Component Unit of the State of Illinois)
Schedule of Changes in Fund Balance – Revenue Fund – by Account
Trust Indenture Basis of Accounting (Non GAAP)
Year ended December 31, 2015

Revenue fund and accounts

			Reven	nue fund and accoun	ts			
	Revenue account	Maintenance ar Operating sub account	Operations Operating reserve sub account	Debt service	Debt service reserve	Renewal and replacement	Improvement	Total
Increases:								
	\$ 1,146,629,436 \$	— \$	- \$	- \$	— \$	- \$	- \$	1,146,629,436
Toll evasion recovery	64,323,149	_	_	_	_	_	_	64,323,149
Concessions	2,117,517	_	_	_	_	_	_	2,117,517
Interest	109,603	_	_	13,072	1,137,424	311,545	274,801	1,846,445
Miscellaneous	5,546,834	_	_	_	_	_	_	5,546,834
Intrafund transfers	(1,208,304,419)	309,444,200		353,021,688		240,000,000	305,838,531	
Total increases	10,422,120	309,444,200		353,034,760	1,137,424	240,311,545	306,113,332	1,220,463,381
Decreases: Engineering and maintenance of roadway								
and structures	_	55,476,770	_	_	_	_	_	55,476,770
Services and toll collection	_	101,415,350	_	_	_	_	_	101,415,350
Traffic control, safety patrol, and radio								
communications	_	24,958,011	_	_	_	_	_	24,958,011
Procurement, IT, finance and administration	_	23,850,677	_	_	_	_	_	23,850,677
Insurance and employee benefits	_	92,778,364	_	_	_	_	_	92,778,364
Construction expenses	_	_	_	_	_	297,343,385	1,216,171,841	1,513,515,226
Construction expenses reimbursed by bond								_
proceeds	_	_	_	_	_	_	(895,315,685)	(895,315,685)
Bond principal payments	_	_	_	134,605,000	_	_	_	134,605,000
Gain/loss on defeased bonds	_	_	_		_	_	_	_
Build America bond subsidy	_	_	_	(15,098,919)	_	_	_	(15,098,919)
Interest and other financing costs				261,707,747	206,897			261,914,644
Total decreases	<u> </u>	298,479,172		381,213,828	206,897	297,343,385	320,856,156	1,298,099,438
Net increase (decrease)	10,422,120	10,965,028	_	(28,179,068)	930,527	(57,031,840)	(14,742,824)	(77,636,057)
Bond proceeds	_	_	_	-	47,106,497	_	_	47,106,497
Interfund transfer -to meet DSR Requirements				(128,828)	128,828			
Change in fund balance	10,422,120	10,965,028	_	(28,307,896)	48,165,852	(57,031,840)	(14,742,824)	(30,529,560)
Fund balance, January 1	7,717,882	1,166,016	27,400,000	117,072,800	304,420,279	336,799,561	261,387,684	1,055,964,222
Fund balance, December 31	\$ 18,140,002 \$	12,131,044 \$	27,400,000 \$	88,764,904 \$	352,586,131 \$	279,767,721 \$	246,644,860 \$	1,025,434,662

See accompanying independent auditors' report.

(A Component Unit of the State of Illinois)

Notes to the Trust Indenture Basis Schedules December 31, 2016

(1) Summary of Significant Accounting Policies

The 1999 Amended and Restated Trust Indenture (the Trust Indenture) requires the Tollway to provide separate funds for construction (Construction Fund) and for operations (Revenue Fund), which funds are not annually appropriated by the Illinois General Assembly. The Trust Indenture permits the Tollway to create additional accounts for the purpose of more precise accounting. The Illinois State Treasurer holds monies for the Tollway as ex-officio custodian and has recorded these monies in a custodian account. This account is part of the Maintenance and Operation Account within the Revenue Fund.

Prior to fiscal year 2005, the Tollway issued separate financial statements, prepared on the basis of accounting described below, in order to demonstrate compliance with the requirements of the Trust Indenture (Trust Indenture Statements). Beginning in 2005, the Tollway has included schedules, prepared on the basis of accounting described below, in the supplementary information section of this report. The Tollway believes that these schedules, along with the GAAP basis financial statements contained in this report, are sufficient to demonstrate compliance with the requirements of the Trust Indenture. As a result, separate Trust Indenture Statements are no longer prepared. Certain items in the presentation of the Trust Indenture Statements. In addition, the schedules contained in this section of the report present only the Revenue Fund and the Construction Fund. Previously, the Trust Indenture Statements included "Infrastructure and Long-term Debt of Accounts," which was optional reporting allowed under the Trust Indenture.

(a) Basis of Accounting

Under the provisions of the Trust Indenture, the basis of accounting followed for the Construction Fund and the Revenue Fund within the Schedule of Changes in Fund Balance by Fund, differs in certain respects from accounting principles generally accepted in the United States of America.

The major differences are as follows:

- 1. Capital construction and asset acquisitions are charged against fund balance as incurred. In addition, there is no provision for depreciation.
- 2. Monies received from sale of assets are recorded as revenue when the cash is received.
- 3. Monies received for long term fiber optic leases are recorded as revenue when received.
- 4. Principal retirements on revenue bonds are expensed when paid. The results of defeasement are accounted for as revenue or expense at the time of the transaction.
- 5. Bond proceeds (including premiums) are recorded as income in the year received. Amounts received from refunding issuances, if any, are recorded net of transfers to the escrow agent.
- 6. Unrealized gains and losses on Debt Reserve invested funds are netted against interest and other financing costs.

(A Component Unit of the State of Illinois)

Notes to the Trust Indenture Basis Schedules December 31, 2016

- 7. Capital lease obligations are not recorded. Payments under capital leases are expensed in the period payments are made.
- 8. Interest related to construction in progress is not capitalized.
- 9. Recoveries of expenses are classified as decreases in operating expenses for trust indenture and as miscellaneous operating revenue for GAAP.
- 10. In trust indenture, transponder purchases and other miscellaneous expenses are reflected in the Renewal and Replacement fund as capital expense. For GAAP the expenses are reflected as an operating expense.
- 11. Construction expenses incurred under intergovernmental agreements are decreased by payments received under these intergovernmental agreements.
- 12. Prepaid expenses are recorded only if refundable for trust indenture.
- 13. The provisions of GASB 68 regarding net pension liability and deferred outflows and inflows of resources are not reflected in the trust indenture statements. Pension expense reflects the statutory contributions required under Chapter 40, section 5/14 of the Illinois Compiled Statutes.

Therefore, the accompanying Schedules of Changes in Fund Balance by Fund, which are prepared in accordance with the aforementioned accounting principles, are not intended to, and do not, present the financial position or the results of operations in accordance with accounting principles generally accepted in the United States of America.

A description of the individual accounts within the Revenue Fund and Construction Fund, as well as the required distribution of revenues collected, is as follows:

(b) The Revenue Fund

All revenues received by the Tollway other than investment income shall be delivered by the Tollway to the Treasurer, for deposit in the Revenue Fund. On or before the 20th day of each month the Treasurer shall, at the direction of the Tollway, transfer or apply the balance as of such date of transfer in the Revenue Fund not previously transferred or applied in the following order of priority:

- A. To the Operating Sub-Account, operating expenses set forth in the annual budget for the fiscal year in an amount equal to one-twelfth of the total approved budget, less all other amounts previously transferred by the Treasurer for deposit to the credit of the Operating Sub-Account during that fiscal year, less the balance, if any, which was on deposit to the credit of the Operating Sub-Account on December 31 of the preceding fiscal year.
- B. To the Operating Reserve Sub-Account, the amount specified by the Tollway, but not to exceed thirty percent of the amount annually budgeted for operating expenses.

(A Component Unit of the State of Illinois)

Notes to the Trust Indenture Basis Schedules December 31, 2016

- C. To the Interest Sub-Account, an amount equal to interest due on unpaid bonds, plus one-sixth of the difference between the interest payable on bond and interest due within the next six months.
- D. To the Principal Sub-Account, an amount equal to any principal due plus one-twelfth of any principal of such outstanding senior bonds payable on the next principal payment date.
- E. To the Redemption Sub-Account, an amount for each bond equal to one-twelfth of any sinking fund installment of outstanding bonds payable within the next twelve months.
- F. To the Provider Payment Sub-Account, amounts as provided in any supplemental indenture for paying costs of credit enhancement or qualified hedge agreements for bonds or for making reimbursements to providers of credit enhancement or qualified hedge agreements for bonds.
- G. To the Debt Service Reserve Account, an amount sufficient to cause the balance in it to equal the debt reserve requirement and to make reimbursement to providers of reserve account credit facilities.
- H. To the Junior Bond Debt Service or Junior Bond Debt Reserve Account, any amounts required by supplemental indentures.
- I. To the Renewal and Replacement Account, one-twelfth the portion of the renewal and replacement amount set forth in the annual budget for the fiscal year.
- J. The balance of such amounts in the Revenue Funds are to be applied as follows:
 - 1) To the credit of the Improvement Account for allocation to a project as determined by the Tollway in its sole discretion, until the balance in the Account is equal to the improvement requirement or a lesser amount as the Tollway may from time to time determine.
 - 2) To the credit of the System Reserve Account, the entire amount remaining in the Revenue Fund after depositing or allocating all amounts required to be deposited to the credit of the above Accounts and Sub-Accounts.

(c) Maintenance and Operation Account

The Maintenance and Operation Account consists of the Operating Sub-Account and the Operating Reserve Sub-Account. Moneys in the Operating Sub-Account are applied to operating expenses at the direction of the Tollway.

Revenues are transferred to the Operating Sub-Account to cover the expenses set forth in the annual budget for the current fiscal year. One-twelfth of the operating expenses outlined in the annual budget are transferred to this account once a month. Revenue is recorded on an accrual basis and as such may not be available for allocation until the cash is collected.

The Operating Reserve Sub-Account receives or retains an amount not to exceed 30% of the amount budgeted for operating expenses in the annual budget for the current fiscal year. Monies in the

(A Component Unit of the State of Illinois)

Notes to the Trust Indenture Basis Schedules December 31, 2016

Operating Reserve Sub-Account are held as a reserve for the payment of operating expenses and are to be withdrawn if moneys are not available to the credit of the Operating Sub-Account to pay operating expenses.

If the Tollway determines that the amount in the Operating Reserve Sub-Account exceeds that amount necessary, the excess will be withdrawn from such Sub-Account and applied as revenues. By resolution, the Board voted to maintain a \$27.4 million fund balance in this account.

(d) Debt Service Account

The Debt Service Account consists of the Interest Sub-Account, the Principal Sub-Account, the Redemption Sub-Account, and the Provider Payment Sub-Account, to be held by the Trustee.

Revenues are required to be deposited to cover the interest and principal amounts due and unpaid for bonds, credit enhancement or qualified hedge agreements. Revenues must also be deposited to the credit of the Debt Reserve Account in an amount sufficient to cause the balance in it to equal the debt reserve requirement.

The Debt Service Reserve Account receives funds to provide an amount sufficient to cause the balance in it to equal the debt reserve requirement and to make any required reimbursement to providers of reserve account credit facilities.

(e) Renewal and Replacement Account

Revenues must be credited to the Renewal and Replacement Account in an amount set forth in the annual budget for the renewal and replacement deposit. An amount set forth in the budget shall be determined based on recommendations of the Consulting Engineer. Additional funds can be transferred to this account by the Tollway, based on the capital plan expenditures.

(f) Improvement Account

At the direction of the Tollway, the balance of amounts in the Revenue Fund are applied to the Improvement Account, for allocations to projects, determined by the Tollway, until the balance in the Account is equal to the improvement requirement.

(g) System Reserve Account

At the direction of the Tollway, the balance in the Revenue Fund is deposited to the credit of the System Reserve Account to provide for deficiencies in any other account or sub-account. If all accounts have sufficient funds, System Reserve Account funds can be used to pay off debt, fund construction projects, make improvements or pay for any other lawful Tollway purpose. There were no balances or activity in the System Reserve Accounts during 2016.

(A Component Unit of the State of Illinois)

Notes to the Trust Indenture Basis Schedules December 31, 2016

(h) The Construction Fund

The Construction Fund is held as a separate segregated fund. The Construction Fund receives funds from the sale of bonds (other than refunding bonds) and investment of proceeds. The Treasurer establishes and maintains within the Construction Fund a separate, segregated account for each Project, the costs of which are to be paid in whole or in part out of the Construction Fund.

(2) Miscellaneous

The following items are reported as Bond Interest and Other Financing Costs:

Components of Interest and Other Financing Costs - 2016

	_	Debt Service	Debt Reserve	<u>Total</u>
Bond interest expense	\$	284,562,246	-	284,562,246
Other financing costs		8,085,140	206,897	8,292,037
	\$_	292,647,386	206,897	292,854,283

Other Information:

- Construction and other capital expenses for Renewal and Replacement and Improvement include accrued expenses.
- Bond Interest expense includes accrued interest payable at December 31.
- In November 2008 the Tollway purchased a \$100 million surety bond. This policy is being amortized over the life of the bonds (24.1 years). The amortization is shown in the debt reserve column above.
- Cash and investment balances held by the Trustee at December 31, 2016, are \$129.4 million in the Debt Service accounts and \$366.5 million in the Debt Reserve account.
- Insurance and Employee Benefits includes expense for retirement, workers compensation, the employer portion of FICA, and medical insurance.

ILLINOIS STATE TOLL HIGHWAY AUTHORITY

(A Component Unit of the State of Illinois) Schedule of Changes in Capital Assets ⁽¹⁾⁽³⁾ Trust Indenture Basis (Non-GAAP) Year ended December 31, 2016

	Balance			Balance
	January 1,			December 31,
	2016	Additions	Deletions ⁽²⁾	2016
Land and improvements	\$ 454,898,994 \$	28,805,523 \$	(728,173)	\$ 482,976,344
Buildings	56,710,416	1,605,633	-	58,316,049
Infrastructure	7,987,902,358	1,480,843,385	(38,331,192)	9,430,414,551
Vehicles	48,773,583	10,771,347	(4,409,219)	55,135,711
Office equipment	39,661,258	5,642,004	(1,742,275)	43,560,987
Information systems	192,765,431	48,625,332	(4,519,080)	236,871,683
Construction in progress	1,254,798,075	1,015,058,446	(1,434,365,682)	835,490,839
Total capital assets	\$ 10,035,510,115 \$	2,591,351,670 \$	(1,484,095,621)	\$ 11,142,766,164

	Balance January 1,			Balance December 31,
	2015	Additions	Deletions ⁽²⁾	2015
Land and improvements	\$ 389,297,651 \$	65,601,343 \$	-	\$ 454,898,994
Buildings	56,235,616	474,800	-	56,710,416
Infrastructure	7,228,536,379	899,347,788	(139,981,809)	7,987,902,358
Vehicles	46,418,427	3,376,525	(1,021,369)	48,773,583
Office equipment	37,291,671	2,803,435	(433,848)	39,661,258
Information systems	170,855,071	23,368,335	(1,457,975)	192,765,431
Construction in progress	817,322,173	1,297,798,897	(860,322,995)	1,254,798,075
Total capital assets	\$ 8,745,956,988 \$	2,292,771,123 \$	(1,003,217,996)	\$ 10,035,510,115

⁽¹⁾ Prepared in accordance with the Trust Indenture (non-GAAP), infrastructure assets do not include capitalized interest totaling \$251.6 million and \$211.9 million as of December 31, 2016 and 2015, respectively.

See accompanying independent auditors' report.

⁽²⁾ Infrastructure deletions above represent assets that are fully depreciated on a GAAP basis.

⁽³⁾ No depreciation is reflected in this schedule.



APPENDIX B

CONSULTING ENGINEERS' REPORT





Consulting Engineer's Report

Prepared by:



November 9, 2017

CONSULTING ENGINEER'S REPORT 1

Table of Contents

1.0	Hist	ory and Status	1
2.0		dition of the Existing Illinois Tollway System	
2.1		ement	
2.2	Roa	dway Appurtenances	15
2.3	Stru	ctural Elements	22
2.4	Fac	ilities	29
2.5	Inte	lligent Transportation Systems (ITS)	32
2.6		ironmental Initiatives	
2.7	Sys	temwide Flooding Study	38
3.0	Mov	e Illinois: The Illinois Tollway Driving the Future	39
4.0	Mov	e Illinois Project	41
5.0	Con	gestion-Relief Program – "Open Roads for a Faster Future"	55
6.0	Esti	mated Renewal and Replacement Deposits	61
7.0	Ope	erating Expenses	63
8.0	Con	clusion	69
List of	Tabl	es	
Table 1	1:	CRS Rating System	7
Table 2	2:	Summary of Pavement CRS Ratings from the 2016 Evaluation in Lane Miles	7
Table 3	3:	Summary of Pavement RSL Values from the 2016 Evaluations in Lane Miles	10
Table 4	1:	Roadway Appurtenances Inspection Ratings Summary	15
Table 5	5:	Bridge Health Index Number Descriptions	24
Table 6	3:	Bridge Inspection Summary	25
Table 7	7:	Bridge Deck Age	26
Table 8	3:	Structural Wall Inspection Condition Rating Summary	27
Table 9	9:	Structural Wall Inspection Summary	27
Table 1	10:	Overhead Sign Structures Inspection Condition Rating Summary	28
Table 1	11:	Overhead Sign Structure Inspection Summary	29
Table 1	12:	Facilities Inspection Ratings Summary	30
Table 1	13:	Move Illinois Program – Estimated Program Expenditures	40
Table 1	14:	Growth of the Illinois Tollway System as Measured by Lane Miles	54
Table 1	15:	Congestion-Relief Program - Summary of Work	56
Table 1	16:	Congestion-Relief Program - Estimated Program Expenditures	60
Table 1	17:	Estimated Annual Renewal and Replacement Deposits	
Table 1	18:	Operating Expenses by Illinois Tollway Primary Function	63
Table 1	19:	Growth in Illinois Tollway System	
Table 2	20:	Estimated Operating Expenses	68

¹ **Important**: This report is subject to limitations contained in the Official Statement and Part 8.0 below.

1.0 History and Status

The Illinois State Toll Highway Authority is a user-financed administrative agency of the State of Illinois whose purpose is to operate, maintain and service a system of toll roads located in northern Illinois (Illinois Tollway system). The Illinois State Toll Highway Authority began in 1953 as the Illinois State Toll Highway Commission, created by an act of the Illinois State legislature. The Illinois State Toll Highway Commission was directed by the legislature to construct the original 187 miles of the Illinois Tollway system that included the Tri-State, Northwest (now the Jane Addams Memorial) and East-West (now the Reagan Memorial) Tollways. These routes opened to traffic in 1958. On April 1, 1968 the Illinois State Toll Highway Commission became the Illinois State Toll Highway Authority (hereafter referred to as the Illinois Tollway).

The Illinois Tollway system has been an important component of the transportation network in northern Illinois. When it opened in 1958, it was envisioned as a high-speed bypass around the urban core of Chicago. However, over the last five decades, the Illinois Tollway system has evolved to not only continue this function, but to also serve both commercial and commuter-oriented traffic within the Chicago metropolitan region. Expansion of the system through the construction of extensions and new routes was initiated to keep pace with overall traffic growth in the region. Improvements have been made in coordination with and in response to transportation planning efforts at both the regional and state levels.

The Illinois Tollway system has grown over the last five decades as a result of Legislative directives:

- In 1970, the Governor approved the construction of the Reagan Memorial Extension (originally called the East-West Extension), between IL Route 56 west of Aurora and US Route 30 near Sterling Rock Falls, which added an additional 69.5 miles to the system. This extension was included in the original authorization for the Illinois Tollway system but was not included in the original construction. This route was opened to traffic in 1974.
- In 1984, the Illinois State Legislature directed the Illinois Tollway to construct the Veterans Memorial Tollway (originally called the North-South Tollway), which added an additional 17.5 miles to the system. This route opened to traffic in 1989.
- In July 1993, the Illinois General Assembly authorized the Illinois Tollway to construct the South Extension of the Veterans Memorial Tollway from I-55 to I-57 (the portion from I-55 to I-80 opened to traffic in November 2007), the North Extension of the North-South Tollway from Lake-Cook Road to IL-120 in Grayslake and east to I-94, and the Richmond Extension from IL-120 in Grayslake to the Illinois-Wisconsin border near Richmond, Illinois. In 1995, the Illinois Tollway was further authorized to construct the Elgin-O'Hare Extension and the Western O'Hare Bypass. Studies by the Illinois Department of Transportation have been completed for the Elgin-O'Hare Extension and the Western O'Hare Bypass. The projects are now collectively known as the "Elgin O'Hare Western Access" (EOWA) Project and are identified within the Move Illinois Program described below. In addition, the Move Illinois Program includes studies for the North Extension of the Veterans Memorial Tollway.

The Amended and Restated Trust Indenture of the Illinois State Toll Highway Authority, effective March 31, 1999 (Trust Indenture) renamed the Capital Improvement Program as the Improvement Program (I) and the Major Improvement Program as the Renewal and Replacement Program (RR). Improvement projects are those that add to or improve the existing Illinois Tollway system infrastructure while Renewal and Replacement projects are those that maintain, repair or improve the existing infrastructure. Funding for these programs is provided entirely through user fees (i.e., tolls), concession and miscellaneous revenues, investment earnings, and revenue bonds.

As of the end of 2016, there are 290.7 centerline miles of mainline roadway consisting of 1,918.3 mainline and auxiliary lane miles, 340.3 ramp and mainline toll plaza cash lane miles, and 676 bridges.

In mid-2004, the Illinois Tollway unveiled a \$5.3 billion 10-Year Congestion-Relief Plan that addressed the condition of existing infrastructure, congestion relief, the needs of growing communities, and enhancement of local economies. As part of the long-range planning process, a comprehensive re-evaluation of the entire system and an extensive review of the condition of the Illinois Tollway's then 274-miles of roadways and structures were completed. Illinois Tollway staff met with various community leader groups to develop concepts and to validate ideas of the proposed 10-year program. The Congestion-Relief Plan was approved by the Illinois Tollway Board at the September 2004 Board meeting. Upon board approval, it became known as the Congestion-Relief Program (CRP).

The Illinois Tollway reassessed the CRP during the spring of 2007. A number of projects were re-evaluated and were modified or enhanced due to the condition of the roadway and overpass bridges or to accommodate input from municipalities. Also, due to increased material and overall construction costs during the 2005 and 2006 construction seasons, the estimates for projects in design were adjusted. Finally, several significant additions were made to the CRP to address portions of the system and to provide access improvements to the Illinois Tollway. Based upon these CRP changes, the overall budget for the CRP was increased by approximately \$1.0 billion and the schedule was lengthened by two years. The revised Congestion-Relief Plan was approved by the Illinois Tollway Board at the September 7, 2007 Board meeting. Since that time, costs and schedules for projects have been modified based upon market dynamics. Information detailing the completion of CRP projects is included in a later section. The completion of projects remaining under the CRP program is expected to be paid for entirely with revenue funds.

On August 25, 2011, the Illinois Tollway Board of Directors approved a \$12.1 billion long-range plan for the Illinois Tollway system known as "Move Illinois: The Illinois Tollway Driving the Future." Upon board approval, it became known as the "Move Illinois Program". The key goals of the Move Illinois Program are to:

- Save drivers time and money
- Drive the economic engine
- Build a 21st century transportation system
- Take care of the existing system
- Be the "cleanest and greenest" program in history

The program includes two elements – maintaining the existing Illinois Tollway system and enhancing regional mobility with new priority projects. The program and the projects that make up the program are described in detail in later sections of this report.



In April 2017, the Illinois Tollway Board of Directors authorized an amendment of the *Move Illinois* Program which increased the amount authorized for the central portion (Balmoral Avenue – 95th Street) of the Tri-State Tollway (I-294) (the "Central Tri-State") by approximately \$2.1 billion, from \$1.9 billion to \$4.0 billion, increasing the total cost of the *Move Illinois* Program from \$12.149 billion to \$14.273 billion. Enhancements included in the new Central Tri-State scope will allow the Illinois Tollway to rebuild roadway and improve bridges on the 22 mile long portion of I-294, as well as construct additional lanes to relieve congestion, improve interchanges to increase access and work to deliver solutions for stormwater, noise abatement and freight.

2.0 Condition of the Existing Illinois Tollway System

The Illinois Tollway system continues to function as an essential component of the transportation network in northern Illinois. As part of the CRP and *Move Illinois* Program (collectively, the "Capital Programs") to date, approximately 65.5% of the system mainline pavement has been constructed, reconstructed, or reconstructed and widened, approximately 32.3% of the system mainline pavement has been rehabilitated, Open Road Tolling (ORT) has been implemented at all mainline toll plazas systemwide, and the Veterans Memorial Tollway (I-355) South Extension to I-80 has been completed; reconstruction and widening of the Jane Addams Memorial Tollway (I-90) west of Elgin Plaza 9 has been completed; construction of a new interchange for the Tri-State Tollway (I-294) with Interstate 57 has commenced with the initial phase ramps opened in 2014; the Elgin O'Hare Western Access (IL-390) west of Rohlwing Road has been rehabilitated and widened.

Though significant progress has been made with regard to the Illinois Tollway system infrastructure, there are still many challenges remaining. The original mainline pavement not addressed by the Capital Programs to date continues to be maintained at high levels; however, some infrastructure elements will require attention in the near future due to the effects of age and increasing traffic volumes. Many of the original bridge decks have had bituminous overlays (now removed), concrete overlays (existing) and have been widened to respond to increasing traffic demand.

The geometry of the existing roadway system generally meets or exceeds Federal highway design criteria.

A majority of the system's original mainline pavement not reconstructed or reconstructed and widened to date (approximately 17.1% systemwide total), is programmed for reconstruction or reconstruction and widening as part of the *Move Illinois* Program through 2026. Additionally, sections of pavement constructed, reconstructed and widened or rehabilitated as part of the CRP (approximately 22.9% systemwide) are programmed for rehabilitation required by the pavement preservation program as part of the Move Illinois Program through 2026.

At the conclusion of the current Capital Programs, the Illinois Tollway will have:

- Reconstructed approximately 62.2 centerline miles or 22.9% of the mainline pavement systemwide;
- Reconstructed and widened approximately 144.6 centerline miles or 53.2% of the mainline pavement systemwide;
- Rehabilitated approximately 58.0 centerline miles or 21.3% of the mainline pavement systemwide;
- Rehabilitated and widened approximately 5.5 centerline miles or 2.0% of the mainline pavement systemwide;
- Added the Elgin-O'Hare Western Access corridor into the system (including the existing Elgin-O'Hare Expressway)

NOTE: The above percentages are based upon the approximately 271.8 centerline miles of mainline pavement existing prior to the CRP and do not include new construction/expansion of interchange ramps, auxiliary or plaza pavements.

In addition, it is anticipated that the Illinois Tollway will have increased the systemwide lane mileage by approximately 42% at the conclusion of the current Capital Programs. This increase



of lane mileage will have been accomplished through various widening projects, construction of route extensions and interchanges, and the inclusion of the Elgin O'Hare corridor.

Inspections are performed annually throughout the entire Illinois Tollway system (Annual Inspections) pursuant to requirements of the Trust Indenture. The purpose of these inspections is to evaluate Illinois Tollway assets which include but are not limited to pavement, bridges, overhead sign structures, structural walls, drainage structures, slopes, ditches, safety appurtenances and facilities. Certain Illinois Tollway assets including bridges, structural walls, overhead sign structures, and facilities are inspected on multi-year cycles which are described in further detail later in this report.

The overall condition of the Illinois Tollway facilities has also improved due to ongoing rehabilitations at the maintenance yard facilities and repairs performed by the Illinois Tollway Engineering Department's Division of Maintenance and Traffic (Maintenance Division).

As in previous years, the Annual Inspections were completed by the Consulting Engineer on the entire 290.7 miles of the Illinois Tollway system. The following sections summarize the Consulting Engineer's Annual Inspection findings for 2016. The deficiencies noted will be addressed by the Illinois Tollway Maintenance Division or as part of the current Capital Programs and in some cases, have already been addressed.

2.1 Pavement

The Illinois Tollway roadway pavement is inspected annually. The inspection includes: a structural evaluation, a pavement surface evaluation, and a visual inspection that detail areas for repair to be completed by contract or by the Illinois Tollway Maintenance Division.

Visual Inspection Overview

Visual inspection of the Illinois Tollway roadway system is performed annually during the spring and summer months. This inspection consists of the recording of visible deficiencies of the mainline and ramp pavements from edge-of-shoulder to edge-of-shoulder including all bridge decks, shoulders, gutters and curbs. Prior to the visual inspection, the Inspectors interview each Maintenance Section Manager/Supervisor and document any concerns. Through the results of these interviews and subsequent visual inspections, repair quantities are estimated and prioritized based on the level of severity and repair recommendations are created. These repair quantities and recommendations are utilized to assist the Illinois Tollway Maintenance Division in scheduling work activities; to aid the Engineering Division in ensuring that all necessary repairs are included in upcoming construction contracts; and to aid the Planning Division in the determination and creation of future repair programs. An overall condition rating is then assigned for the areas inspected based upon the estimated repair quantities and level of severity. This overall condition rating typically coincides with the CRS rating discussed elsewhere within this report.

The overall condition ratings utilized for the visual inspections are as follows:

Excellent: No deficiencies requiring repairs other than preventative maintenance noted.

Good: Deficiencies noted requiring repairs typically within the capabilities of the Illinois

Tollway Maintenance Division.

Fair: Deficiencies noted requiring repairs by Contract or by the Illinois Tollway



Maintenance Division. Deficiencies requiring repairs by Contract are typically beyond the capabilities of the Illinois Tollway Maintenance Division due to size, quantity, or repair process.

Poor: Deficiencies noted throughout which are beyond the capabilities of the Illinois

Tollway Maintenance Division due to size, quantity, or repair process.

Structural Evaluation Overview

The structural evaluation of the Illinois Tollway roadway system is performed annually by the Illinois Tollway's Pavement Consultant during the summer and fall months. This evaluation consists of Falling Weight Deflectometer (FWD) testing and data analysis and a pavement coring program, the results of which are utilized to assess the structural integrity of the mainline pavements and assist in identifying deficiencies.

FWD testing is completed by measuring the deflections caused by an impulse deflection device that applies a dynamic load by dropping a weight onto a circular load plate placed on the pavement surface. The results of the FWD testing are utilized to determine pavement layer and subgrade structural parameters, to evaluate load transfer characteristics at pavement joints and to detect the presence of subsurface voids.

The pavement coring program consists of six-inch diameter full depth cores taken through bound pavement layers at strategically placed locations throughout the Illinois Tollway system. Pavement cores are used to verify pavement layer thickness and to inspect material and bonding conditions.

Surface Evaluation Overview

The pavement surface evaluation of the Illinois Tollway roadway system is performed annually during the summer and fall months. This evaluation utilizes electronic and visual surveillance of the pavement surface to determine the extent of pavement distress.

The Illinois Tollway utilizes a pavement inspection and evaluation system similar to that developed by the Illinois Department of Transportation (IDOT) which categorizes pavement conditions using Condition Rating System (CRS) values. This system is a subjective measurement of pavement surface condition based on a 1 to 9 scale; with 9 representing a newly constructed or resurfaced pavement and 1 representing a completely failed pavement.

While both the Illinois Tollway and IDOT consider a CRS rating of less than 4.5 "poor", IDOT may consider it tolerable on a rural route. On the Illinois Tollway system and other higher level facilities, a CRS of 5.5 or less indicates a riding surface that has become uncomfortable and inconsistent with Illinois Tollway operations and user expectations. Therefore, a CRS of 5.5 or less on the Illinois Tollway system is a candidate for repairs or rehabilitation. In addition, based upon the Illinois Tollway's maintenance and repair histories and pavement age, the Consulting Engineer considers pavement with a CRS value between 6.0 and 6.5 as "transitional" likely requiring repairs in the following two to seven years due to the diminishing life span of repeated repair cycles.



The CRS ratings utilized for the Illinois Tollway pavement surface evaluation are provided in the following table.

Table 1: CRS Rating System

CRS Rating	General Pavement Surface Condition
< 4.5	Poor
4.5 – 5.9	Fair
6.0 – 6.5	Transitional
6.6 to 7.4	Good
>7.4	Excellent

It should be noted that while the riding surface may reflect a high CRS rating, the aging pavement substructure, drainage problems, or other unknown conditions that may exist below the pavement surface are unaccounted for by the CRS rating.

CRS values are determined by digitally recording surface conditions and measuring certain types of surface distress and rideability of pavements through the collection of electronic sensor data. This data is collected by a semi-automatic survey process which utilizes a survey vehicle outfitted with cameras that capture continuous images of the pavement surface and panoramic images of the roadway. The images and sensor data are processed by trained CRS rating personnel who assign CRS values. A summary of the most recent systemwide CRS ratings is included in the following table:

Table 2: Summary of Pavement CRS Ratings from the 2016 Evaluation in Lane Miles

Tollway Route	Excellent >7.4	Good 6.6-7.4	Transitional 6.0-6.5	Fair 4.5-5.9	Poor <4.4	Not rated **
Tri-State (I-294)	174.4	135.3	81.9	22.8	0.0	7.8
Tri-State (I-94)	72.7	85.1	22.3	18.0	0.0	0.0
Edens Spur (I-94)	0.1	2.9	11.0	1.6	0.0	0.0
Jane Addams Memorial (I-90)	303.1	7.0	0.0	0.0	0.0	146.7
Reagan Memorial (I-88)	258.4	133.9	20.7	4.7	0.0	48.7
Veterans Memorial (I-355)	60.5	107.4	5.6	0.0	0.0	15.1
Total*	869.2	471.7	141.4	47.1	0.0	218.4
% of Total	49.7%	27.0%	8.1%	2.7%	0.0%	12.5%

^{*} Lane Miles Surveyed does not equal total actual system lane mileage due to approximate beginning and ending points of the field survey, construction activity along the Jane Addams Memorial Tollway (I-90) and the Reagan Memorial Tollway (I-88), and the exclusion of auxiliary lanes and other lane types.

Note: This evaluation does not include auxiliary or ramp lanes that are required for entering and exiting the Illinois Tollway. Due to this, route and system totals, may not match information in other sections of the report. Percentages may not total to 100% due to rounding.

^{**} Sections that contained construction and the long bridges were excluded from the survey and listed as "Not Rated".

Ramp lanes are evaluated on a three year basis due to the reduced traffic and anticipated improved condition compared to the mainline, though the Illinois Tollway may begin to monitor the ramps more closely since the current programs are not expected to address many of the system's ramps. Auxiliary lanes are generally in better condition than the adjacent mainline lanes due to reduced traffic and are generally maintained in conjunction with the mainline lanes.

As previously stated, CRS ratings are a subjective measurement of the pavement surface condition. These ratings are only one indicator of overall pavement condition and if used alone can be misleading. A newly rehabilitated roadway will likely receive an "excellent" CRS rating even though the underlying concrete pavement and base could be largely deteriorated. In such a case the "excellent" CRS rating is expected to rapidly deteriorate to a "transitional" or "poor" CRS rating and the pavement will likely require additional work in a relatively short period of time. It is anticipated that Illinois Tollway pavement sections not reconstructed as part of recent Capital Program projects which received a CRS rating of "good" to "excellent" will rapidly deteriorate to a transitional or lower rating due to the condition of the underlying concrete base pavement.

Considering this, the Remaining Service Life (RSL) categories were developed. The RSL categories take into account current CRS ratings, traffic volumes, and pavement thickness information. This data is projected to determine how many theoretical years are remaining before a terminal level is reached and major repairs would be required. The RSL categories are developed using specific pavement performance models, historical condition data for a specific pavement type, and assumed rehabilitation treatments. The RSL categories have been found to be a reliable indicator of pavement performance. However, if there is any deviation from the future rehabilitation treatments assumed in developing the performance model, then the model will no longer accurately predict pavement performance, and the RSL category may be incorrect.

Historically, the Illinois Tollway RSL categories included 0 years, 1-2 years, 3-4 years, 5-8 years, 9-12 years and 13 or more years. In 2010, additional RSL categories of 13-19 years and 20 or more years were created to allow for better programming of future rehabilitation projects. New pavement with an expected life of 30 or more years would typically be categorized with an RSL of 20 or more years. In contrast, pavement categorized with an RSL of 0 years will require extensive intermittent pavement repairs to maintain the pavement integrity.

The Illinois Tollway has generally been successful in maintaining consistent pavement conditions to date. This has been accomplished through activities performed by the Maintenance Division and programmed major repair work through the Capital Programs.

The system mainline pavement sections which have been constructed, reconstructed, or reconstructed and widened as part of the Capital Programs to date addresses the concern of failing base pavement on those portions of the system. However, there is still a substantial amount of pavement that has not been reconstructed. In addition to intermittent repairs systemwide, other short term repairs in these areas include asphalt resurfacing on the Edens Spur (I-94) completed in 2010, on the Reagan Memorial Tollway (I-88) completed in 2012, and on the Tri-State Tollway (I-294) completed in 2012. These short-term repairs serve to improve pavement surface conditions and rideability; however they do not adequately address the deterioration of the underlying concrete base pavement. Based on pavement age and repair histories, reconstruction of these pavements is likely the most cost-effective long-term repair strategy. Currently, a majority of the system mainline pavement not reconstructed or reconstructed and widened to date, is programmed for reconstruction or reconstruction and widening as part of the Capital Programs through 2026. Additionally, sections of pavement

constructed, reconstructed, reconstructed and widened or rehabilitated as part of the CRP are programmed for rehabilitation required by the pavement preservation program as part of the *Move Illinois* Program through 2026.

While the Illinois Tollway's annual maintenance efforts have focused on maintaining the basic integrity of the roadway through projects such as emergency patching and intermittent pavement repairs, the original pavement infrastructure continues to deteriorate due to load-related (vehicle loading) and non-load related (environmental) impacts. In the past, this had resulted in a repair cycle that continued to accelerate until the implementation of CRP Capital Program where more substantial improvements were initiated. The strategy of maintaining pavement through small-scale maintenance projects is no longer feasible due to increasing construction costs, repair quantities, traffic disruptions, and reduced pavement life. The current Capital Programs are focusing on rehabilitating or reconstructing the aging infrastructure through the reconstruction or reconstruction and widening of approximately 76.1% of the entire mainline system by 2026 with approximately 65.5% of the system mainline pavement having been completed to date. The majority of mainline pavement exhibiting advance deterioration is currently under construction or programmed for construction by 2026.

The first year of the CRP was 2005, which began to address long-term pavement repairs. As part of this, the underlying concrete base pavement deterioration issues along the Tri-State Tollway (I-294/I-94) and the Reagan Memorial Tollway (I-88) have been or are programmed to be addressed. As is shown in the following table, approximately 22.1% of systemwide pavement surveyed in 2016 was categorized with an RSL of eight years or less. The pavement within these categories will require repairs within the next eight years to maintain pavement integrity. This is a major improvement over the 95% of pavement systemwide which was within these categories in 2004 before the CRP began.

NOTE: The above percentages are based upon the approximately 271.8 centerline miles of mainline pavement existing prior to the CRP and do not include expansion of ramp, auxiliary or plaza pavements. The mainline pavement reconstruction along the Jane Addams Memorial Tollway (I-90) east of Elgin Plaza 9 commenced in 2014 and was substantially completed in 2016. Additionally, the above calculated percentages do not include the Elgin-O'Hare Western Access corridor which will be added upon acceptance of maintenance responsibility of the corridor by the Tollway.

Table 3: Summary of Pavement RSL Values from the 2016 Evaluations in Lane Miles

Tollway Route	20+ Years	13-19 Years	9 – 12 years	5 – 8 years	3 – 4 years	1 – 2 Years*	0 Years*	Not rated ***
Tri-State (I-294)	200.3	35.2	11.1	80.4	50.0	15.5	20.9	7.8
Tri-State (I-94)	156.7	4.0	4.0	3.3	0.0	8.9	9.6	0.0
Edens Spur (I-94)	0.1	0.0	0.0	2.9	2.5	10.5	11.3	0.0
Jane Addams Memorial (I-90)	215.9	32.1	58.1	4.0	0.0	0.0	0.0	146.7
Reagan Memorial (I-88)	135.1	86.3	59.9	111.2	14.7	5.8	4.7	48.7
Veterans Memorial (I-355)	61.7	22.9	60.6	28.2	0.0	0.0	0.0	15.1
Total**	769.8	180.5	193.7	230.1	67.2	40.6	46.5	218.4
% of Total	44.1%	10.4%	11.1%	13.2%	3.9%	2.3%	2.7%	12.5%

^{*} Critical areas in need of attention. Reagan Memorial Tollway (I-88) – programmed for rehabilitation and reconstruction in various years, the Tri-State Tollway (I-294) from 95th Street to Balmoral Avenue – programmed for reconstruction in 2017 to 2023 and the Edens Spur (I-94) – programmed for reconstruction in 2021 to 2022.

Summary of Mainline Pavement Condition

Tri-State Tollway (I-294/I-94)

The 77.6-mile Tri-State Tollway (I-294/I-80/I-94) was constructed in 1958 as part of the original pavement network and consisted of either two or three lanes in each direction. The two lane portions of this route were widened to three lanes in each direction in 1966 and at various times throughout the 1970s. As part of these widening projects, an HMA (Hot Mix Asphalt) overlay was also typically added to the original lanes. A portion of the route from approximately 95th Street to Balmoral Avenue, commonly referred to as the Central Tri-State, was widened to four lanes in each direction and either reconstructed or partially reconstructed in 1992 & 1993. A rehabilitation of the Central Tri-State was completed in 2012 which included full depth concrete patches, removal of the existing HMA overlay and the placement of a thicker SMA (Stone Matrix Asphalt) overlay. The Central Tri-State mainline pavement is scheduled for reconstruction in 2020 to 2023 as part of the *Move Illinois* Program. The majority of the mainline pavement along this route outside the limits of the Central Tri-State was reconstructed or reconstructed and widened to four lanes in each direction in 2006 to 2009 as part of the CRP.

For the purposes of this report, the Tri-State Tollway is separated into the following three sections:

South Tri-State Tollway (Bishop Ford Freeway to 95th Street):

The majority of this pavement was rated in "excellent" condition (CRS) with an RSL rating of 13 to 20 years or more. The pavement from the Bishop Ford Freeway (I-94) to 163rd Street has undergone reconstruction and widening which was completed in 2007. The pavement from 163rd Street to 95th Street has undergone reconstruction and widening which was completed in 2009.

^{**} Lane Miles Surveyed does not equal total actual system lane mileage due to approximate beginning and ending points of the field survey, and the exclusion of auxiliary lanes and other lane types.

^{***} Sections that contained construction and the long bridges (such as the Mile Long and Bensenville bridges on I-294) were excluded from the survey and listed as "Not Rated".

Central Tri-State Tollway (95th Street to O'Hare Interchange):

The majority of this pavement was rated in "good" to "fair" condition (CRS) with an RSL rating of 1 to 8 years. The pavement from 95th Street to the O'Hare Interchange was widened and either reconstructed or partially reconstructed in 1992 and 1993. The partial reconstruction and widening included the reconstruction of the outside (third) lane in each direction on the existing six-lane facility and the addition of a new fourth lane in each direction. The remaining two inside lanes in each direction were left in place, rehabilitated, and resurfaced. The reconstruction and widening areas included jointed plain concrete pavement throughout. A rehabilitation of this section was completed in 2012 which included full depth concrete patches, removal of the existing HMA overlay and the placement of a thicker SMA overlay. Reconstruction of this section is programmed to occur in 2020 to 2026 as part of the *Move Illinois* Program. This reconstruction work will replace the portions of original construction (1958) pavement remaining within this section.

North Tri-State Tollway (O'Hare Interchange to Russell Road):

The majority of this pavement was rated in "excellent" to "good" condition (CRS) with an RSL rating of 20 years or more. The pavement from O'Hare Interchange to the Deerfield/Edens Spur improvement limits and from Half-Day Road to the Russell Road has undergone reconstruction and widening which was completed in 2009.

The Deerfield/Edens Spur improvement was a project completed in 2000 which included the removal of the original Toll Plaza 25 (Deerfield), widening and reconstruction of the Tri-State Tollway in the vicinity of Deerfield Road, reconstruction of the west end of the Edens Spur, construction of the new mainline Toll Plaza 24 on the Edens Spur, and reconfiguration of the Deerfield Road interchange ramps.

Edens Spur (I-94)

The 4.8-mile Edens Spur (I-94) was constructed in 1958 as part of the original pavement network and consisted of two lanes in each direction. An HMA overlay was added to this pavement in 1976 and was subsequently resurfaced in 1995. Rehabilitation of this section was completed in 2010 which included removal of the existing HMA overlay and the placement of an SMA overlay. As part of the Deerfield/Edens Spur improvement project, the west end pavement was reconstructed in 1997 and Toll Plaza 24 (Edens Spur) was constructed in 1998. Toll Plaza 24 (Edens Spur) was subsequently converted to ORT in 2006.

The majority of this pavement was rated in "good" to "fair" condition (CRS) with an RSL rating of 0 to 8 years. These ratings are primarily a result of the rehabilitation completed in 2010 which has extended the RSL of this pavement. However, as anticipated, the CRS and RSL ratings have rapidly deteriorated to a point where the majority of the pavement is anticipated to require work in the near future. Reconstruction of this route is programmed to occur in 2021 to 2022 as part of the *Move Illinois* Program. Intermittent repairs will likely be required in this area prior to this scheduled reconstruction.

Jane Addams Memorial Tollway (I-90)

The 75.9-mile Jane Addams Memorial Tollway (I-90), originally referred to as the Northwest Tollway until 2008, was constructed in 1957 as part of the original pavement network and consisted of two lanes in each direction. The pavement from East River Road to Barrington Road was widened to three lanes in each direction in 1967. The pavement from Barrington Road to Randall Road was widened to three lanes in each direction in 1992 and 1998. The majority of pavement from Mill Road to Rockton Road was reconstructed and widened to three



lanes in each direction in 2009.

The pavement from Mill Road to Elgin Toll Plaza 9 was reconstructed and widened to three lanes in 2013 to 2014 as part of the Jane Addams Memorial Tollway (I-90) corridor reconstruction/widening projects. The pavement from Elgin Toll Plaza 9 to the Eastern Terminus was reconstructed and widened to four lanes in each direction in 2014 to 2016.

For the purposes of this report, the Jane Addams Memorial Tollway (I-90) is separated into the following sections:

Western Corridor (Rockton Road to Mill Road):

The majority of the pavement in this section was reconstructed and widened in 2009 and is rated in "excellent" condition (CRS) with an RSL rating of 9 to 19 years. Since this pavement is a mix of rubblized and reconstructed pavement, the RSL rating is slightly lower due to the future surface rehabilitations required on the rubblized sections.

Central Corridor (Mill Road to Elgin Plaza 9):

The majority of the pavement in this section was reconstructed and widened in 2013 to 2014 as part of the *Move Illinois* Program and is rated in "excellent" condition (CRS) with an RSL rating of 20 years or more.

Eastern Corridor (Elgin Plaza 9 to Des Plaines River):

The pavement within this section was omitted from the inspections during 2016 due to ongoing construction operations as part of the Jane Addams Memorial Tollway (I-90) corridor reconstruction/widening projects. Reconstruction and widening of the pavement from Elgin Plaza 9 to the Des Plaines River was completed in 2016 and it is expected to be in "excellent" condition (CRS) with an RSL of 20 years or more.

Reagan Memorial Tollway (I-88)

The 26.7-mile Reagan Memorial Tollway (I-88) east of Illinois Route 56, originally referred to as the East-West Tollway until 2006, was constructed in 1957 as part of the original pavement network and consisted of two lanes in each direction. The pavement from the Eisenhower Expressway to Naperville Road was widened to three lanes and resurfaced in each direction in 1977. The pavement from Naperville Road to Prairie Path was reconstructed and widened to three lanes in each direction in 1987. The pavement from Prairie Path to Toll Plaza 61 (Aurora) and from Toll Plaza 61 (Aurora) to Orchard Road was reconstructed and widened to three lanes in each direction in 2000 and 2008 respectively.

The pavement from York Road to Naperville Road and from Naperville Road to Illinois Route 59 was reconstructed and widened to four lanes in each direction in 2008 to 2009 and 2004 to 2005 respectively. Subsequently, the pavement from the Eisenhower Expressway to York Road was resurfaced in 2008 to 2009. The pavement from Illinois Route 56 to Orchard Road was reconstructed and widened to three lanes in each direction in 2012 as part of the CRP.

The majority of the pavement along this route was rated in "excellent" to "transitional" condition (CRS) with an RSL rating that varies widely between 3 to 20 or more years (over 70% with an RSL of over 20 or more years). Reconstruction and widening of this route from Orchard Road to Illinois Route 56 was completed in 2012 as part of the CRP. Reconstruction from the Eisenhower Expressway to York Road is programmed to occur in 2018 to 2019 as part of the *Move Illinois* Program.



Reagan Memorial Extension (I-88)

The 69.5-mile Reagan Memorial Tollway (I-88) Extension west of Illinois Route 56 was constructed in 1974 as a western extension to the original Reagan Memorial Tollway (I-88) and consisted of two lanes in each direction. This pavement received an HMA overlay in 1993. The HMA overlay was placed to a nominal 2½ inch thickness, thinner than the typical 3 inch HMA overlay. The thinner overlay was originally intended to act as a bond breaker for a future concrete overlay. However, due to the poor performance of a similar concrete overlay installation on a section of the original Reagan Memorial Tollway (I-88) the concrete overlay was never placed. Instead, the HMA overlay remained as the riding surface. This thinner overlay did not perform well and required constant repairs by the Maintenance Division.

Illinois Route 56 to Illinois Route 251

In January 2001, the HMA overlay between Illinois Route 56 and Illinois Route 251 failed and the Illinois Tollway initiated immediate emergency repairs. Adverse weather conditions during the course of these emergency repairs limited their effectiveness and life expectancy, thus requiring subsequent full-width, shoulder to shoulder resurfacing during the summer of 2001. The pavement from Illinois Route 56 to Illinois Route 251 was rehabilitated including the application of a thicker SMA overlay in 2012.

The majority of the pavement between Illinois Route 56 and Illinois Route 251 was rated in "excellent" to "good" condition (CRS) with an RSL rating of 5 to 12 years. The rehabilitation of this pavement completed in 2012 has served to increase the remaining service life of this pavement. However, these projects were intended to rehabilitate the pavement surface and did not include rehabilitation of the deteriorating original concrete pavement and base. As a result, the ratings of this pavement have deteriorated from the 2013 ratings ("excellent" condition (CRS) with approximately 90% with an RSL of 9 to 19 years). It is expected that this original concrete pavement and base will continue rapidly deteriorating and will result in a rapid depreciation in the current ratings and may require a more frequent rehabilitation cycle.

Illinois Route 251 to Rock Falls/US Route 30

The 2004 Annual Inspections and preliminary development of intermittent HMA repair quantities in 2005 revealed severe deterioration of the pavement west of Illinois Route 251. It was decided to accelerate the reconstruction of this pavement that was originally programmed in 2006. The reconstruction included the removal of the original HMA overlay, the rubblization of the original concrete base pavement, and the application of a 6 inch HMA overlay. The rubblization consisted of breaking the original concrete pavement into baseball-size and smaller pieces. The intent of this reconstruction is the eventual removal of 2 inches of HMA overlay and the application of an additional 6 inch HMA overlay for a total HMA thickness of 10 inches.

The pavement west of Illinois Route was omitted from the inspections during 2016 due to ongoing construction operations as part of the placement of the final asphalt layer within this section which was completed in 2016. It is anticipated that this work will have addressed all previously noted deficiencies within this section including the shoulder pavement which was reconstructed as part of the aforementioned work.

Veterans Memorial Tollway (I-355)

The 17.5-mile Veterans Memorial Tollway (I-355) north of Interstate 55, originally referred to as the North-South Tollway until 2007, was constructed in 1988 and consisted of two lanes in each



direction except between Maple Avenue and Butterfield Road which consisted of three lanes in each direction. The pavement from Toll Plaza 89 (Boughton) to Maple Avenue and from Butterfield Road to North Avenue was widened to three lanes in each direction in 1994 and 1996, respectively. The pavement from Boughton Road to Interstate 55 was widened to three lanes in each direction in 2007 as part of the Veterans Memorial Extension project discussed later in this report. The pavement from Interstate 88 to 75th Street was widened to four lanes in each direction in 2008 and 2009. As part of these 2008 and 2009 widening projects, an HMA overlay was also added to the original three lanes. Rehabilitation of the pavement outside the limits of the aforementioned widening projects from North Avenue to Interstate 88 and from 75th Street to Boughton Road was completed in 2010 and included the placement of an SMA overlay to all lanes in each direction.

The majority of this pavement was rated in "excellent" to "good" condition (CRS) with an RSL rating of 5 to 19 years. The areas north of the Interstate 55 interchange were rehabilitated in 2010 and 2013, which has served to extend the remaining service life and improve the CRS ratings. A subsequent rehabilitation of this pavement including resurfacing and base pavement patching is programmed to occur in 2018 to 2020. It is anticipated that the work completed in 2010 and 2013 will extend the RSL of this pavement until this programmed rehabilitation work without need for extensive interim repairs.

Veterans Memorial Tollway (I-355) South Extension

The 12.3-mile Veterans Memorial Tollway (I-355) South Extension was constructed in 2007 as a southern extension to the original Veterans Memorial Tollway (I-355) south of Interstate 55 to Interstate 80 and consists of three lanes in each direction. Upon completion of the extension construction, the entire route was memorialized as the Veterans Memorial Tollway. This extension serves 13 municipalities/townships in three counties, and provides a regional connection that improves north-south mobility between Interstate 55 and Interstate 80.

The majority of this pavement was rated in "excellent" to "transitional" condition (CRS) with an RSL rating of 20 or more years.

Elgin O'Hare Western Access (IL-390)

The existing 6.1-mile Elgin O'Hare Western Access (IL-390), originally referred to as the Elgin O'Hare Expressway until 2013, was constructed in 1993 by the Illinois Department of Transportation (IDOT) and consisted of two lanes in each direction between US Route 20/Lake Street and IL Route 53/Rohlwing Road. The pavement east of US Route 20/Lake Street to IL Route 53/Rohlwing Road was rehabilitated and widened to three lanes in each direction in 2014 to 2016. Tolling of this section commenced in July 2016 designating this route under the jurisdiction of the Illinois Tollway.

The Consulting Engineer performed an inventory of the major assets including the pavement, bridges, structural walls, overhead sign structures, ITS and facilities along the existing 6.1-mile Elgin O'Hare Western Access (IL-390). Since this route was under construction through July 2016, no inspections were performed. It is anticipated that annual inspections by the Consulting Engineer along this corridor shall commence in 2017.

The current capital programs include the extension of this route east to an interchange with the future Elgin O'Hare Western Bypass (I-490) which is anticipated to connect the Jane Addams Memorial Tollway (I-90) to the Tri-State Tollway (I-294) along the western border of O'Hare International Airport. Construction of this route extension commenced in 2014 and is



programmed to complete in 2017 to York Road. It is antipated that the north leg of the Elgin O'Hare Western Bypass (I-490) to the Jane Addams Memorial Tollway (I-90) will be constructed through 2025 while the south leg to the Tri-State Tollway (I-294) will be constructed through 2022.

2.2 Roadway Appurtenances

The Illinois Tollway roadway appurtenances are visually inspected annually by the Consulting Engineer. This inspection consisted of the recording of visible deficiencies from the edge-of-shoulder to the right-of-way fence including the drainage systems and all safety appurtenances. Repair quantities were then estimated and prioritized based on the level of severity. These quantities are used to assist the Maintenance Division in scheduling work activities and the Engineering department in scheduling future contracts. Based upon this information, an overall condition rating was assigned for each area. The overall condition ratings utilized for the visual inspections are provided in the following table.

Table 4: Roadway Appurtenances Inspection Ratings Summary

Rating	Description
Excellent	No deficiencies requiring repairs other than preventative maintenance noted.
Good	Deficiencies noted requiring repairs typically within the capabilities of the Illinois Tollway Maintenance Division.
Fair	Deficiencies noted requiring repairs by Contract or by the Illinois Tollway Maintenance Division. Deficiencies requiring repairs by Contract are typically beyond the capabilities of the Illinois Tollway Maintenance Division due to size, quantity, or repair process.
Poor	Deficiencies noted throughout which are beyond the capabilities of the Illinois Tollway Maintenance Division due to size, quantity, or repair process.

Drainage Systems

Visual inspection of the Illinois Tollway roadway drainage systems is performed annually during the spring and summer months. This inspection consists of the recording of visible deficiencies of the drainage structures, crossing culverts, slopes, ditches and vegetation.

The drainage systems throughout the Illinois Tollway system are generally in excellant to fair condition. The majority of the embankment slopes are stable. Typical deficiencies noted during the inspections included concrete headwall issues; drainage structures requiring cleaning; drainage structures requiring repair due to heaving or sinking which may have been caused by expansion and contraction of the pavement or gutter during the summer months; tire rutting, erosion of slopes; and ditches identified requiring cleaning or restoration due to erosion. The specific deficiencies identified during the inspections are documented in the Annual Field Inspection Reports prepared for each Maintenance Section. Corrective repairs are recommended to be performed by the Illinois Tollway Maintenance Division within their capabilities. All deficiencies beyond the capabilities of the Maintenance Division are recommended for inclusion with any future contracts.

Closed drainage systems are typical throughout the urban areas systemwide. Only limited inspections can be performed on closed drainage systems due to limited access, therefore it is recommended to have these televised and/or flushed to obtain better inspection data and to

determine the general condition of these systems. This work commenced in 2014 and will continue annually thereafter as required. In areas in which roadway rehabilitation work has been programmed, televising of the closed drainage systems has been programmed to occur prior to the design development stage of subsequent roadway rehabilitation to identify areas of concern so that they may be addressed as part of the programmed roadway construction.

Crossing culverts are inspected for functionality, obstructions and conveyance. The crossing culverts throughout the Illinois Tollway system are generally structurally sound. However, some have exposed reinforcement bars, misaligned wingwalls, honeycombing of the concrete surface, open joints, deterioration of the metal pipe (metal pipe culverts), or require cleaning. The crossing culverts not replaced during recent reconstruction or rehabilitation projects may in some cases be over 50 years old.

The deterioration of Corrugated Metal Pipes (CMPs) continues to be a major concern regarding the drainage structures systemwide. The deterioration typically occurs along the flow line or at the joints of the pipe. This causes backfill material and soil to erode through the pipe during rain events creating voids beneath the roadway. As the volume of these voids increases, the probability of roadway pavement slab settlement or failure also increases. In many cases, these pipes may have been extended due to roadway widening or other construction. Although the ends of these pipes may appear in excellent condition, further examination reveals deterioration of the original pipe and separation of the joints where the original pipe joins the new.

Due to the collapse of several CMP crossing culverts, the Consulting Engineer completed a detailed systemwide inspection of all culverts which cross beneath Illinois Tollway pavement with a diameter of three feet or greater in 2007. The purpose of this inspection was to identify CMP culverts that require re-lining, repair or replacement. Culverts classified as bridges by the Federal Highway Administration (FHWA) were not included in the inspection and are included with the bridge inspections.

To date, many CMPs have been replaced or lined as part of reconstruction or rehabilitation contracts. Additionally, two repair/lining contracts were completed in 2010 to repair or line CMPs with a diameter of three feet or greater that cross beneath pavement. These contracts have addressed some major concerns with crossing CMPs. However, smaller diameter and non-mainline crossing CMPs still require repair or replacement in future contracts.

Due to the large quantity of CMPs located throughout the Illinois Tollway system and the over 50 years of changing roadways, not all CMPs may have been identified for repair or replacement in the initial contracts. It is recommended that replacement or repair/lining of CMPs systemwide continue in ongoing and future contracts as they are identified. If there are no programmed Capital Program projects in the near future, it is recommended that these drainage structures be televised, flushed and repaired in a systemwide contract.

The current Capital Programs include funds for drainage and safety improvements which are anticipated to include the repair or replacement of identified CMPs. Additionally, areas of programmed reconstruction are anticipated to include replacement of CMPs within the limits of construction.

Safety Appurtenances

Visual inspection of the Illinois Tollway roadway safety appurtenances is performed annually during the spring and summer months. This inspection consisted of the recording of visible deficiencies of the concrete barriers, guardrails/terminals, cable median barriers, impact



attenuators, delineators and reflectors, roadway lighting and ITS systems, right-of-way fence, ground mounted traffic signs, pavement markings and raised pavement markers.

Concrete Barriers, Guardrail/Terminals, Cable Median Barriers, and Impact Attenuators:

The concrete barriers, guardrails, cable median barrier systems, and impact attenuators throughout the Illinois Tollway system are generally in excellent to fair condition. The specific deficiencies identified during the inspections are documented in the Annual Field Inspection Reports prepared for each Maintenance Section. Corrective repairs are recommended to be performed by the Illinois Tollway Maintenance Division within their capabilities. All deficiencies beyond the capabilities of the Maintenance Division are recommended for inclusion with any future contracts.

The guardrail/terminals within the limits of Capital Program reconstruction/rehabilitation projects have been upgraded as applicable. However, guardrail/terminal installations outside of these areas and in some cases within the limits of rehabilitation contracts, as well as along interchange ramps have generally not been upgraded, do not conform to the current Illinois Tollway standards, and in some instances have not been successfully tested under the requirements of National Cooperative Highway Research Program (NCHRP) Report 350. Some of these guardrail/terminal installations have mechanical deficiencies which the Illinois Tollway Maintenance Division works diligently to repair. Additionally, Illinois Tollway policy requires that any guardrail/terminal safety concerns or damages as a result of vehicular accidents be addressed within 24 hours, though procurement requirements for new material sometimes prohibit this.

It should be noted that the FHWA does not require replacement of any safety appurtenance with new standards just for the sake of replacing. Installations of safety appurtenances are considered acceptable if they were installed according to the standard at the time of installation. In other words, if the safety appurtenance was crash-worthy at the time of installation, then it is still considered crash-worthy.

Guardrail standards are regularly updated to reflect current crash test data and new technologies. The current Illinois Tollway guardrail standards were developed in conformance with the requirements of NCHRP Report 350. In 1993, NCHRP Report 350 was published by the NCHRP which conducts research in areas of highway planning, design, construction, operation and maintenance nationwide. NCHRP Report 350 presents uniform guidelines for the crash testing of highway safety features, recommends evaluation criteria for the assessment of the crash test results, and presents guidelines for the in-service evaluation of safety features. These guidelines are developed utilizing current technology and the collective judgment and expertise of experts in the field of roadside safety design. NCHRP Report 350 parts A and B are available for free download at:

- http://onlinepubs.trb.org/onlinepubs/nchrp/nchrp rpt 350-a.pdf
- http://onlinepubs.trb.org/onlinepubs/nchrp/nchrp rpt 350-b.pdf

MASH is an update to NCHRP Report 350, for the purposes of evaluating new safety hardware devices based primarily on changes in the vehicle fleet. Any new or revised highway safety hardware under development as of October 15, 2009 when MASH was published may continue to be tested using the criteria in NCHRP Report 350. However, FHWA stopped accepting or reviewing requests for new or revised highway safety hardware tested using NCHRP 350 criteria after January 1, 2011. In the summer of 2015, AASHTO established sunset dates for



NCHRP Report devices. Based on those dates, W-Beam guardrail installed after January 1, 2018 must comply with MASH criteria.

As stated previously, the FHWA does not require that the safety appurtenances throughout the Illinois Tollway system be upgraded just for the sake of replacing; however the Illinois Tollway has no tort immunity as do many governmental agencies. The Illinois Tollway Risk Management Division works in conjunction with other departments to maintain loss control. Considering these factors and to protect the interests of the Illinois Tollway, it is recommended that all guardrail installations which have not been successfully tested under NCHRP Report 350 requirements continue to be upgraded to the current Illinois Tollway Standard as currently programmed over the next several years. All guardrail/terminals programmed for installation after January 1, 2018 will need to be MASH-tested devices.

The current Capital Programs include funds for drainage and safety improvements systemwide which should include the replacement of non-NCHRP Report 350 compliant guardrail installations. Additionally, areas of programmed reconstruction/rehabilitation are anticipated to include the replacement of non-NCHRP Report 350 compliant guardrail installations within the limits of construction.

Cable median barrier systems are installed west of Deerpath Road on the Reagan Memorial Tollway (I-88), along the Edens Spur (I-94), at the southern terminus of the Veterans Memorial Tollway (I-355), and along the Reagan Memorial Tollway (I-88) connector ramps with the Tri-State Tollway (I-294) commonly referred to as the Mary and Nora ramps. Median cable barrier systems consist of tensioned cables extending between bridges and emergency turnarounds in grassy median locations to minimize the occurrence of vehicles crossing into oncoming traffic. There are few federal standards for median cable barrier systems; however, all installations are inspected to ensure they meet the current industry practices.

Delineators and Reflectors:

The delineators and reflectors throughout the Illinois Tollway system are generally in good to fair condition. Damage to these typically occurs due to traffic accidents or by snowplows. As these inspections typically occur at the end of the winter season, it is common to note large quantities of missing or damaged reflectors. The Illinois Tollway Maintenance Division performs regularly scheduled maintenance on these items systemwide at least twice annually.

The specific deficiencies identified during the inspections are documented in the Annual Field Inspection Reports prepared for each Maintenance Section. Corrective repairs are recommended to be performed by the Illinois Tollway Maintenance Division within their capabilities. All deficiencies beyond the capabilities of the Maintenance Division are recommended for inclusion with any future contracts.

Raised Pavement Markers:

The raised pavement markers (RPMs) throughout the Illinois Tollway system are generally in excellent to fair condition. Areas of missing reflectors or castings were noted during the inspections. As these inspections typically occur at the end of the winter season, it is common to note large quantities of missing or damaged reflectors. The Illinois Tollway Maintenance Division performs regularly scheduled maintenance on these items systemwide on a three year cycle within each individual maintenance section. During this regularly scheduled work, the Maintenance Division replaces damaged or missing reflectors and removes any castings which are damaged or appear as if they may become loose. Since the replacement of missing



castings is typically beyond the capabilities of the Maintenance Division and the replacement of reflectors occurs on an extended cycle, it is recommended that RPMs continue to be included with any future contracts or systemwide contracts.

It should be noted that reconstruction projects occurring from 2007 to 2009 did not include the installation of RPMs while a study was conducted to review their use. In 2012, it was decided to include RPMs as part of all contracts systemwide. In 2013, the contract work commenced for the installation of RPMs in sections of pavement in which they were not originally included. In addition, repair/replacement of RPMs is typically included with the annual systemwide pavement marking contracts.

Pavement Markings:

The pavement markings throughout the Illinois Tollway system are generally in excellent to fair condition. Typical deficiencies noted were missing or damaged sections of pavement markings. The specific deficiencies identified during the inspections are documented in the Annual Field Inspection Reports prepared for each Maintenance Section.

The Illinois Tollway Pavement Management Consultant maintains a Pavement Marking Database (available upon request) which contains historical installation data and retroreflectivity values. These values are updated as new information becomes available. The retroreflectivity values in conjunction with visual inspection and age of the markings is utilized by the Illinois Tollway to determine areas for inclusion in the annual systemwide pavement marking contract and the scheduling of future contracts.

The ongoing annual pavement marking renewal program continues to improve the pavement marking visibility throughout the Illinois Tollway system. As part of this annual program, pavement markings are upgraded and maintained through the use of epoxy paint.

Since pavement marking replacement is typically beyond the capabilities of the Maintenance Division, it is recommended that areas of deficient pavement markings as identified in the visual inspection and areas which exhibit low retroreflectivity be included within the annual systemwide pavement marking contract.

Roadway Lighting System:

The roadway lighting systems throughout the Illinois Tollway system are generally in excellent to fair condition. The majority of the light poles appeared to be plumb with no noticeable movement or tilt. The typical deficiencies noted during the inspections were concrete or helix foundations which have been installed too high (over four inches from finished grade) or installations with improper breakaway devices. These locations are generally not shielded with guardrail and minimize the effectiveness of the breakaway bases installed on the poles by creating a snag point. Additionally, instances of missing light pole handholes with exposed pole wiring were noted.

It is recommended that, as part of any future contracts, designers research available data from the Illinois Tollway and perform a field analysis to determine locations where unshielded light pole foundations installed too high above finished grade and locations where ground mounted light poles do not include sufficient FHWA approved breakaway devices. Based on the results of this research and field analysis, it is recommended that a barrier warrant analysis be performed for all locations where any of the aforementioned deficiencies exist to determine the appropriate course of action.



The specific deficiencies identified during the inspections are documented in the Annual Field Inspection Reports prepared for each Maintenance Section. Corrective repairs are recommended to be performed by the Illinois Tollway Maintenance Division within their capabilities. All deficiencies beyond the capabilities of the Maintenance Division are recommended for inclusion with any future contracts.

Intelligent Transportation System (ITS):

Historically, the inspection of ITS devices on the Illinois Tollway system consisted of a visual inspection as part of the annual general visual inspection of the right-of-way. In 2015, due to the increased deployment of ITS devices throughout the system over the past five years, the Consulting Engineer performed a field inventory of the ITS devices systemwide. The purpose of this inventory was to verify the deployed devices and to confirm that they are functional. This information will allow the Illinois Tollway to accurately account for the number of ITS devices under its jurisdiction and to enable the Consulting Engineer to develop more detailed ITS device inspection and preventive maintenance program.

There are several types of ITS devices deployed throughout the system. These include CCTV, DMS, VDS, RWIS, WIM sites and Flashing Beacons. Each device that was inventoried was also given a basic inspection to gain an understanding of the process and required data fields.

In 2016, the Illinois Tollway had the following ITS devices deployed system:

Device Type	ссту*	DMS	VDS	RWIS	WIM	FLASHER	Total
Quantity	1,015	48	350	18	5	6	1,442

^{*} CCTV devices consist of ITS, exterior security, interior security, toll plazas and shared use cameras.

Beginning in 2016, basic inspections of all ITS devices systemwide are performed annually while in-depth inspections are performed annually on one quarter of the ITS devices systemwide. The basic inspection consists of a ground level visual inspection of the device and control components as well as verification that the device is communicating with TIMS. The indepth inspection includes an arms-length detailed inspection of the device and control components including inventory verification and operational verification.

Right-of-Way Fence:

The right-of-way fence throughout the Illinois Tollway system is generally in excellent to fair condition. Recent reconstruction projects have included the replacement of existing four foot high field right-of-way fence with the current Illinois Tollway standard six foot high chain-link fence. This type of fence is more compatible with the continued development of properties adjacent to the roadway and serves as a better barrier to pedestrians and animals from entering the Illinois Tollway property.

The majority of right-of-way fence along the Tri-State Tollway (I-294/I-94) and the Reagan Memorial Tollway (I-88) and all of the Veterans Memorial Tollway (I-355) has been upgraded to the current Illinois Tollway standard chain-link fence as required. Additionally, approximately half



of the Jane Addams Memorial Tollway (I-90) has been upgraded to the current Illinois Tollway standard chain-link fence as required. The Illinois Tollway follows guidelines for land use such that fencing in the vicinity of residential or public access is to be upgraded to the current Illinois Tollway standard six foot chain-link fence; whereas fencing located in rural or other areas not readily accessible such as farm fields may remain with the four foot high field fence.

It is recommended that the original four foot high field fence continue to be upgraded, where necessary, to the current Illinois Tollway standard six foot high chain-link fence as major projects are programmed.

The specific deficiencies identified during the inspections are documented in the Annual Field Inspection Reports prepared for each Maintenance Section. Corrective repairs are recommended to be performed by the Maintenance Division within their capabilities. All deficiencies beyond the capabilities of the Maintenance Division are recommended for inclusion with any future contracts.

Ground Mounted Traffic Signs:

The ground mounted traffic signs throughout the Illinois Tollway system are generally in good to fair condition. Damage to these signs typically occurs due to traffic accidents or by snowplows. The Illinois Tollway Sign Shop repairs or replaces these signs as damage occurs. Additionally, instances were noted at which wooden ground mounted traffic sign posts are either installed with incorrectly placed or missing breakaway holes.

The specific deficiencies identified during the inspections are documented in the Annual Field Inspection Reports prepared for each Maintenance Section. Corrective repairs are recommended to be performed by the Maintenance Division within their capabilities. All deficiencies beyond the capabilities of the Maintenance Division are recommended for inclusion with any future contracts.

Please note: The ground mounted traffic sign inspection does not include overhead sign structures which are discussed elsewhere within this report. In addition, traffic signs are only rated based upon visual inspection of the physical condition. Retroreflectivity measurements are not taken as part of these inspections and are not accounted for in the ratings assigned.

New standards were developed for milepost markers across the nation per the Manual on Uniform Traffic Control Devices (MUTCD). Therefore, the Illinois Tollway Maintenance Division developed a new milepost marker standard conforming to the MUTCD standards while meeting the needs of field staff and patrons. These new milepost markers were placed at quarter mile increments instead of the historic past half mile increments on all routes by December of 2009, with the exception of the Jane Addams Memorial Tollway in which the new markers were installed in October 2010. The Illinois Tollway utilized existing contracts and the Maintenance Division to install the new milepost markers.

Following the construction and establishment of the numbering for the original Illinois Tollway routes, Federal Guidelines for interstate numbering were developed. The Illinois Tollway has investigated re-numbering each route to ensure proper mile marker placement conforming to the Federal Guidelines for interstate numbering. Based on the results of this investigation, the North Tri-State Tollway and the Edens Spur (I-94) mile marker numbering was reversed in December 2009 and the Jane Addams Memorial Tollway (I-90) mile marker numbering was reversed in October 2010. This effort commenced in 2014 and is scheduled for completion in 2015 on most routes with the exception of the Jane Addams Memorial Tollway (I-90) which will



have new markers installed as part of the reconstruction and widening which commenced in 2013 with construction completed in 2016. The reversing of mile marker numbering was coordinated with all outside agencies, particularly those involved in emergency response. Training for the new mile markers was required by internal staff in Dispatch, Maintenance, TIMS, Toll Operations, IT and Engineering.

2.3 Structural Elements

The structural elements inspected throughout the Illinois Tollway system consist of bridges, large culverts, retaining walls, noise abatement walls, sight screen walls and overhead sign structures.

Bridges and Large Culverts

In accordance with FHWA guidelines, bridges throughout the Illinois Tollway system must receive a routine inspection at least every two years. A routine inspection consists of, at a minimum, a complete visual inspection of all major components of the bridge. Routine inspections determine the physical and functional condition of the bridge and identify any changes from "Initial" or previously recorded conditions. Underwater inspections are performed every five years. During routine inspections, inspection of submersed portions of the substructure is limited to observations during low-flow periods. The Illinois Tollway conducted routine bridge inspections each year and the resultant "Structure Inspection Field Reports" were reviewed by the Consulting Engineer.

As part of the inspections, condition ratings are assigned to the deck, superstructure, and substructure components for each bridge inspected. The bridge deck consists of the wearing surface, joints, and parapets. The superstructure consists of beams, diaphragms, and stiffeners. The substructure consists of piers, abutments, bearings, foundations, slope and crash walls, and piling.

It should be noted that many of the bridge decks which pass over the Illinois Tollway are not under the Illinois Tollway's jurisdiction. However, these bridge decks are included with the inspection as an informational courtesy to the responsible agency.

The FHWA classifies culverts as bridges if the span of the culvert is at least 20 feet when measured along the centerline of the roadway. Therefore, all Illinois Tollway culverts that meet this criterion are also inspected at a minimum every two years as part of the bridge inspections and are assigned a condition rating similar to that of the bridges. A Health Index, as described below, is then determined from this condition rating. The Health Index for culverts is directly related to the condition ratings used for the annual bridge inspections. This rating is an allencompassing review of the culvert elements and only recorded as a single rating value. In 2009, the Health Index calculation for culverts was changed to follow the same description as bridges.

There are currently 676 structures classified as bridges throughout the Illinois Tollway system. Of these, there are 603 vehicular bridges, six railroad bridges, 58 culvert bridges, one land bridge, three pedestrian bridges, and five over-the-road oasis structures. Of these structures, 359 were inspected by the Illinois Tollway in 2016.

The bridge inventory is revised on an as needed basis to account for new construction, demolition and/or ownership transfers to other agencies. The bridge inventory revisions in 2016 for bridge structures under the jurisdiction of the Illinois Tollway include:



Thirty six vehicular bridges were added to the inventory:

- Bridge 1600: EW US 20 (Lake St.) over Elgin-O'Hare Western Access (IL-390)
- Bridge 1601: EB Elgin-O'Hare Western Access (IL-390) over Metra/Wetlands
- Bridge 1602: WB Elgin-O'Hare Western Access (IL-390) over Metra/Wetlands
- Bridge 1603: NB Gary Avenue Ramps over IL-390 and Ramp D
- Bridge 1604: SB Gary Avenue Ramps over IL-390 and Ramp D
- Bridge 1605: EB Elgin-O'Hare Western Access (IL-390) over Springinsguth Rd.
- Bridge 1606: WB Elgin-O'Hare Western Access (IL-390) over Springinsguth Rd.
- Bridge 1606A: WB Elgin-O'Hare Western Access (IL-390) over Springinsguth Rd.-Ramp
- Bridge 1607: EB Elgin-O'Hare Western Access (IL-390) over Irving Park Rd. (IL 19)
- Bridge 1608: WB Elgin-O'Hare Western Access (IL-390) over Irving Park Rd. (IL 19)
- Bridge 1609: EB Elgin-O'Hare Western Access (IL-390) over Rodenberg Rd.
- Bridge 1610: WB Elgin-O'Hare Western Access (IL-390) over Rodenberg Rd.
- Bridge 1611: EB Elgin-O'Hare Western Access (IL-390) over Wright Blvd.
- Bridge 1612: WB Elgin-O'Hare Western Access (IL-390) over Wright Blvd.
- Bridge 1613: EB Elgin-O'Hare Western Access (IL-390) over Mitchell Blvd.
- Bridge 1614: WB Elgin-O'Hare Western Access (IL-390) over Mitchell Blvd.
- Bridge 1615: EB Elgin-O'Hare Western Access (IL-390) over RR CP Spur
- Bridge 1616: WB Elgin-O'Hare Western Access (IL-390) over RR CP Spur
- Bridge 1617: NS Roselle Rd. over Elgin-O'Hare (IL-390)
- Bridge 1618: NS Plum Grove Rd. over Elgin-O'Hare (IL-390)
- Bridge 1619: EB Elgin-O'Hare Western Access (IL-390) over Meacham/Medinah Rd.
- Bridge 1620: WB Elgin-O'Hare Western Access (IL-390) over Meacham/Medinah Rd.
- Bridge 1622: NS Elgin-O'Hare Western Access (IL-390) over IL 53/Rohlwing Rd.
- Bridge 1623: Ramp K2, IL Rte. 53 over Ramp G3, I-290
- Bridge 1624: Ramp K1, IL Rte. 53 over Ramp G5, I-290
- Bridge 1626: EB Elgin-O'Hare Western Access (IL-390) over I-290 (Eisenhower)
- Bridge 1627: WB Elgin-O'Hare Western Access (IL-390) over I-290 (Eisenhower)
- Bridge 1629: EW Ramp G3 I-290 over I-290 (Eisenhower)
- Bridge 1632: WB Elgin-O'Hare Western Access (IL-390) over Hamilton Lakes Dr.
- Bridge 1637: EB Elgin-O'Hare Western Access (IL-390) over Salt Creek
- Bridge 1638: WB Elgin-O'Hare Western Access (IL-390) over Salt Creek
- Bridge 1639: EB Elgin-O'Hare Western Access (IL-390) over Mittel Blvd.
- Bridge 1640: WB Elgin-O'Hare Western Access (IL-390) over Mittel Blvd.
- Bridge 1641: Wood Dale Rd. over Elgin-O'Hare Western Access (IL-390)
- Bridge 1642: EB Elgin-O'Hare Western Access (IL-390) over Lively Blvd.
- Bridge 1643: WB Elgin-O'Hare Western Access (IL-390) over Lively Blvd.

Two culvert bridges were added to the inventory:

- Bridge 533C: EB Jane Addams Memorial Tollway (I-90) over Higgins Creek, Tributary A
- Bridge 1602C: EB Elgin-O'Hare Western Access (IL-390) over W. Branch DuPage River

There are bridges located within the jurisdiction limits of the Illinois Tollway that are entirely under the jurisdiction of another agency. As of 2015, these bridges have been omitted from the Illinois Tollway bridge inventory. Since these bridges cross over Illinois Tollway roadways, they are informally inspected for safety. Formal inspections are conducted and submitted to the FHWA by the responsible agency. The following eight bridges are entirely under the jurisdiction and maintained by another agency:



Illinois Department of Transportation

- Bridge 197C: Tri-State (I-294/I-80) over Calumet Union Drainage Ditch
- Bridge 198: EN I-80 Ramp A over Tri-State Tollway (I-294/I-80)
- Bridge 521: I-290/IL Route 53 over Jane Addams Memorial Tollway (I-90)
- Bridge 1146: NB I-39 over Reagan Memorial Tollway (I-88)
- Bridge 1146A: SB I-39 over Reagan Memorial Tollway (I-88)
- Bridge 1621: SE Ramp G1 I-290 over WB IL-390 to EB I-290 (Ramp G7), IL-390, I-290
- Bridge 1625: NW Ramp G5 over I-290 & IL-390
- Bridge 1628: SE Ramp G1 I-290 over WB IL-390 to EB I-290 (Ramp G7)

Chicago Transit Authority (CTA)

- Bridge 366A: EB CTA O'Hare Rapid Transit over Tri-State Tollway (I-294)
- Bridge 366B: WB CTA O'Hare Rapid Transit over Tri-State Tollway (I-294)
- Bridge 366C: CTA O'Hare Rapid Transit over NW I-90 Ramps M & P

DuPage County Division of Transportation

• Bridge 1408: Great Western Trail pedestrian bridge over Veterans Memorial Tollway (I-355)

Illinois Department of Conservation

Bridge 702: Rock Cut State Park over Jane Addams Memorial Tollway (I-90)

The FHWA guidelines do not include bridge deck ratings in the determination of the overall Sufficiency Rating. Therefore, the deck is not typically the driving force behind replacement. However, the deck is important in the programming of repair work based on general aesthetics and rideability. The deck is also the most visible bridge component to the traveling motorist/patron. Since the Illinois Tollway is patron-oriented and bridge deck repairs, other than minor deterioration, are typically beyond the capabilities of the Illinois Tollway Maintenance Division, the deck should be accounted for in the overall bridge condition rating.

Considering this, the Consulting Engineer created a Health Index in order to more appropriately quantify the condition of the bridges throughout the Illinois Tollway system. The Health Index is a weighted representation of the deck, superstructure and substructure ratings based on field inspections and is intended to give an overall indication of the structural integrity of a bridge. A higher weight is placed on the deck rating because the deck tends to deteriorate faster than the other components of the bridge.

The Health Index is a number on a scale from 0 to 100 with 100 being the best. It does not consider the individual ratings of components such as joints, diaphragms or bearings, though these ratings are generally used to develop future repair contracts. The Health Index replaces the "Overall Condition" rating that had been used prior to 2005 to classify the bridges. The following table provides descriptions of the bridge Health Index numbers.

H.I.	Description
≥90	No problems or some minor problems noted. No action required.
89 – 80	Some areas of minor deterioration. Minor repair by Maintenance or Contract would prevent additional deterioration.
79 – 70	Structural elements are sound but exhibit minor section loss or deterioration. Repair Contract likely needed within 5 years.
69 – 60	Advanced section loss. Repair Contract should be initiated within 2 years.
< 60	Advanced loss of section and deterioration. Local failures possible. Immediate attention needed.

The following table illustrates the bridge inspection Health Index summary. Since the bridges are on a two-year inspection cycle, the table illustrates the health index rating for all bridges inspected in 2015 and 2016.

Table 6: Bridge Inspection Summary

rainte et Ettage inspection canimaly					
Health Index	2015	2016	Total		
≥90	274 (91.3%)	287 (79.9%)	561 (85.1%)		
80-89	22 (7.3%)	48 (13.4%)	70 (10.6%)		
70-79	4(1.3%)	22 (6.1%)	26 (3.9%)		
60-69	-	2 (0.6%)	2 (0.3%)		
<60	-	-	-		
Total	300	359	659		

Two bridges have a Health Index indicating repairs are necessary within two years. Bridge 125 is scheduled for reconstruction in 2018. Bridge 226 has a repair contract scheduled in 2017 to perform interim repairs until the bridge is reconstructed in 2024 to 2025 as part of the Central Tri-State Tollway (I-294) reconstruction.

Of the 26 bridges with a Health Index of 70-79, the majority are programmed for repair within the next five years. However, a number of these bridges are located within the Central Tri-State (I-294) corridor which is programmed for reconstruction in 2024 to 2025. Depending on the nature of the deficiencies noted, some of the bridge structures may be included with these contracts. These structures will continue to be monitored and if required, will be included for repair in advance of this programmed reconstruction.

In 2016, the Consulting Engineer performed an in-depth inspection of 88 bridges throughout the Illinois Tollway system. In-depth inspections are performed by the Consulting Engineer at those bridges most in need of repair as identified in the previous year's biennial inspection by the Illinois Tollway and which are not already programmed into a repair contract or were identified for monitoring. The in-depth inspection is conducted in addition to the biennial inspection. If a railroad bridge was scheduled for inspection, the adjacent twin bridge was also inspected while permission for railroad site access was available. Additionally, the Illinois Tollway has requested that the Consulting Engineer also inspect Fracture Critical bridges carrying highway traffic. Indepth inspections are generally not performed for bridges included in current design or

construction contracts. The intent of the in-depth inspection is to gather defect repair quantities in order to develop anticipated costs and contract scopes for future bridge repair projects. The Consulting Engineer has provided the Illinois Tollway with repair recommendations resulting from the in-depth inspections in 2016 and a grouping of the bridges into recommended contracts for design and construction.

Bridge deck age is also an indicator of the amount of bridge work that may be required in the future. The typical expected service life of a bridge deck is between 40 to 50 years. It is recommended that bridge decks aged over 40 years be replaced during the next repair cycle to reduce the need and frequency of interim repairs. The following table provides the number and percentage of bridge decks throughout the Illinois Tollway system within various age categories. To date, the bridge decks aged over 40 years are programmed for reconstruction as part of the multi-year systemwide budget or the Capital Program.

Table 7: Bridge Deck Age

	Age	Number of Decks	Percent of Total
	Over 40 Years	133	21.7%
Bridge	25 to 40 Years	60	9.8%
Decks:	1 to 25 Years	355	57.8%
	Under 1 Year	66	10.7%
Total		614*	100%

^{*} This bridge deck age summary does not include bridge culverts or oasis bridges.

Structural Walls

Structural walls include retaining walls, noise abatement walls and sight screen walls. Visual inspections of the structural walls located throughout the Illinois Tollway system are performed annually. Due to the number of structures to be inspected, the effort is scheduled as a multi-year task. The structural walls throughout the Illinois Tollway system are generally inspected on a four-year cycle. However, newly constructed structures or those last rated in excellent condition may be inspected on a slightly extended cycle due to the expectation of their remaining in excellent condition for several years. Approximately, one quarter of Illinois Tollway structural walls are inspected each year.

A total of 134 structural walls consisting of 68 retaining walls, 59 noise abatement walls and 7 sight screen walls were inspected in 2016 on the Tri-State Tollway (I-294) from milepost 39.3 (near Canadian Pacific RR) to milepost 52.75 (near the north terminus of I-294), on the Tri-State Tollway (I-94) from milepost 1.05 (near Old US 41) to milepost 25.25 (near Eden's Spur Ramp) and on the Eden's Spur (I-94) from milepost 26.2 (near Eden's Toll Plaza 24) to milepost 29.15 (near Union Pacific RR). Detailed reports were prepared and submitted under a separate cover for these structural walls.

An overall condition rating is assigned for each structural wall inspected. In order to improve objectivity and uniformity between maintenance sections and inspectors, a condition rating system was developed for the structural wall inspections. The condition ratings utilized for the structural wall inspections are included in the following table.

Table 8: Structural Wall Inspection Condition Rating Summary

Rating	Description
Excellent	There are no problems noted.
Good	Good condition exists with only minor problems noted.
Fair	Fair condition exists with minor section loss, cracking or spalling observed.
Poor	Poor condition exists with signs of advanced deterioration, section loss, wide cracks, water seepage, and out of plumb but stable condition. Wall requires close monitoring.
Critical	Critical condition exists with major defects, significant deterioration and section loss, obvious vertical or horizontal movement affecting wall stability exists. Wall requires replacement or immediate attention.

Deficiencies noted at structural walls assigned a condition rating excellent to fair are typically minor and do not require immediate attention. These deficiencies are typically addressed by the Maintenance Division or are included in a future contract. Therefore, recommendations are only provided for structural walls assigned a condition rating of poor to critical since those deficiencies typically require either monitoring or immediate attention.

The following table summarizes for all structural walls inspected during the previous four year cycle. In addition, the table accounts for any special inspections conducted in interim years to ensure the severity of noted defects has not increased.

Table 9: Structural Wall Inspection Summary

Inspection Year	2013	2014	2015	2016
Total Walls Inspected	156	203	132	134

There are a number of projects ongoing or recently completed systemwide as part of the current Capital Programs which include the reconstruction of existing or the construction of new structural walls. Many of these structures are not accounted for in the Structural Wall Inspection Summary over the previous four years provided herein because they have not been phased into the inspection schedule. It is expected that these structural walls are and will remain in excellent condition for several years. These structural walls will be accounted for and phased into the inspection schedule over the next four year inspection cycle.

The majority of structural walls throughout the Illinois Tollway system have generally been assigned a condition rating of excellent to fair over the previous four year inspection cycle. There were 65 structural walls systemwide assigned a condition rating of poor and three which were assigned a condition rating of critical during this period. The three structural walls assigned a condition rating of critical are scheduled for repair in 2017 as part of contract RR-16-5716.

The structural walls assigned a condition rating of poor are typically programmed for repair

within two years of the inspection. In some cases, repairs are delayed to coincide with adjacent work when prudent. Of the structural walls last assigned a condition rating of poor, 7 have been repaired, 21 have been transmitted to the Illinois Tollway Maintenance Division for repair and 36 are programmed to be included within upcoming repair contracts. One additional structural wall is being monitored by the Consulting Engineer prior to recommending further action.

Overhead Sign Structures

Visual inspections of the overhead sign structures located throughout the Illinois Tollway system are performed annually. Due to the number of structures to be inspected, the effort is scheduled as a multi-year task. The overhead sign structures throughout the Illinois Tollway system are generally inspected on a four-year cycle. However, newly constructed structures or those last rated in excellent condition may be inspected on a slightly extended cycle due to the expectation of their remaining in excellent condition for several years. Approximately, one quarter of Illinois Tollway overhead sign structures are inspected each year.

An overall rating is assigned for each overhead sign structure inspected. In order to improve objectivity and uniformity between maintenance sections and inspectors, a condition rating system was developed for the overhead sign structure inspections. The condition ratings utilized for the overhead sign structure visual inspections are included in the following table.

Table 10: Overhead Sign Structures Inspection Condition Rating Summary

Rating	Description
Excellent	There are no problems noted.
Good	Good condition exists with only minor problems noted. Rust or foundation cracking observed.
Fair	Fair condition exists with the following: loose bolts, missing safety chains, damaged lighting, sign legend/background problems, etc.
Poor	Poor condition exists with signs of moderate structural cracking or collision damage. Sign structure requires monitoring.
Critical	Critical condition exists with major structural defects or loose components that could fall on roadway. Overhead sign requires immediate attention.

Deficiencies noted at overhead sign structures assigned a condition rating of excellent to fair are typically minor and do not require immediate attention. These deficiencies are typically addressed by the Maintenance Division or are included in a future contract. Therefore, recommendations are only provided for overhead sign structures assigned a condition rating of poor to critical since those deficiencies typically require either monitoring or immediate attention.

The following table illustrates for all overhead sign structures inspected from 2013 to 2016. In addition, the table accounts for special inspections conducted in interim years to ensure the severity of noted defects has not increased.

Table 11: Overhead Sign Structure Inspection Summary

Inspection Year	2013	2014	2015	2016
Total Sign Structures Inspected	112	166	176	188

The majority of overhead sign structures throughout the Illinois Tollway system have generally been assigned a condition rating of excellent to fair over the previous four year inspection cycle. There were 3 overhead sign structures systemwide assigned a condition rating of poor and none which were assigned a condition rating of critical during this period. Of the overhead sign structures last assigned a condition rating of poor, these three still require repairs. Of these, one is included in a DUR contract for repairs. The remaining two overhead sign structures will be replaced in 2018 as part of the programmed Tri-State Tollway (I-94) pavement preservation project in 2018.

There are a number of projects ongoing or recently completed systemwide as part of the current Capital Programs which include the reconstruction of existing or the construction of new overhead sign structures. Many of these structures are not accounted for in the Overhead Sign Structure Inspection Summary over the previous four years provided herein because they have not been phased into the inspection schedule. It is expected that these overhead sign structures are and will remain in excellent condition for several years. These structural walls will be accounted for and phased into the inspection schedule over the next four year inspection cycle.

2.4 Facilities

Visual inspections of the facilities located throughout the Illinois Tollway system are performed annually by the Illinois Tollway's Consulting Engineer. The inspection consists of the recording of visible deficiencies of all facility elements including but not limited to buildings, tunnels, canopies, and sites with associated appurtenances. Facilities that are inspected include maintenance facilities, toll plazas, telecommunications buildings, oases and miscellaneous facilities.

Due to the number of Illinois Tollway facilities of various complexities to be inspected, the effort is scheduled as a multi-year task. The facilities throughout the Illinois Tollway system are generally inspected on a four-year cycle. However, newly constructed facilities or facilities last rated in excellent condition may be inspected on a slightly extended cycle due to the expectation of these facilities remaining in excellent condition for several years. Approximately, one quarter of Illinois Tollway facilities are inspected each year.

The objective of these inspections is to assess the general condition of Illinois Tollway facilities and associated site elements, identification of elements requiring remedial work, to make repair or replacement recommendations, and an evaluation of the remaining useful life. The data provided by these inspections is utilized by the Illinois Tollway in programming repairs and replacements of various facility components and to aid the Illinois Tollway Building Maintenance Division in planning and estimating maintenance repairs. The evaluations and recommendations are based upon visual observations, discussions with Illinois Tollway Building Maintenance Division personnel, and the reviews of available reports. Emphasis is given to the identification

of specific issues identified by on-site personnel experienced with the actual operating conditions of the facility. No destructive or non-destructive testing is performed and no physical samples are collected as part of these inspections.

An overall condition rating is assigned for each facility inspected. Additionally, a separate condition rating is also typically assigned to each associated facility element. In order to improve objectivity and uniformity between facilities inspected and inspectors, a rating system was developed. Based upon the assigned condition rating, the future inspection schedule for each facility may either remain on a four-year cycle or be recommended for more near-term inspections. The overall condition ratings utilized for the visual inspections are provided in the following table.

Table 12: Facilities Inspection Ratings Summary

Tuble 12. I definited inspection realings cultimary				
Rating	Description			
Excellent	 All four conditions must be exhibited: New Facility or component No repair required Condition like new Component performing as intended 			
Good	 All three conditions must be exhibited: Facility is performing essentially as intended Minor repair required (i.e. paint, clean, patching, etc.) Less than 25% of the replacement cost of the facility or component is required to return the component to intended condition 			
Poor	 Any condition exhibited may be cause for rating: Facility is approaching end of useful life Major components need extensive repair / replacement work 25% - 50% of the replacement cost of the system or component is required to return the component to intended condition 			
Critical	 Any condition exhibited may be cause for rating: System or component is non-functioning Safety or environmental concerns are prevalent (If component exhibits safety or environmental concerns, entire system will be graded as critical) More than 50% of the replacement cost of the facility or component is required to return the component to intended condition 			

Many of the facilities located throughout the Illinois Tollway system are over fifty years old and are candidates for rehabilitation or replacement of their component systems. Renovation work performed at these facilities has enabled them to continue to function. Architectural and site improvements have been made to maintenance facilities on an "as needed" basis through capital improvement projects. In addition, the I-PASS implementation program has enabled many upgrades, renovations, and replacement of toll plazas. To date, all mainline toll plazas have been reconstructed or rehabilitated to accommodate ORT. Although the inspected facilities are functional, the condition of the major systems (mechanical, electrical, HVAC, plumbing, roofing, etc.) continues to deteriorate resulting in inefficiencies and higher operational costs.

Illinois Tollway Building Maintenance Division forces provide necessary day to day repairs of facilities to the extent possible. More intensive repair and rehabilitation work is performed as part of Capital Programs.

Maintenance Facilities and Miscellaneous Facilities

The maintenance facilities typically consist of garages, offices, salt domes, gas pumping facilities, storage buildings, telecommunication towers and other components.

The Consulting Engineer completed an assessment for each maintenance facility throughout the system in 2006 and 2007. These assessments reviewed the functionality, efficiency and condition of the sites, buildings, and all associated components located within and made recommendations for improvement or replacement. Details of these assessments are available in the respective Assessment and Recommendation Report for each maintenance facility.

Utilizing the Assessment and Recommendation Report, a major Facilities' Capital Program to repair or replace a number of maintenance facility buildings began in late 2008. The initial emphasis of this program was the repair of existing systems and the improvement of the working environment for Illinois Tollway employees. These improvements have been and continue to be consistent with the Illinois Tollway's desire for sustainable facilities. A scope and schedule for this ten year program has been approved. However, due to funding restrictions the budget is approved annually thus requiring annual review of the program and prioritization of the repairs.

To date, the following improvements have been made at most of the appropriate maintenance facility buildings as part of the Facilities' Capital Program.

As a result of the adoption of the *Move Illinois* Program, a number of maintenance facilities are programmed for relocation, reconstruction or rehabilitation. Due to this, the emphasis at these facilities has shifted to keep them functional until the programmed reconstruction or rehabilitation. As a result, Professional Service Bulletin No. 12-5 was issued in October 2012 which included contract RR-12-4079 (Maintenance Facilities) that began in 2013. The purpose of this contract is to provide Phase I and II engineering services for the development of a master plan and design/architectural plans for the maintenance facilities. The scope of work includes the following:

- Development of a short-term maintenance repair plan to keep the existing facilities functional until reconstruction or rehabilitation.
- Development of master plans for reconstructed or relocated maintenance facilities.
- Development of the plats of survey for the Maintenance Facility M-4 (Gurnee), M-8 (Naperville) and Elgin-O'Hare Western Access maintenance facilities.
- Development of contract documents for the construction of the maintenance buildings including the finalization of two prototype designs for the reconstructed and relocated maintenance facilities.
- Development of a strategy to maintain facilities and maintenance operations during construction.
- Site investigations and potential remediation.

The improvements completed to date and those anticipated as part of contract RR-12-4079 have been and will continue to be consistent with the Illinois Tollway's desire for sustainable facilities. It is anticipated that the improvements which were not completed as part of the original Facilities' Capital Program will be addressed as part of contract RR-12-4079 as budget permits.

The prototype master plan developed for the reconstruction of maintenance facilities has been implemented at Maintenance Facility M-1 (Alsip). Work commenced in 2014 and was



completed in 2015. This reconstruction did not include the existing salt dome which was previously reconstructed.

In 2001, it was first recommended to program the replacement of deteriorated salt dome roofs throughout the system into a systemwide contract and to replace the vehicle storage building at Maintenance Facility M-1 by 2006. To date, salt dome repair/replacement has been completed at Maintenance Facilities M-1, M-2, M-3, M-4, M-7, M-8, M-11, and M-12 and at the Illinois Route 251 salt dome.

The majority of maintenance and miscellaneous facilities throughout the Illinois Tollway System have generally been assigned a condition rating of good over the previous four year inspection cycle. These facilities typically only require minor repairs and continued routine maintenance. There were four facilities assigned a condition rating of poor during this period.

- Maintenance Facility M-3 (Park Ridge)
- Maintenance Facility M-4 (Gurnee)
- Maintenance Facility M-5 (Arlington Heights)
- Maintenance Facility M-6 (Marengo)

Toll Plazas

The majority of Toll Plazas throughout the Illinois Tollway System have generally been assigned a condition rating of good over the previous four-year inspection cycle. These facilities typically only require minor repairs and continued routine maintenance. There were four Toll Plazas systemwide last rated in poor condition.

- Plaza 31 (O'Hare West)
- Plaza 32 (O'Hare East)
- Plaza 38 (95th Street)
- Plaza 47 (Halsted Street/Illinois Route 1)

Communication Facilities

All communication facilities throughout the Illinois Tollway System have been assigned a condition rating of good over the previous four-year inspection cycle. These facilities typically only require minor repairs and continued routine maintenance.

Oases

All oases throughout the Illinois Tollway System have been assigned a condition rating of good over the previous four-year inspection cycle. These facilities typically only require minor repairs and continued routine maintenance.

2.5 Intelligent Transportation Systems (ITS)

Deployment of Intelligent Transportation Systems (ITS) on the Illinois Tollway began in the late 1980s with installation of Road Weather Information Systems (RWIS) for monitoring atmospheric and pavement conditions during inclement weather. The system was further expanded with the construction of a system-wide fiber optic communications network and the I-PASS electronic tolling initiative in the late 1990s.

Since then, the Illinois Tollway ITS system has been expanded and enhanced in an effort to reduce the incident timeline (the time from once an incident is detected, to the time the incident is cleared and the roadway is returned to normal conditions) to include a systemwide network of

communications, monitoring, and traveler information tools. This system has enhanced the Illinois Tollway's ability to meet the overarching traffic and incident management goals and objectives of improving the mobility, efficiency, and safety of the Illinois Tollway roads.

To date the Illinois Tollway ITS system includes the following primary components:

- System-wide fiber optics and communications equipment.
- Closed Circuit Television (CCTV) camera surveillance for detecting, verifying and monitoring congestion and incidents.
- Dynamic Message Signs (DMS) for providing traveler information such as travel time, roadway conditions and incidents to motorists ahead of major decision points on the roadway.
- Microwave Vehicle Detection System (MVDS) for measuring volume, vehicle speed and roadway lane occupancy on both the mainline and ramps. The data from this detection system provides the basis for the Illinois Tollway's posted travel times.
- Portable Changeable Message Signs (PCMS) for providing traveler information to motorists on a short-term basis or within construction zones.
- Weigh-in-Motion (WIM) to assist overweight vehicle enforcement by measuring the weight of vehicles moving at highway speeds.
- Road Weather Information Systems (RWIS) to assist roadway operations to prepare and respond to snow and ice events by measuring atmospheric and pavement conditions.
- Wireless Queue/Count Stations for automatic queue detection and traffic counting.

These devices and component systems are integrated into a centralized Traffic & Incident Management System (TIMS) software package, which is monitored and controlled from the Traffic Operations Center at the Central Administration (CA) building. The TIMS software package is a management platform that allows operators to monitor traffic conditions in real-time, manage response and clearance of incidents, monitor construction zones, and communicate with a variety of stakeholders including Illinois Tollway staff, other Traffic Management Centers, the media, and directly to the motorist.

Since 2010, the Illinois Tollway's focus has shifted from significant expansion of the ITS system, which coincided with the broader CRP, to filling in gaps in the system with devices to better manage traffic operations, while maintaining and improving the existing assets. While additional deployment was scaled down compared to recent years, the system did continue to expand as part of both standalone ITS projects and the "mainstreaming" of ITS system within larger roadway rehabilitation projects.

Major deployments included the following:

- ITS guide specifications and drawings were developed in 2016 and implemented in construction contracts.
- Improved maintenance and management systems with the goals of reducing system downtime.
- Completed design activities for CCTV gap analysis, queue detection, communication upgrade and continued DMS upgrades within the system.
- Commence design activities for systemwide maintenance design and RWIS maintenance.
- Completed VWIM upgrade of WIM on the Veterans Memorial Tollway (I-355). The system has helped the Illinois State Police enforce overweight commercial vehicle, and collect fines over \$300,000.
- Implemented ITS acceptance process in e-Builder for all ITS devices within construction



- contracts. The process will ensure that ITS devices will be commissioned and integrated with Illinois Tollway ITS system in a timely fashion.
- Completed first annual inspection of the ITS components and developed OCI ratings. These rating will normalize over the next four years once the detailed inspections have been completed on all devices.

Major initiatives planned for 2017 include the following:

- The Illinois Tollway is completing construction of a "smart corridor" along the Jane Addams Memorial Tollway (I-90) corridor as part of the current Capital Programs. This corridor will include a combination of traditional Illinois Tollway ITS devices including CCTV, MVDS and enhanced full color/full matrix DMS capable of illustrating color and graphic messages and new ITS devices including LCS over each lane. The LCS will be capable of indicating if a specific lane or lanes are open (green arrow), closed (red "X") or merging (yellow diagonal arrow). The goal is to increase roadway efficiency and safety through this implementation.
- Commence with active construction contracts for CCTV gap analysis, queue detection, communication upgrade and continued DMS upgrades within the system.

2.6 Environmental Initiatives

The Illinois Tollway is committed to protecting the environment and implementing numerous green initiatives throughout the Illinois Tollway system and its construction projects. In general, recycling and waste reduction is utilized in most construction projects including recycling tires, shingles or waste asphalt surfaces in new HMA pavements or rubblized old concrete in new base materials. The Illinois Tollway is also working with Argonne Laboratories to investigate various solar technologies effectiveness in the upper Midwest. As part of the Illinois Tollway's 15-year Move Illinois program, construction has begun to retrofit maintenance yards to achieve LEED status including better protection of stormwater and introducing Green Infrastructure Practices. During the 2016 calendar year, environmental initiatives throughout the Illinois Tollway included both the continuation of previous commitments along with new programs. The following is a summary.

Systemwide Threatened and Endangered Species Mitigation

The Illinois Tollway continued its endangered species mitigation, as part of previous projects throughout the Illinois Tollway system including the construction of the I-355 South Extension, I-294 and I-90 widening and reconstruction for the Hine's Emerald Dragonfly (Hine's), Eastern Massasauga Rattlesnake (Massasauga) and Black Sandshell Mussel (Sandshell), respectively.

Large scale mitigation efforts associated with the Hine's, including habitat enhancement and creation along with the establishment of a captive rearing program for the species and genetic research on its distribution had been conducted in previous years. Long term mitigation efforts associated with the Hine's emerald dragonfly continued through 2016. The primary effort was the ongoing support of a focused, less labor intensive, captive rearing program with funding to support the program also coming with the United States Fish and Wildlife Service, Illinois Department of Natural Resources and the Forest Preservice District of DuPage County.

Activities associated with the Eastern Massasauga Rattlesnake included a final controlled burn at the Portwine Woods site, owned by the Forest Preserve District of Cook County, in early spring of 2015 and final 100 hour species survey that was conducted in early summer by the Illinois Natural History Survey. A final report of survey activities was provided by the Illinois Natural History Survey in early 2016. The Illinois Tollway has received final close-out on the



Incidental Take Authorization with the Illinois Department of Natural Resources in 2016.

The Illinois Tollway received final concurrence in 2016 from the Illinois Department of Natural Resources that all requirements of the Incidental Take Authorization have been met.

Systemwide Wetland and Waters Mitigation

North Chicago Mitigation Site:

The Illinois Tollway partnered with IDOT on a 160-acre wetland mitigation project in North Chicago. Work at the North Chicago mitigation site commenced in 2010 with the clearing of invasive trees, shrubs, and herbaceous plants. The clearing work allowed for the reestablishment of the native prairie and diverse wetland complex providing a home to endangered species and benefitting a wide range of wildlife. Additional benefits include a deep and fibrous root system that can infiltrate rain water resulting in flood reduction and uptake nutrients resulting in improved water quality within the Des Plaines watershed. Performance measures of the restoration effort are anticipated to be approved by the U.S. Army Corps of Engineers in 2017. Once sign-off has been secured, the Illinois Department of Natural Resources will take over long-term management of the site.

I-294/I-57 Interchange:

The Nature Conservancy is conducting wetland mitigation on 45-acres at the Indian Boundary Prairies to offset isolated wetland impacts, associated with the interchange. The Indian Boundary Prairies are a consortium of sites within the vicinity of the interchange that are dedicated nature preserves.

Fox River Country Day School Forested Fen:

The Illinois Tollway partnered with the City of Elgin and the Forest Preserve District of Kane County for the purchase of a high-quality forested fen wetland, one of two in the State, located at IL Route 25 off of the Jane Addams Memorial Highway (I-90), just north of Trout Park. The site was designated as an Illinois nature preserve in 2014. This marked the first time an Illinois Tollway mitigation site gained this designation. Maintenance on the site, by the Forest Preserve District of Kane County in 2016 consisted of herbicide treatment of invasive species re-sprouts and other undesirable plant species.

Orland Grassland South:

The Illinois Tollway developed, advertised and let a construction contract for the restoration of a 162-acre site near Orland Park known as Orland Grassland South. Restoration activities include native planting and seeding, invasive species control, removal of drain tiles, creation of a snake hibernaculum, and the restoration of a section of tributary to Marley Creek. Public access was provided with the construction of a new entrance road, parking lot, and a path system. The work began in the fall of 2014 and reached substantial completion in October 2015. Vegetative and hydrological maintenance and monitoring is ongoing through 2019.

Formerly farmland, the property is owned by the Forest Preserve District of Cook County and is adjacent to the 960-acre Orland Grassland Preserve, which provides important breeding habitat for grassland birds. The restoration of Orland Grassland South provides an expansion of the important Orland Grassland Preserve INAI site. Approximately 58 acres of wetlands were restored to offset impacts from the reconstruction/widening of Jane Addams Memorial Tollway (I-90).

St. James Farm Stream Restoration:

The Illinois Tollway provided funds to the Forest Preserve District of DuPage County to restore



Spring Brook No. 1 Creek within the St. James Farm Forest Preserve in Warrenville. This was to offset the Elgin O'Hare Western Access (IL-390) corridor construction water impacts. Restoration activities included re-meandering the creek back to its pre-settlement configuration, which has reduced flooding and improved water quality. Restoration also provided aesthetic improvements to enhance the natural setting of the popular recreational site.

The Forest Preserve District of DuPage County awarded the construction contract for the stream restoration effort in early 2015. Maintenance and monitoring of the site took place throughout the 2016 season.

Pine Dunes Wetland Mitigation:

The Illinois Tollway partnered with the Lake County Forest Preserve to restore the 315-acre Pine Dunes Forest Preserve District parcel. This parcel contains approximately 220 acres of upland that is currently under agricultural production or is woodlands comprised of White Oak, Red Oak, and other desirable hardwood trees. The Illinois Tollway, in 2014, established a construction contract for wetland creation and enhancement, stream stabilization, and the transition of farmed hills to prairie and savanna ecotypes and will serve as mitigation for the Elgin O'Hare Western Access Project.

Substantial completion of the work on the site was reached in late fall 2015. Maintenance and monitoring of the site took place throughout the 2016 season. Moving forward, vegetative and hydrological maintenance and monitoring of the site will occur for the next three years and approximately 4,800 trees and shrubs are scheduled to be planted in 2017.

Bioswale Water Quality Improvement Demonstration Project

The Bioswale Demonstration Project is a water quality improvement/stormwater management project designed to treat roadway surface water runoff. Bioswales are open, gently sloping, vegetated channels designed to filter stormwater runoff from the roadway. By slowing and filtering the water, pollutants settle in the bioswale prior to reaching the nearest stream or waterway. The Illinois Tollway partnered with the Forest Preserve District of Cook County to construct bioswales on 16 acres of Forest Preserve property adjacent to the North Tri-State Tollway (I-294/I-94).

2015 marked the final year of detailed monitoring efforts for the project area and final reports have been received from the Illinois State Geological Survey. The project has been deemed an overall success and the study has provided quantitative data on the effectiveness of different bioswale types. The knowledge gained from this project has led to the incorporation of approximately 60 linear miles of bioswales as part of the *Move Illinois* program. Further, the project has become the standard in which the regional resource and regulatory agencies turn to for treating stormwater generated from highway facilities. A formal presentation to the Forest Preserve District of Cook County, Illinois Department of Transportation Hydraulics Unit, and the Cook County Highway Department regarding the success and areas for design improvement took place in October 2016.

Pollinator Habitat Restoration

In May 2015, the White House's Pollinator Health Task Force released a national strategy to promote the health of pollinators. Due to the importance of bees and butterflies, the Pollinator Health Task Force has recommended the restoration and enhancement of seven million acres of pollinator habitat over the next five years.

In response, the Illinois Tollway has initiated a Pollinator Habitat Program and is working towards establishing pollinator habitat within its ROW. The Illinois Tollway has incorporated 900 acres of pollinator habitat as part of the construction of Illinois Best Management Practices and wetland mitigation sites. Additionally, approximately 330 acres of habitat are scheduled to be planted over the coming years of the *Move Illinois* program. Seed mixes have been developed to include native flowers important to pollinators, in order to ensure the establishment of pollinator habitat within these areas.

Systemwide Landscape Master Plan

The Illinois Tollway has entered into a partnership with Morton Arboretum to support the Chicago Regional Trees Initiative. The goal of this initiative is to increase regional tree populations. In support of this goal, the Illinois Tollway has committed to planting 58,000 trees, or 1,000 trees for every year the Illinois Tollway has been in existence. The Illinois Tollway is currently developing a systemwide landscape master plan to guide this effort. This master plan will identify planting locations that consider safety, maintenance, connectivity, and sustainability, as well as develop planting schematics that can be utilized for design at specific locations.

NPDES Inspection and Annual Reporting

The Illinois Tollway maintains compliance with the Illinois EPA's Storm Water Management Program ILR40 Permit conditions (ILR40 Permit) under the Small Municipal Separate Storm Sewer System (MS4), permit number ILR400494. An Inspection of the entire system is completed annually and includes outfall inspections, illicit discharge detection, and visual dry weather screening. This inspection was conducted in 2016.

The Illinois Environmental Protection Agency issued a new ILR40 permit which became effective March 1, 2016. The Illinois Tollway Environmental Unit is currently studying procedures and policies to identify the most efficient means for complying with other new permit requirements.

INVEST

INVEST is a self-evaluation tool developed by the FHWA that enables transportation agencies to assess the sustainability of their projects and systems as a whole. Its goal is to promote the incorporation of sustainability by improving all three legs of the triple bottom line. The Illinois Tollway has customized the FHWA's INVEST program by incorporating supplements to existing FHWA criteria and creating new criteria as well. In 2015, many of the Illinois Tollway's unique criteria and supplements to FHWA criteria have been incorporated into the update of FHWA's national program.

In 2016, the INVEST team assessed the Illinois Tollway using the System Planning and Operations and Maintenance modules to determine 2015 system scores. The 2015 System Planning and Operations and Maintenance scores continue to maintain the highest level of achievement, Platinum. Opportunities for improvement have been identified and will be further developed in 2017.



In 2016, baseline and in-progress design/construction contracts were analyzed using the INVEST Project Development module for projects with a construction cost exceeding \$10 million dollars. The baseline contracts were completed prior to the *Move Illinois* program and scored below the threshold for achievement levels. Early *Move Illinois* contracts mostly attained Silver achievement levels, and individual projects under development in 2015 have attained Silver or Gold achievement levels, with an overall average of Gold.

INVEST has demonstrated that the Illinois Tollway has established a robust culture of sustainable design and management of all three modules of INVEST. The continued utilization of INVEST will ensure the Illinois Tollway seizes every opportunity to maximize its impact on the regional economy while minimizing its impact on the environment.

2.7 Systemwide Flooding Study

Several storm events have occurred throughout the Illinois Tollway's history resulting in pavement flooding. The Consulting Engineer has listed all known flooding issues, with the potential to impact the traveling public. Until mitigation measures are completed in each of these locations the Consulting Engineer monitors them during, or following, severe rain events to evaluate the public impacts and provide recommendations to the Illinois Tollway. Most of the listed flooding concerns are in locations where mitigation efforts may be incorporated into the current Capital Program projects. The mitigation measures listed along the Jane Addams Memorial Tollway (I-90) were completed as part of the corridor reconstruction and widening from 2013 to 2016. The remaining flooding concerns are either included as part of the Central Tri-State Tollway (I-294) corridor reconstruction or are programmed to be addressed as part of the Systemwide Pavement Rehabilitation.

	Location	Special Issue #	Status
1	I-294 & Cermak Ave	(SI 95)	I-294 Reconstruction
2	I-294 & Archer Ave	(SI 1104)	I-294 Reconstruction
3	I-294 & St. Charles	(SI 1107)	I-294 Reconstruction
4	I-90 EB to I-294 SB Ramp	(SI 479)	I-90 Reconstruction
5	I-294 & Irving Park Road	(SI 1127)	I-294 Reconstruction
6	I-90 & Des Plaines Oasis	(SI 1111)	I-90 Reconstruction
7	I-90 & Arlington Heights Road	(SI 1119)	I-90 Reconstruction
8	SB Balmoral Ramp to I-294	(SI 1041)	I-294 Reconstruction
9	NB I-294 to Hinsdale Oasis	(SI 1315)	I-294 Reconstruction
10	WB I-88 near Watson Road	(SI 1263)	Monitoring for further study
11	SB I-355 near Boughton Road	(SI 1129)	Monitoring for further study

3.0 Move Illinois: The Illinois Tollway Driving the Future

What was envisioned in 1953 as a bypass to route interstate traffic around Chicago has become an integral hub for commerce and commuter travel and a system of roadways critical to the movement of goods, services, and people throughout Northern Illinois. The Illinois Tollway has planned for the future to ensure that its customers have a fully rebuilt, state-of-the-art system that will provide better travel conditions and accommodate the needs of the traveling public well into the 21st century.

As required by the Toll Highway Act, the Illinois Tollway undertook a process to develop a long-term capital plan which resulted in a comprehensive 15-year capital program to complete the rebuilding of the 55-year old system and commit approximately \$12 billion in transportation funding to improve mobility, relieve congestion, reduce pollution and link economies across Northern Illinois. *Move Illinois: The Illinois Tollway Driving the Future (Move Illinois* Program) mapped out the Illinois Tollway's next capital program for 2012 – 2026.

In April 2017, the Tollway Board of Directors agreed to move forward with planning for a \$4 billion rebuilding project on the Central Tri-State Tollway (I-294) between Balmoral Avenue and 95th Street to increase capacity, reduce congestion and improve travel reliability. The Board also agreed to expand the Tollway's *Move Illinois* Program commitment to more than \$14 billion in spending over 15 years. Enhancements included in the new Central Tri-State scope will allow the Tollway to rebuild roadway and improve bridges on the 22-mile-long portion of I-294, as well as construct additional lanes to relieve congestion, improve interchanges to increase access and work to deliver solutions for stormwater, noise abatement and freight.

The *Move Illinois* Program will create jobs, stimulate local economies and provide the congestion relief customers want and need. The Illinois Tollway is committed to ensuring that this region remains competitive with other major cities in the U.S. and around the world and unlocking the economic potential of the region for years to come.

The program outlined in this report funds necessary improvements to the existing Illinois Tollway system. These needs are programmed to be performed at the right time to keep the existing 286 centerline miles in a state of good repair. The projects include:

- Reconstructing and widening the Jane Addams Memorial Tollway (I-90) from the Tri-State Tollway (I-294) near O'Hare Airport to the I-39 interchange in Rockford
- Reconstructing and widening the central Tri-State Tollway (I-294) from 95th Street to Balmoral Avenue and the Edens Spur (I-94)
- Preserving the Reagan Memorial Tollway (I-88)
- Preserving the Veterans Memorial Tollway (I-355)
- Repairing roads, bridges, and maintenance facilities
- Other capital projects

In addition, the program commits money to new priority projects that focus on enhancing regional mobility including:

- Constructing a new interchange at I-294/I-57 and 147th Street ramps
- Constructing the Elgin O'Hare Western Access, including completion of the Elgin O'Hare and construction of the West Bypass between I-90 and I-294, and rehabilitation and widening of the existing Elgin O'Hare Expressway
- Planning for transit options on the Jane Addams Memorial Tollway (I-90)
- Planning for the Illinois Route 53 Corridor



Planning for other routes as determined by the Board of Directors

Some of the projects included in the Move Illinois Program have been modified from the previous capital program, the Congestion-Relief Program (CRP). The current state of the CRP is described in detail in Section 5.0 of this report.

The table below provides the estimated annual program expenditures required to fund the current *Move Illinois* Program. This table is based upon information provided by: (i) the Illinois Tollway for the years 2012 through 2016; and (ii) the Program Management Office (PMO), a consultant to the Illinois Tollway, for the years 2017 through 2026.

Table 13: Move Illinois Program – Estimated Program Expenditures

eve illinois i rogial	III – Estimated Program
Year	Move Illinois Program Estimated Program Expenditures (1) (Million)
2012	\$108.2
2013	\$502.2
2014	\$886.7
2015	\$1,239.2
2016	\$985.2
2017	\$866.0
2018	\$1,181.8
2019	\$1,311.6
2020	\$1,092.6
2021	\$835.6
2022	\$926.3
2023	\$727.5
2024	\$1,565.1
2025	\$1,433.9
2026	\$611.1
Total	\$14,273.0

Notes:

- (1) From time to time, the Illinois Tollway may receive reimbursements under various intergovernmental agreements. Estimated program expenditures does not assume credit for such reimbursements with the following exceptions:
 - For completed years (2012-2016) the totals are net of reimbursements received under various intergovernmental agreements
 - A credit of \$300 million is assumed for the Elgin O'Hare Western Access Corridor (EOWA). The program anticipates contributions from local, federal and other sources valued at approximately \$300 million in years 2017-2023 for interchange and access improvements.

4.0 *Move Illinois* Project

The basis for *Move Illinois:* The Illinois Tollway Driving the Future was a capital needs analysis performed by Illinois Tollway staff and consultants that included a comprehensive assessment of the current and future physical and operational characteristics of the entire Illinois Tollway system. Previous long-range plans were reevaluated, the needs of communities and stakeholders were catalogued and new technology and transit opportunities were explored.

This evaluation became the foundation of the new capital program, which will provide additional capacity, relieve congestion and meet the needs of the traveling public and the businesses and communities served by the Illinois Tollway into the next decade and beyond.

Bond proceeds and Illinois Tollway revenues will be used to fund *Move Illinois*. The following describes the projects that make up the overall *Move Illinois* Program, which projects may be funded in whole or in part with bond proceeds.

The PMO has developed a variety of methods for verifying the various types of estimates. The Consulting Engineer believes that the cost tracking and estimating practices presently used by the PMO for *Move Illinois* are appropriate.

The Consulting Engineer relied on the PMO to provide the scopes of work and estimates of construction costs. It should be noted that under the Consulting Engineer contract, cost estimating services are provided to the Illinois Tollway and are directed by the PMO. The Consulting Engineer provided the PMO with annual costs associated with major maintenance for segments of the system required before reconstruction or rehabilitation projects are implemented. These costs are included in the Bridge and Ramp Repairs and other projects described within this section.

The project construction costs (for projects other than Systemwide Improvements) and durations were developed by the PMO and are predicated, at the time of this report, on the following basic assumptions:

- 1. Project construction will be in general conformance with past Illinois Tollway practices;
- 2. Construction scope and schedule shall be as described below;
- 3. Construction costs are escalated to the mid-point of construction:
- 4. Escalation rate is 5% APR, compounded annually, unless noted otherwise, and
- 5. No unforeseen conditions / circumstances or unusual price escalation not currently identified will occur.

Specific elements of the *Move Illinois* Program discussed in this report are described in the following sections.

4.1 Jane Addams Memorial Tollway (I-90)

Kennedy Expressway to Elgin Toll Plaza – Reconstruct / Add Lane

Length: 25.0 miles

Project Description: Reconstruct & widen from six to eight lanes.

- Provide congestion relief by expanding the roadway from six to eight lanes.
- Provide median lane and median shoulder widening in each direction.
- Improve safety and mobility throughout the corridor.



- Reduce annual maintenance costs.
- Improve ride quality and traffic flow by replacing 50+ year-old pavement.
- Upgrade to current standards and operational requirements.

Construction Period: 2013-2016

Total Cost (Escalated): \$1,501.6 million

The estimated project cost was adjusted from \$1,467.7 million in the 2016 Consulting Engineer's Report due to utility relocation delays and associated schedule recovery.

Elgin Toll Plaza to IL Route 47 – Reconstruct / Add Lane

Length: 7.5 miles

Project Description: Reconstruct & widen from four lanes to six lanes.

Project benefits:

- Provide congestion relief by expanding the roadway from four to six lanes.
- Provide median lane and median shoulder widening in each direction.
- Improve safety and mobility throughout the corridor.
- Reduce annual maintenance costs.
- Improve ride quality and traffic flow by replacing 50+ year-old pavement.
- Upgrade to current standards and operational requirements.

Construction Period: 2013-2015
Total Cost (Escalated): \$202.9 million

The estimated project cost was adjusted from \$210.3 million in the 2016 Consulting Engineer's Report due to the contract closeout process.

IL Route 47 to I-39 – Reconstruct / Add Lane

Length: 29.0 miles

Project Description: Reconstruct & widen from four to six lanes.

Project benefits:

- Provide congestion relief by expanding the roadway from four to six lanes.
- Provide median lane and median shoulder widening in each direction.
- Improve safety and mobility throughout the corridor.
- Reduce annual maintenance costs.
- Improve ride quality and traffic flow by replacing 50+ year-old pavement.
- Upgrade to current standards and operational requirements.

Construction Period: 2013-2015

Total Cost (Escalated): \$482.0 million

The estimated project cost was adjusted from \$485.7 million in the 2016 Consulting Engineer's Report due to the contract closeout process.

Kennedy Expressway to I-39 – Transit Accommodation

Length: 61.5 miles

Project Description: Miscellaneous improvements to allow future transit accommodation that are contracted as part of the roadway and bridge reconstruction and widening projects. The costs of median lane widening and median shoulder widening to accommodate transit are included in the section costs above. This widened cross section could be used for future operational improvements. SMART technology initiatives are also included within the main roadway sections above.

- Allows operation of a Bus Rapid Transit (BRT) system (by others)
- Allow for accommodation of rail transit in the future (by others)
- Provides basic infrastructure for lane management of transit and Illinois Tollway system users



Construction Period: 2013-2015 (Note: Transit Accommodation construction timeline includes

those forecasted in main roadway sections above)

Total Cost (Escalated): \$0.9 million

No adjustment from the 2016 Consulting Engineer's Report.

Kennedy Expressway to I-39 – ROW Acquisition

Length: 61.5 miles

Project Description: Acquire right-of-way and easements necessary for roadway and bridge reconstruction and widening.

Project benefits:

• Allows projects to move forward with optimal design elements

Construction Period: 2012-2016 Total Cost (Escalated): \$13.5 million

The estimated project cost was adjusted from \$18.4 million in the 2016 Consulting Engineer's Report due to less than anticipated number of land acquisition parcels needing to be acquired.

Kennedy Expressway to I-39 – Utility and Fiber Optic Relocation

Length: 61.5 miles

Project Description: Relocate Illinois Tollway owned fiber optic and private utilities to accommodate roadway and bridge reconstruction and widening.

Project benefits:

- Allows projects to move forward with optimal design elements
- Maintains Illinois Tollway fiber optic continuity
- Modernize utilities crossing Illinois Tollway right-of-way as necessary

Construction Period: 2012-2016
Total Cost (Escalated): \$155.4 million

The estimated project cost was adjusted from \$135.8 million in the 2016 Consulting Engineer's Report due to refinement in scope and to account for work completed to date for the various utility projects, fiber optic relocations and NSMJAWA water main relocation.

Kennedy Expressway to I-39 - Bridge and Ramp Repairs

Length: 61.5 miles

Project Description: Reconstruct or rehabilitate crossroad bridges and ramps.

Project benefits:

- Upgrade to current standards and operational requirements
- Preserve and maintain the crossroad structures and ramps
- Reduce maintenance costs

Construction Period: 2013-2026 Total Cost (Escalated): \$19.7 million

No adjustment from the 2016 Consulting Engineer's Report.

4.2 Tri-State Tollway (I-94/I-294/I-80)

95th Street to Balmoral Avenue – Reconstruct

Length: 22.3 miles

Project Description: Reconstruction of existing eight lanes and capacity enhancement from widening.

- Improve ride quality and traffic flow by replacing 50+ year-old pavement
- · Better accommodate current and future traffic demand with the addition of a flex lane
- Improved operations at the I-290 interchange
- Improvements at I-55 to reduce mainline congestion



Reduce annual maintenance costs

Upgrade to current standards and operational requirements

Construction Period: 2019-2025

Total Cost (Escalated): \$3,624.2 million

The estimated project cost was adjusted from \$1,864.5 million in the 2016 Consulting Engineer's Report due to additional costs associated with the widening and reconstruction of the mainline roadway as well as the operational improvements of I-290 system interchange.

Edens Spur – Reconstruct

Length: 5.0 miles

Project Description: Reconstruct existing four lanes of pavement.

Project benefits:

- Improve ride quality and traffic flow by replacing 50+ year-old pavement
- Reduce annual maintenance costs
- Upgrade to current standards and operational requirements

Construction Period: 2018-2020 Total Cost (Escalated): \$102.2 million

No adjustment from the 2016 Consulting Engineer's Report.

Bishop Ford Expressway to Russell Road – Bridge and Ramp Repairs

Length: 78.0 miles

Project Description: Reconstruct or rehabilitate crossroad bridges and ramps.

Project benefits:

- Upgrade to current standards and operational requirements
- Preserve and maintain the crossroad structures and ramps
- Reduce maintenance costs

Construction Period: 2012-2026

Total Cost (Escalated): \$ 379.7 million

The estimated cost was adjusted from \$311.1 million in the 2016 Consulting Engineer's Report due to additional needs associated with the later construction period of the widening and reconstruction of the Central Tri-State Corridor.

Bishop Ford Expressway to Russell Road – ROW Acquisition

Length: 78.0 miles

Project Description: As necessary during reconstruction or repair projects, will provide right-of-way and easements for improvements.

Project benefits:

Allows projects to move forward with optimal design elements

Construction Period: 2015-2021
Total Cost (Escalated): \$184.0 million

The estimated cost was adjusted from \$3.0 million in the 2016 Consulting Engineer's Report due to additional acquisition needs associated with the widening and reconstruction of the Central Tri-State Corridor.

Bishop Ford Expressway to Russell Road – Utility and Fiber Optic Relocation

Length: 78.0 miles

Project Description: As necessary during reconstruction or repair projects, will provide relocation of fiber optic and private utilities for improvements.

- Allows projects to move forward with optimal design elements
- Maintains Illinois Tollway fiber optic continuity
- Modernizes utilities crossing Illinois Tollway right-of-way as necessary



Construction Period: 2017-2021 Total Cost (Escalated): \$147.3 million

The estimated cost was adjusted from \$9.0 million in the 2016 Consulting Engineer's Report due to additional utility needs associated with the widening and reconstruction of the Central Tri-State Corridor.

4.3 Veterans Memorial Tollway (I-355)

<u>I-55 to Boughton Road, Collector-Distributor Roads, North Avenue to Army Trail Road – Mill, Patch, and Overlay</u>

Length: 17.5 miles

Project Description: Rehabilitate remaining original (1992) I-355 pavement between I-55 and Army Trail Road. Add safety improvements throughout.

Project benefits:

- Preserve and maintain the existing pavement
- Improve ride quality and traffic flow
- Reduce annual maintenance costs
- Upgrade to current standards and operational requirements

Construction Period: 2013

Total Cost (Escalated): \$19.8 million

No adjustment from the 2016 Consulting Engineer's Report.

<u>I-55 to Army Trail Road – Mill, Patch, and Overlay</u>

Length: 17.5 miles

Project Description: Second rehabilitation of the original I-355 pavement between I-55 and

Army Trail Road. **Project benefits:**

- Preserve and maintain the existing pavement
- Improve ride quality and traffic flow
- Reduce annual maintenance costs
- Upgrade to current standards and operational requirements

Construction Period: 2018-2019
Total Cost (Escalated): \$260.6 million

The cost was adjusted from \$185.1 million from the 2016 Consulting Engineer's Report due to changing the scope to add a fourth lane in both directions on I-355 between IL 56/I-88 and IL 38. Adding a fourth lane in this segment would improve traffic operations at some of the highest daily traffic volumes per lane on the entire Illinois Tollway system. The schedule was adjusted from completing bridge repairs in 2018-2019 and then resurfacing the roadway in 2023 to completing all work from 2018-2019. In addition, funding for the bridge and ramp repairs in 2018-2019 from the Bridge and Ramp Repairs program have been moved into this project.

I-80 to Army Trail Road – Bridge and Ramp Repairs

Length: 30.0 miles

Project Description: Reconstruct or rehabilitate crossroad bridges and ramps.

Project benefits:

- Upgrade to current standards and operational requirements
- Preserve and maintain the crossroad structures and ramps
- Reduce maintenance costs

Construction Period: 2017, 2019, 2023, 2024, 2025 and 2026

Total Cost (Escalated): \$84.6 million

The estimated cost was adjusted from \$292.0 million in the 2016 Consulting Engineer's Report. The Des Plaines River Valley bridge rehabilitation/preservation was moved from 2026 to 2017.



Also the funds for the Veterans Memorial rehabilitation in 2019 was moved into the corridor funding.

I-80 to Army Trail Road - ROW Acquisition

Length: 30.0 miles

Project Description: As necessary during reconstruction or repair projects, will provide right-of-way and easements for improvements.

Project benefits:

• Allows projects to move forward with optimal design elements

Construction Period: 2018

Total Cost (Escalated): \$0.5 million

No adjustments from 2016 Consulting Engineer's Report.

<u>I-80 to Army Trail Road – Utility and Fiber Optic Relocation</u>

Length: 30.0 miles

Project Description: As necessary during reconstruction or repair projects, will provide relocation of fiber optic and private utilities for improvements.

Project benefits:

- Allows projects to move forward with optimal design elements
- Maintains Illinois Tollway fiber optic continuity
- Modernizes utilities crossing Illinois Tollway right-of-way as necessary

Construction Period: 2016-2017
Total Cost (Escalated): \$1.0 million

The estimated cost was adjusted from \$2.0 million in the 2016 Consulting Engineer's Report due to refined cost estimates and the addition of a fourth lane in both directions between I-88/IL 56 and IL 38.

4.4 Reagan Memorial Tollway (I-88)

York Road to I-290 - Reconstruct

Length: 1.5 miles

Project Description: Reconstruct existing four and six lanes of pavement.

Project benefits:

- Improve ride quality and traffic flow by replacing 50+ year-old pavement
- Reduce annual maintenance costs
- Upgrade to current standards and operational requirements

Construction Period: 2018-2019 Total Cost (Escalated): \$61.5 million

The estimated cost was adjusted from \$49.7 million in the 2016 Consulting Engineer's Report due to widening portions of the roadway to allow for a standard outside shoulder as well as a westbound auxiliary lane that was not included in the original scope of work.

East-West Connector Road Between I-294 and I-88 - Reconstruct

Length: 3.7 miles

Project Description: Reconstruct existing four lanes of pavement.

Project benefits:

- Improve ride quality and traffic flow by replacing 50+ year-old pavement
- Reduce annual maintenance costs
- Upgrade to current standards and operational requirements

Construction Period: 2018

Total Cost (Escalated): \$19.8 million



This estimated project cost was adjusted from \$20.0 million in the 2016 Consulting Engineer's Report due to refined design cost estimates.

IL Route 251 to IL Route 56 - Mill, Patch, and Overlay

Length: 38.1 miles

Project Description: Rehabilitate existing four lanes of pavement.

Project benefits:

- Preserve and maintain existing pavement
- Improve ride quality and traffic flow
- Reduce annual maintenance costs
- Upgrade to current standards and operational requirements

Construction Period: 2018-2019
Total Cost (Escalated): \$199.1 million

The estimated project cost was adjusted from \$158.7 million in the November 2015 Consulting Engineer's Report due to the Inclusion of bridge and ramp repairs along with reconstruction between IL 56 and IL 38.

Aurora Toll Plaza to IL Route 59 – Mill, Patch, and Overlay

Length: 5.5 miles

Project Description: Rehabilitate existing six lanes of pavement.

Project benefits:

- Preserve and maintain existing pavement
- Improve ride quality and traffic flow
- Reduce annual maintenance costs
- Upgrade to current standards and operational requirements

Construction Period: 2014, 2020 Total Cost (Escalated): \$44.6 million

No adjustment from the 2016 Consulting Engineer's Report.

U.S. Route 30 to I-290 – Bridge and Ramp Repairs

Length: 96.5 miles

Project Description: Reconstruct or rehabilitate crossroad bridges and ramps.

Project benefits:

- Upgrade to current standards and operational requirements
- Preserve and maintain the crossroad structures and ramps
- Reduce maintenance costs

Construction Period: 2013 and 2019-2026

Total Cost (Escalated): \$51.6 million

The cost was adjusted from \$56.1 million in the 2016 Consulting Engineer's Report due to variations in unit prices and refinement of the cost estimates.

U.S. Route 30 to I-290 – ROW Acquisition

Length: 96.5 miles

Project Description: As necessary during reconstruction or repair projects, will provide right-of-way and easements for improvements.

Project benefits:

• Allows projects to move forward with optimal design elements

Construction Period: 2016-2017 Total Cost (Escalated): \$1.2 million

No adjustments from 2016 Consulting Engineer's Report.



U.S. Route 30 to I-290 - Utility and Fiber Optic Relocation

Length: 96.5 miles

Project Description: As necessary during reconstruction or repair projects, will provide relocation of fiber optic and private utilities for improvements.

Project benefits:

- Allows projects to move forward with optimal design elements
- Maintains Illinois Tollway fiber optic continuity
- Modernizes utilities crossing Illinois Tollway right-of-way as necessary

Construction Period: 2018

Total Cost (Escalated): \$0.6 million

The cost was adjusted from \$5.5 million in the 2016 Consulting Engineer's Report due to refined cost estimates. Construction start was modified from 2016 to 2018.

4.5 Systemwide Maintenance Facilities

Maintenance Facilities - Reconstruct / Relocate / Rehabilitate

Locations:

- M-1 (Alsip) Reconstruct
- M-3 (Park Ridge) Reconstruct
- M-5 (Schaumburg) Reconstruct
- M-6 (Marengo) Reconstruct
- M-7 (Rockford) Reconstruct
- M-8 (Naperville) Reconstruct / Relocate
- M-11 (DeKalb) Rehabilitate
- M-12 (Dixon) Rehabilitate

Project Description: Reconstruct, relocate or rehabilitate aging maintenance facilities.

Project benefits:

- Optimize maintenance operations to meet expanded system needs
- Reduce annual facilities maintenance costs

Construction Period: 2013-2025

Total Cost (Escalated): \$329.0 million

The cost was adjusted from \$390.0 million in the 2016 Consulting Engineer's Report due to competitive construction bidding and refined cost estimates. The M-4 Facility will remain in place since a suitable relocation site has not been identified and therefore has been deferred to outside of the capital program.

4.6 Systemwide Improvements

Infrastructure Renewal – Bridge, Pavement, Drainage and Safety Appurtenance Repairs

Length: N/A

Project Description: Annual Bridge, pavement, drainage & safety appurtenance repairs and upgrades which are not included in the major corridor improvements.

Project benefits:

- Preserve and maintain existing infrastructure
- Upgrade to current standards and operational requirements

Construction Period: 2012-2026

Total Cost (Escalated): \$730.5 million

The estimated project cost was adjusted from \$765.4 million in the 2016 Consulting Engineer's Report due to several preservation projects experiencing less deterioration than anticipated and those assets have maintained a state of good repair.



<u>Infrastructure Enhancements – Business Systems and Toll Collection Upgrades</u>

Length: N/A

Project Description: Business System and Information Technology upgrades, including toll collection systems and related software to keep pace with and incorporate best practices.

Project benefits:

Optimize all toll collection operations

Construction Period: 2013-2026
Total Cost (Escalated): \$110.2 million

No adjustments from 2016 Consulting Engineer's Report.

<u>Infrastructure Enhancements – IT and Intelligent Transportation Systems (ITS) Upgrades</u>

Length: N/A

Project Description: Intelligent Transportation Systems (ITS) upgrades, including communications tower replacements, and related software to keep pace with and incorporate best practices

Project benefits:

- Ensure reliability of communication network
- Improve traffic and incident management

Construction Period: 2012-2026 Total Cost (Escalated): \$167.9 million

No changes from 2016 Consulting Engineer's Report.

Non-Roadway Projects

Length: N/A

Project Description: Annual Miscellaneous capital expenditures including transponders, vehicles, computers, and other items that are critical to the Illinois Tollway's day-to-day operations.

Project benefits:

- Maintain the state-of-good-repair
- Modernize the current systems

Construction Period: 2017-2026
Total Cost (Escalated): \$885.4 million

The estimated project cost was adjusted from \$909.5 million in the 2016 Consulting Engineer's Report.

Access Expansion – Service Interchanges

Lenath: N/A

Project Description: Source of matching funds for construction of two service interchanges in accordance with the Illinois Tollway Interchange Policy.

Project benefits:

- Construct interchanges on the existing system.
- Provide economic benefit to the region

Construction Period: 2012-2019

Total Cost (Escalated): \$111.5 million (Illinois Tollway Commitment)

The estimated project cost was adjusted from \$110.5 million in the 2016 Consulting Engineer's Report.

Toll Collection Upgrades – Plaza Modifications for Electronic Tolling Upgrades

Length: N/A

Project Description: Implement mainline and ramp plaza modifications to accommodate electronic toll collection upgrades.



- Reduce operational and maintenance costs
- Reduce environmental impacts
- Improve operational efficiency

Construction Period: 2016-2026 Total Cost (Escalated): \$276.8 million

No adjustments from 2016 Consulting Engineer's Report.

Program Support

Length: N/A

Project Description: Program management, project management, technical and administrative service contracts.

Project benefits:

 Program management to execute projects efficiently and to manage budget and schedule

Construction Period: 2012-2026 Total Cost (Escalated): \$339.4 million

The estimated project cost was adjusted from \$315.3 million in the 2016 Consulting Engineer's Report due to refined cost estimates.

Utility and Fiber Optic Relocation

Length: 0.0 miles

Project Description: As necessary during reconstruction or repair projects, will provide relocation of fiber optic and private utilities for improvements.

Project benefits:

- Allows projects to move forward with optimal design elements
- Maintains Illinois Tollway fiber optic continuity
- Modernizes utilities crossing Illinois Tollway right-of-way as necessary

Construction Period: 2014-2018
Total Cost (Escalated): \$9.7 million

No adjustments from the 2016 Consulting Engineer's Report.

4.7 I-294 / I-57 Interchange

<u>Tri-State Tollway (I-294) / I-57 Interchange – New Ramps, Structures and Toll Plazas</u>

Length: N/A

Project Description: Construct the new system interchange at I-294 and I-57, as well as the 147th Street ramps.

Project benefits:

- Provide economic benefit to the region.
- Add access between two major interstates.

Construction Period: 2012-2014

Total Cost (Escalated): \$115.0 million (Illinois Tollway Commitment)

No adjustments from the 2016 Consulting Engineer's Report.

<u>Tri-State Tollway (I-294) / I-57 Interchange – New Ramps and Structures</u>

Length: N/A

Project Description: Construct new ramps to complete system interchange at I-294 and I-57. **Project benefits:**

- Provide economic benefit to the region.
- Add access between two major interstates.

Construction Period: 2024-2026



Total Cost (Escalated, 4% APR): \$181.6 million (Illinois Tollway Commitment)

The estimated project cost was adjusted from \$258.4 million in the 2016 Consulting Engineer's Report due to refined construction cost estimates and less than anticipated escalation.

<u>Tri-State Tollway (I-294) / I-57 Interchange – ROW Acquisition</u>

Length: N/A

Project Description: Acquire right-of-way and easements necessary for roadway and bridge reconstruction and widening.

Project benefits:

• Allows project to move forward with optimal design elements

Construction Period: 2013-2017 and 2020-2023

Total Cost (Escalated): \$12.0 million

No changes in cost from 2016 Consulting Engineer's Report..

Tri-State Tollway (I-294) / I-57 Interchange – Utility and Fiber Optic Relocation

Length: N/A

Project Description: Relocate Illinois Tollway owned fiber optic and private utilities to accommodate roadway and bridge reconstruction and widening.

Project benefits:

- Allows projects to move forward with optimal design elements
- Maintains Illinois Tollway fiber optic continuity
- Modernizes utilities crossing Illinois Tollway right-of-way as necessary

Construction Period: 2013-2015 and 2022-2024 Total Cost (Escalated, 4% APR): \$25.3 million

No adjustment from the 2016 Consulting Engineer's Report.

4.8 Elgin O'Hare / Western Access

EOWA: IL 390 From US 20 to IL 83 – Roadway and Bridge Construction

Length: 10 miles

Project Description: Repairs to existing IL 390 (formerly Elgin O'Hare Expressway) from US 20 to IL 53; Widening of the existing IL 390 between IL 19 and IL 53; Construction of new four lane (with auxiliary lanes) facility from slightly west of IL 53 to IL 83.

Project benefits:

- Provide economic benefit to the region.
- Improve travel efficiency reduce congestion on the local street network.
- Provide access to the west side of O'Hare Airport.
- Facilitate multimodal opportunities.

Construction Period: 2013-2017 IL 390 Cost (Escalated): \$971.0 million

The estimated cost for the IL 390 project was \$966.0 million for purposes of the 2016 Consulting Engineer's Report. The minor increases are due to approved changes and closeout reconciliation (credits and quantity adjustments). These minor increases do not change the overall EOWA cost.

<u>EOWA: I-490 South Leg From I-294 to Western Access Interchange – New Roadway Construction</u>

Length: 7.7 miles

Project Description: Construction of a new four lane facility from the extension of IL 390 to I-294 to the south, including O'Hare ramp connections.



Project benefits:

- Provide economic benefit to the region.
- Improve travel efficiency reduce congestion on the local street network.
- Provide access to the west side of O'Hare Airport.
- Facilitate multimodal opportunities.

Construction Period: 2016-2025

I-490 South Leg Cost (Escalated): \$1,838.0 million

The estimated cost for this portion of the I-490 project for purposes of the 2016 Consulting Engineers Report was \$1,617.0 million. The increases are attributed to increased scope at the IL 390 at I-490/O'Hare interchange (Western Access Interchange) including additional ramp construction and associated mainline improvements, design refinements and associated cost efficiencies. The Illinois Tollway added \$200.0 million in funding to EOWA via shifts in Move Illinois programming. The bulk of this funding is assumed for the South Leg construction.

<u>EOWA: I-490 North Leg From Western Access Interchange to I-90 – New Roadway Construction</u>

Length: 3.1 miles

Project Description: Construction of a new four lane facility from north of the Western Access Interchange to I-90, including collector – distributor roadways along I-90.

Project benefits:

- Provide economic benefit to the region.
- Improve travel efficiency reduce congestion on the local street network.
- Provide access to the west side of O'Hare Airport.
- Facilitate multimodal opportunities.

Construction Period: 2016-2025

I-490 North Leg Cost (Escalated): \$790.0 million

The estimated cost for this portion of the I-490 project for purposes of the 2016 Consulting Engineers Report was \$816.0 million. The decreases are primarily attributed to reallocation of scope to adjacent corridors. For example, the entire Western Access Interchange is now fully accounted for in the I-490 South Leg cost.

EOWA Funding By Others – The EOWA corridor funding sources assume consists of \$3.299.0 billion of funding by the Illinois Tollway and \$300.0 million of funding by other sources. Funding by other sources is expected to include local government contributions in the form of grants and in-kind contributions including land and right-of-way (ROW), design, utility and materials. Commitments for approximately half of the assumed funding from other sources has been obtained.

Total EOWA Cost (Escalated, 4% APR): \$3,599.0 million

4.9 IL Route 53 Extension / Other Planning Studies

IL Route 53 Extension / Other Planning Studies – New Routes

Length: N/A

Project Description: Planning studies for the extension of IL Route 53 from Lake-Cook Road north into Lake County and for other routes as determined by the Board of Directors.

Project benefits:

• Study and preparation of planning studies including Environmental Impact Statements.



Construction Period: N/A

Total Cost (Escalated): \$121.1 million

No adjustment from the 2016 Consulting Engineer's Report.

4.10 System Growth

Based upon the described improvements, specifically the projects that increase capacity on the mainline, add interchange ramps and add mainline elements, the total lane-mile system is expected to grow by 17.1% from 2012 through 2027. This growth includes one project included in the CRP that was completed in 2012. The following table depicts how the Illinois Tollway system will grow throughout the implementation of the *Move Illinois* Program. All lanes (mainline, auxiliary, ramps and toll plaza manual lanes) are included. The basis of these values was a comprehensive survey by the Consulting Engineer and Illinois Tollway staff to use GPS to record the entire system. These surveys were completed in 2009 and 2010. Ongoing inspections, including in 2016, have continued to refine the information. As project plans for the Elgin O'Hare Western Access and other projects that will add lane-miles are progressed in design, and ultimately constructed, these values may change in future versions of this and/or other reports.

Tollway Route	2012	2013	2014	2015	2016	2017	2018	2019	2020	2021	2022	2023	2024	2025	2026	2027
Tri-State Mainline	669.4	669.4	674.6	674.6	674.6	674.6	674.6	674.6	674.6	674.6	674.6	674.6	674.6	717.9	717.9	717.9
Tri-State Ramps and Plaza Lanes	117.1	117.1	124.0	126.6	125.8	125.8	125.8	125.8	125.8	125.8	125.8	129.6	137.6	143.8	143.8	143.8
Jane Addams Memorial Mainline	402.2	402.2	469.1	469.1	533.9	533.9	533.9	533.9	533.9	533.9	533.9	533.9	533.9	533.9	533.9	533.9
Jane Addams Memorial Ramps and Plaza Lanes	68.1	71.8	71.8	73.4	78.8	78.8	78.8	78.8	78.8	78.8	78.8	78.8	78.8	78.8	78.8	78.8
Ronald Reagan Memorial Mainline	474.5	474.5	474.5	474.8	474.8	474.8	474.8	474.8	474.8	474.8	474.8	474.8	474.8	474.8	474.8	474.8
Ronald Reagan Memorial Ramps and Plaza Lanes	54.1	54.1	54.9	56.2	56.2	56.2	56.2	56.2	56.2	56.2	56.2	56.2	56.2	56.2	56.2	56.2
Veterans Memorial Mainline	197.9	197.9	197.9	197.9	198.7	198.7	198.7	198.7	198.7	198.7	198.7	198.7	198.7	198.7	198.7	198.7
Veterans Memorial Ramps and Plaza Lanes	65.6	65.6	65.6	65.6	65.6	65.6	65.6	65.6	65.6	65.6	65.6	65.6	65.6	65.6	65.6	65.6
Elgin-O'Hare / Western Access Mainline	0.0	0.0	0.0	0.0	36.3	52.5	52.5	63.1	64.3	77.5	79.5	79.5	79.5	86.9	86.9	86.9
Elgin-O'Hare / Western Access Ramps	0.0	0.0	0.0	0.0	13.9	19.6	19.6	26.1	29.6	41.1	42.0	42.0	42.0	43.0	43.0	43.0
Total lane Miles	2048.9	2052.6	2132.4	2138.2	2258.6	2280.5	2280.5	2297.6	2302.3	2327.0	2329.9	2333.7	2341.7	2399.6	2399.6	2399.6
% Increase - Annual	0.0%	0.2%	3.8%	0.3%	5.3%	1.0%	0.0%	0.7%	0.2%	1.1%	0.1%	0.2%	0.3%	2.4%	0.0%	0.0%
% Increase - Aggregate	-	0.2%	4.0%	4.3%	10.2%	11.3%	11.3%	12.1%	12.4%	13.6%	13.7%	13.9%	14.3%	17.1%	17.1%	17.1%

5.0 Congestion-Relief Program – "Open Roads for a Faster Future"

In September 2004, the Illinois Tollway approved a comprehensive plan to modernize and rebuild the 45-year old (in 2004) system of roadways to reduce congestion and improve service for its customers. The Congestion-Relief Program (CRP) – Open Roads for a Faster Future – included rebuilding or restoring nearly all of the Illinois Tollway system, providing congestion relief by converting mainline toll plazas to barrier-free open road tolling, widening many miles of existing roads, and extending I-355 12.5 miles south from I-55 to I-80 in Will County.

Throughout the duration of the program, the Illinois Tollway has delivered numerous improvements:

- Customers have realized the time-saving benefits of open road tolling at all 22 mainline plazas completed in less than 22 months.
- Customers have benefited from a newly rebuilt and widened South Tri-State Tollway (I-294/I-80) from IL Route 394 to 95th Street, and on the North Tri-State Tollway (I-294/I-94) from Balmoral Avenue to Russell Road.
- The Reagan Memorial Tollway (I-88) has been widened and reconstructed from York Road to IL Route 59 and from the Aurora Toll Plaza to Deerpath Road. The section of I-88 from US Route 30 to IL Route 251 was rubblized to make the existing pavement a base to support new full depth asphalt pavement.
- The section of the Jane Addams Memorial Tollway (I-90) from the Cherry Valley Interchange to Rockton Road was reconstructed and widened with full depth asphalt pavement. These improvements included a reconfigured interchange at I-90 and I-39, and the removal of the Cherry Valley Toll Plaza.
- Completion of the 12.5 mile extension of the Veterans Memorial Tollway (I-355). Additionally, a four-mile section of I-355 from 75th Street to I-88 was widened and resurfaced.

All of these improvements represent more than 118 miles of reconstructed roadways, modernized tolling facilities, and capacity and operational enhancements. Other sections of the Illinois Tollway system have also undergone rehabilitation and resurfacing to bring the 286-centerline mile system into a state of good repair.

As of June 30th, 2017, the CRP was approximately 99% complete. Portions of the reconstruction and widening segments described within the Jane Addams Memorial Tollway in the *Move Illinois* Program are CRP expenditures that are reflected in the below summary.

The following tables summarize the projects that make up the CRP.

Table 15: Congestion-Relief Program - Summary of Work

Tri-State Tollway (I-94/I-294/I-80)

Need	Project	Scope	Length (miles)	Construction Period	Total Cost (millions)	Construction Status
Reconstruct / Congestion Relief	Reconstruct / Add Lane	I-394 to 167 th Street (MP 0.0 to 5.4)	5.4	2005-2006	\$277.8	Complete
Reconstruct / Congestion Relief	Reconstruct / Add Lane	159 th Street to 95 th Street (MP 6.3 to 17.6)	12.2	2007-2009	\$425.8 (\$425.7)*	Complete
Reconstruct / Congestion Relief	Reconstruct / Add Lane	Balmoral Avenue to Dempster Street (MP 40.2 to 44.5)	4.3	2006-2009	\$310.8	Complete
Reconstruct / Congestion Relief	Reconstruct / Add Lane	Dempster Street to Lake Cook Road (MP 44.5 to 52.9)	8.4	2007-2010	\$290.9	Complete
Reconstruct / Congestion Relief	Reconstruct / Add Lane	Half Day Road to IL Route 137 (MP 56.5 to 64.4)	7.9	2007-2009	\$230.2 (\$231.4)*	Complete
Reconstruct / Congestion Relief	Reconstruct / Add Lane	IL Route 137 to Russell Road (MP 64.4 to 78.5)	14.1	2007-2009	\$257.6	Complete
Resurface	Diamond Grind	Edens Spur to Half Day Road (MP 53.0 to 56.5)	3.5	2012-2013	\$4.4	Complete
Rehabilitate / Resurface	Rehabilitate / Resurface	95 th Street to Balmoral Avenue (MP 17.6 to 40.2)	22.3	2012-2013	\$105.1	Complete
Rehabilitate / Resurface	Rehabilitate / Resurface	Edens Spur (MP 25.0 to 30.0)	5.0	2010-2011	\$16.7	Complete
Regional Growth	Interchange Improvement	I-294 / I-57 Interchange Inter-Agency Project	-	2012-2014	\$19.6 (\$19.1)*	Partial Project Funding Remains in CRP

^{*} Total Cost values adjusted from 2016 Consulting Engineer's Report.

Jane Addams Memorial Tollway (I-90)

Need	Project	Scope	Length (miles)	Construction Period	Total Cost (millions)	Construction Status
Reconstruct / Congestion Relief	Interchange Improvement	IL Route 39 / I-90 Interchange (MP 17.5)	-	2008-2009	\$69.4 (\$68.4)**	Complete
Reconstruct / Congestion Relief	Reconstruct / Add Lane	Newburg Road to Rockton Road (MP 2.7 to 17.0)	14.3	2008-2009	\$201.9	Complete
Reconstruct / Congestion Relief – Portion of Overall Reconstruction Effort	Reconstruct / Add Lane	Kennedy Expressway to IL Route 53 (MP 68.0 to 78.9)	10.9	2015-2016	\$140.5* (\$145.3)**	Previous resurfacing eliminated due to planned reconstruction. These projects constitute a portion of the overall efforts for reconstruction of this segment.
Rehabilitate / Resurface and Reconstruct / Congestion Relief – Portion of Overall Reconstruction Effort	Rehabilitate / Resurface and Reconstruct / Add Lane	IL Route 53 to Elgin Toll Plaza (MP 54.4 to 68.0)	14.4	2011 (Partial Resurfacing) 2015-2016 (Reconstruction and Widening)	\$100.6* (\$100.9)**	A portion of the previous resurfacing was eliminated due to planned reconstruction. Resurfacing occurred between Barrington Road and Elgin Toll Plaza. Remaining funds constitute a portion of the overall efforts for reconstruction of this segment.
Reconstruct / Congestion Relief – Portion of Overall Reconstruction Effort	Reconstruct / Add Lane	Elgin Toll Plaza to Sandwald Road (MP 45.0 to 54.4)	9.4	2015-2016	\$12.4*	Previous resurfacing eliminated due to planned reconstruction. These projects constitute a portion of the overall efforts for reconstruction of this segment
Rehabilitate / Resurface and Reconstruct / Congestion Relief – Portion of Overall Reconstruction Effort	Rehabilitate / Resurface and Reconstruct / Add Lane	Sandwald Road to Newburg Road (MP 29.2 to 45.0)	27.9	2011 (Partial Resurfacing) 2015-2016 (Reconstruction and Widening)	\$61.5* (\$62.3)**	Portions of the previous resurfacing were eliminated due to planned reconstruction. Resurfacing occurred between Shattuck Road and Genoa Road. Remaining funds constitute a portion of the overall efforts for reconstruction of this segment.
Regional Growth	Interchange Improvement	East Riverside Interchange Inter-Agency Project*	-	2008-2009	\$9.1 - Tollway Contribution	Complete
Reconstruct / Congestion Relief	Design for Reconstruct / Add Lane	Kennedy Expressway to Newburg Road – Design Only (MP 17.0 to 78.9)	-	2006-2013	\$14.6	Partial. Remaining design efforts are included within reconstruction and widening projects.

^{*} CRP funds for I-90 utilized as part of Jane Addams Memorial Tollway reconstruction and widening projects described in Move Illinois.



^{**} Total cost value adjusted from 2016 Consulting Engineer's Report

Reagan Memorial Tollway (I-88)

Need	Project	Scope	Length (miles)	Construction Period	Total Cost (millions)	Construction Status
Reconstruct / Congestion Relief	Reconstruct / Add Lane	York Road to IL Route 83 (MP 137.0 to 139.2)	2.2	2007-2009	\$174.7	Complete
Reconstruct / Congestion Relief	Reconstruct / Add Lane	IL Route 83 to Finley Road (MP 131.9 to 137.0)	5.1	2008-2009	\$94.0	Complete
Reconstruct / Congestion Relief	Reconstruct / Add Lane	Finley Road to Washington Street (MP 126.5 to 132.2)	5.7	2006-2009	\$217.4	Complete
Reconstruct / Congestion Relief	Reconstruct / Add Lane	Washington Street to IL Route 59 (MP 122.9 to 126.5)	3.6	2004-2005	\$45.9	Complete
Reconstruct / Congestion Relief	Reconstruct / Add Lane	Aurora Toll Plaza to Deerpath (MP 114.3 to 117.5)	3.2	2007-2009	\$133.6	Complete
Reconstruct / Congestion Relief	Reconstruct / Add Lane	Deerpath to IL Route 56 (MP 113.3 to 114.3)	0.7	2012	\$11.6	Complete
Reconstruct	Rubblize / Resurface	IL Route 251 to US Route 30 (MP 44.2 to 76.2)	32.0	2005	\$47.6	Complete
Resurface	Resurface	Deerpath to IL Route 251 (MP 76.2 to 114.3)	38.1	2012	\$64.2	Complete
Resurface	Resurface	IL Route 251 to US Route 30 (MP 44.2 to 76.2)	32.0	2015-2017	\$205.7 (\$213.1)*	Complete

^{*} Total cost value adjusted from 2016 Consulting Engineer's Report due to additional scope for shoulder reconstruction.

Veterans Memorial Tollway (I-355)

Need	Project	Scope	Length (miles)	Construction Period	Total Cost (millions)	Construction Status
Resurface / Congestion Relief	Resurface / Add Lane	75 th Street to I-88 (MP 15.5 to 20.0)	4.5	2008-2009	\$70.6 (\$70.4)*	Complete
Rehabilitate / Resurface	Rehabilitate / Resurface	I-55 to Army Trail Road (MP 12.3-15.5 & 20.0-29.8)	13.0	2010	\$56.3	Complete
Regional Growth	South Extension	South Extension (I-55 to I-80)	12.5	2005-2007	\$718.9 (\$718.8)*	Complete

^{*} Total cost value adjusted from 2016 Consulting Engineer's Report.

Open Road Tolling

Need	Project	Scope	Length (miles)	Construction Period	Total Cost (millions)	Construction Status
Reconstruct / Congestion Relief	Reconstruct	Mainline Reconstruct / Cash Lane Modifications	0.0	2005-2007	\$713.0	Complete



Systemwide Improvements

Need	Project	Scope	Length (miles)	Construction Period	Total Cost (millions)	Construction Status
Reconstruct / Rehabilitate Bridges	Bridge Improvements	Bridge Improvements	Systemwide	2005-2016	\$147.7 (\$141.1)*	Ongoing
Reconstruct / Rehabilitate Plazas	Plaza Improvements	Plaza Improvements	Systemwide	2005-2012	\$14.2	Complete
Interchange Improvements	J	Interchange Improvements	Systemwide	2005-2016	\$40.6 (\$41.2)*	Complete
	Environmental / Program Mgmt & Miscellaneous	Systemwide	Systemwide	2005-2016	\$158.4 (\$159.1)*	Complete
Reconstruct / Rehabilitate Pavements	Pavement Improvements	Pavement Improvements	Systemwide	2005-2016	\$247.9 (\$252.7)*	Complete

^{*} Total cost value adjusted from 2016 Consulting Engineer's Report.

There are a number of modifications to the above project estimated costs from the 2016 Consulting Engineer's Report. In some cases, there are adjustments due to project closeout. Additional changes are due to refined estimates as project scopes are created.

No additional bond issue proceeds are required for the completion of the CRP, as revenue resources will be utilized.

The table below summarizes the annual funds required to complete the CRP projects. This table is based on information provided by the PMO.

Table 16: Congestion-Relief Program - Estimated Program Expenditures

Year	Congestion-Relief Program Estimated Program Draws (Million)
2005-2016	\$5,661.0
2017	\$48.0
2018	\$2.0
Total	\$5,711.0

Notes:

- Numbers may not add to total due to rounding. The CRP is expected to be deemed substantially complete in 2017.
- Under the CRP program, Tollway has received \$107.4 million of state and local reimbursements from 2005 through August 2017. Credit for such reimbursements is not included in the above expenditures.

60

6.0 Estimated Renewal and Replacement Deposits

Section 204(1)(4) of the Indenture, provides that the Consulting Engineer shall provide estimates of Renewal and Replacement Deposits. The Renewal and Replacement Deposit is the "amount budgeted for deposit to or projected for deposit to the Renewal and Replacement Account for Renewal and Replacement Expenses, other than such budgeted or projected amounts which the Illinois Tollway has determined will be available for Renewal and Replacement Expenses from the System Reserve Account, the Improvement Account, or from the proceeds of authorized borrowings or from installment purchases or leases."

The table below provides estimates of Renewal and Replacement Deposits for each of the fiscal years 2017 through 2031. The Renewal and Replacement Deposits are based upon the following information provided to the Consulting Engineer prior to the issuance of this report:

- Estimated capital expenditures of \$50.0 million for the execution of the remainder of the Congestion-Relief Program in 2017-2018 as described in Section 5,
- Estimated capital expenditures of \$14,273.0 million for the execution of *Move Illinois* Program as described in Sections 3 and 4 with approximately \$3,721.5 million spent through 2016,
- The finance plan provided to the Consulting Engineer by the Illinois Tollway, which anticipates that the remainder of the Congestion-Relief Program will be funded entirely with Illinois Tollway revenue,
- The finance plan provided to the Consulting Engineer by the Illinois Tollway, which currently anticipates that the *Move Illinois* Program will be paid for with approximately \$5.8 billion of bond proceeds and approximately \$8.5 billion of Illinois Tollway revenue,
- The below deposits are assumed to be funded by revenues and to be used for Renewal and Replacement expenditures.

The Consulting Engineer utilizes information provided by the Illinois Tollway and PMO for the development of the Renewal and Replacement Deposit estimates. The estimates are developed based upon the independent review of information available at the time of the issuance of this report. The Consulting Engineer provides an annual letter to the Illinois Tollway indicating the recommended deposit amount for the following year, pursuant to the requirements of Section 710.1 of the Trust Indenture. The Consulting Engineer reassesses the amount of the recommended deposit based upon projected balances, budgeted expenditures, projected future expenditures, and any other considerations or information at the time of the letter issuance. At that time, the Consulting Engineer will evaluate how changes in market conditions should be incorporated to produce a recommendation that varies from the below or other estimated deposits.

Estimated Renewal and Replacement Deposits will fund portions of the CRP and *Move Illinois* Programs. The Trust Indenture requires projections for five years beyond the "in-service" date of the project.



Table 17: Estimated Annual Renewal and Replacement Deposits

77. Estimated Aimadi Renewal and Replacement Be						
Year	Renewal and Replacement Deposits					
2017	\$420,000,000					
2018	\$420,000,000					
2019	\$420,000,000					
2020	\$420,000,000					
2021	\$420,000,000					
2022	\$300,000,000					
2023	\$300,000,000					
2024	\$330,000,000					
2025	\$330,000,000					
2026	\$480,000,000					
2027	\$300,000,000					
2028	\$300,000,000					
2029	\$300,000,000					
2030	\$300,000,000					
2031	\$300,000,000					

7.0 Operating Expenses

Operating Expenses are the expenses that the Illinois Tollway will incur in the normal course of business for operation, maintenance and repairs of the Illinois Tollway System. Operating expenses do not include debt services; the Illinois Tollway's debt service obligations are not discussed in this report.

7.1 Historic Expenses

In 2015 and 2016, the Illinois Tollway's organizational structure consisted of 14 primary functions including: Administration, Business Systems (formerly Open Road Tolling / Violations Enforcement), Communications, Diversity & Strategic Development, Engineering, Executive/Board of Directors, Finance, Information Technology, Inspector General (Investigations), Internal Audit, Legal, Procurement, Illinois State Police, and Toll Operations. The following table identifies by primary function, the actual Operating Expenses for the Illinois Tollway in 2015 and 2016.

Table 18: Operating Expenses by Illinois Tollway Primary Function

Department	2015 Actual Expenditures	2016 Actual Expenditures
Administration	\$3,957,858 / 1.3%	\$3,900,561 / 1.2%
Business Systems	\$61,882,126 / 20.7%	\$69,406,205 / 22.4%
Communications	\$1,299,294 / 0.5%	\$1,407,229 / 0.4%
Diversity & Strategic Development	\$1,492,139 / 0.5%	\$2,119,143 / 0.7%
Engineering	\$73,996,871 / 24.8%	\$72,523,921 / 23.5%
Executive/Board of Directors	\$1,503,387 / 0.5%	\$1,423,517 / 0.5%
Finance	\$44,293,327 / 14.9%	\$44,249,861 / 14.3%
Information Technology	\$11,480,381 / 3.8%	\$14,681,328 / 4.8%
Inspector General	\$817,564 / 0.3%	\$920,124 / 0.3%
Internal Audit	\$775,697 / 0.3%	\$748,653 / 0.2%
Legal	\$1,615,312 / 0.5%	\$1,449,603 / 0.5%
Procurement	\$4,325,090 / 1.4%	\$4,660,069 / 1.5%
State Police	\$31,778,084 / 10.6%	\$31,196,618 / 10.1%
Toll Operations	\$59,262,034 / 19.9%	\$60,552,024 / 19.6%
Total	\$298,479,165	\$309,238,857

The existing Illinois Tollway system to be maintained and operated includes 290.7 miles of limited access highways featuring a toll collection system incorporating mainline plazas and ramp plazas with the combined use of I-PASS, automatic coin collection and manual lanes. The system has been expanded to include the 12.5 mile extension of the Veterans Memorial Tollway; the widening of existing routes; and the construction of additional interchanges, all as part of the CRP. Additional improvements under the *Move Illinois* Program will add additional

capacity on existing routes, create new routes within the Illinois Tollway system and will introduce additional locations of all electronic tolling, where no cash or coins are collected.

7.2 Illinois Tollway Operating Expenses by Department

Each department has a defined operating budget that is prepared by both the specific department and the Illinois Tollway's Finance Department. Quarterly expenditures are carefully monitored to ensure compliance with the budget and to identify revisions that need to be made either in the current calendar year, or for the following year budget preparation.

Department expenses are fairly static and are generally influenced by the budgeted and actual headcounts within the department, as well as some minor annual fluctuations of material, utility or contract costs. The Illinois Tollway strives to manage to their overall and department budgets. Salary and Wage adjustments, required retirement contributions, and inflationary factors are the main variables on a year over year basis. Individual department budgets and overall budget line items may vary from one year to the next due to equipment refresh or operational changes. Four departments are influenced by dynamic factors that change from year to year that warrant special analysis.

Toll Operations

The Illinois Tollway Operations Department is responsible for manual toll collection, which includes the collection and counting of all manually collected toll revenue along with cash handling. Maintenance of Illinois Tollway buildings is also managed within Toll Operations. The headcount for Toll Operations has decreased substantially as the Open Road Tolling projects have opened and the total number of manned toll lanes has been reduced. The number of budgeted positions within the department has dropped over 32% between 2008 and 2017, from 833 to 564. The need for lane walkers was eliminated and staffing has been reduced and has become more flexible (part-time and seasonal workers) as ORT and I-PASS usage matures with changes to toll rates, transponder penetration, transponder usage from other states and other factors. In addition, the Illinois Tollway has begun adjusting staffing levels so that there may not be any collectors at low usage time periods (most notably during overnight hours on the rural plazas on the Jane Addams and Reagan Memorial Tollways).

Expenses related to Toll Operations are primarily variable based upon the active number of employees there are within the department. Employee costs make up almost 87% of the total department cost in the 2017 budget. As staffing levels have adjusted downward, the salary and wage costs are reduced, even considering wage adjustments. Retirement costs have increased, which have negated salary and wage cost reductions. Since 2009, budgeted salary and wage costs for Toll Operations have declined 2.5%, but budgeted retirement costs as a percentage of salary and wage costs have increased 75% during the same period. Total personnel costs have increased approximately 16% since 2009.

The Illinois Tollway has opened three interchanges that are fully electronic and additional interchanges are planned. The planned Elgin O'Hare Western Access roadways are expected to be exclusively electronic. Although the trend continues that a larger volume of transactions are and will be electronic, the Illinois Tollway has not identified a time when eliminating cash collection will be viable or appropriate. Other toll agencies have shifted to 100% electronic collection, but the Illinois Tollway currently believes that negatives may outweigh the positives. Reduced revenues due to persistent violators and issues with license plate recognition may not allow the eliminated costs of cash collection to be recouped. The Illinois Tollway will continue to study industry trends to evaluate options in the future.



Business Systems

The Business Systems Department is responsible for the operation and maintenance of the electronic tolling system hardware and software which also includes collecting toll revenue from toll violators and assessing fines and imposing sanctions. The department monitors the contracts and performance of the structure surrounding the Electronic Tolling System known as Open Road Tolling. Additionally, Business Systems provides support through the Customer Call Center which acts as a single point of contact for all customer calls that relate to I-PASS, violations processing and missed toll services.

Business Systems expenses are primarily variable due to the number of transactions and amount of revenue collected from customers. Due to the toll rate increases that became effective January 1, 2012 and January 1, 2015-2017, the overall department budget has increased by 82% between 2011 and the budget year 2017.

As discussed above regarding Toll Operations, no timetable has been set for eliminating cash collection. There should be the expectation that I-PASS usage increases, especially with cash rates continuing to be double the I-PASS rate. Increased I-PASS transactions, along with traffic and revenue enhancement due to natural growth, increased capacity due to roadway widening, and substantial added vehicles due to roadway openings will drive up costs within the Business Systems Department.

Engineering

The Engineering Department is responsible for the planning, design, construction, operation and maintenance of the Illinois Tollway system. Additionally, Engineering coordinates with community groups, government agencies and planning organizations on transportation and land-use policy. This department oversees annual inspections of the pavement, bridges and drainage systems, as well as the overall day-to-day maintenance of the Illinois Tollway's fleet and roadway system.

The Engineering Department oversees three areas of operation:

- Design Project plans and specifications are prepared for various construction and maintenance activities according to the capital improvement program schedule.
- Construction Implements the construction phase of projects by ensuring quality construction and keeping them on schedule and within budget.
- Maintenance / Traffic Maintains the roadway system by keeping roads clean, well
 lit, and safe in all weather conditions; managing incidents; and informing motorists of
 traffic and travel concerns.

As of September 2017, the Engineering Department had an actual headcount of 563 employees, with approximately 92% of the employees within the Maintenance / Traffic unit. The improvements made as part of the CRP and the Move Illinois Program affect the Engineering Department two major ways.

Additional engineers within design and construction units are required to administer the
design and construction phases of the projects. The majority of this work has and will be
performed by consulting engineers under contract with the Illinois Tollway, including the
PMO and other firms serving as Design Section Engineers (DSE's) and Construction



Managers (CM's). These costs are included within the CRP and Move Illinois Program budgets.

• Maintenance and Traffic units staffing will increase as the system length and number of lane miles grow. Staff will be augmented within the majority of the groups due to additional traffic and the system growth.

Table 19: Growth in Illinois Tollway System

Year	Centerline Miles	Mainline Lane-Miles	Ramp Lane- Miles	Total Lane- Miles*
2012	286.0	1743.9	305.0	2048.9
2013	286.0	1743.9	308.7	2052.6
2014	286.0	1816.1	316.3	2132.4
2015	286.0	1816.4	321.8	2138.2
2016	290.7	1918.3	340.3	2258.6
2017	296.3	1934.5	346.0	2280.5
2018	296.3	1934.5	346.0	2280.5
2019	298.1	1945.1	352.5	2297.6
2020	298.1	1943.3	359.0	2302.3
2021	298.1	1959.5	367.5	2327.0
2022	298.1	1961.5	368.4	2329.9
2023	298.1	1961.5	372.2	2333.7
2024	299.9	1961.5	380.2	2341.7
2025	303.3	2012.2	387.4	2399.6
2026	303.3	2012.2	387.4	2399.6
2027	303.3	2012.2	387.4	2399.6

^{*} Due to rounding, mainline plus ramp lane-miles does not always equal total lane miles

The Maintenance / Traffic unit is subdivided into the following groups (staffing levels as of September 2017):

- Roadway Maintenance had 375 staffed positions working from the 11 maintenance facilities. They are responsible for activities such as roadway sweeping; litter collection; snow and ice control; minor pavement, guardrail, fence and bridge work; drainage system upkeep; roadside landscaping; traffic channelization; and motorist aid.
- Fleet Maintenance had 64 staffed positions and is responsible for the maintenance of all Illinois Tollway vehicles.
- Sign Shop had 18 staffed positions.
- Roadway Electric had 14 staffed positions.
- Traffic Operations had 15 staffed positions in the traffic operations center.
- Dispatch had 32 staffed positions and dispatches services in response to calls for motorist aid.

Maintenance / Traffic uses a database called the Maintenance Management System (MMS), an internal cost management tool, for tracking cost approximations associated with the Roadway Maintenance group and the Roadway Signage and Lighting activities of the Traffic Operations group. The Illinois Tollway provides the Consulting Engineer with year-end reports derived

from MMS. On a percentage basis, the leading major activities in 2016 were snow and ice control (28%), roadside litter control (18%) and general maintenance (16%).

Per the Illinois Tollway, staffing levels at maintenance facilities have been closely tied to the snow and ice control program because of the high level of service goals established by the Illinois Tollway. Although snow and ice control are a seasonal activity, staff are hired on a permanent basis rather than as temporary or seasonal help. Snow and ice control staff members are prohibited from using vacation time during winter. Historically, the staffing level needed for snow and ice control has been relatively equal to the needs for maintenance work throughout the year. In addition, other staff, including a portion of the building maintenance employees in the Toll Operations Department, is trained to be available for snow and ice control functions.

Finance

The Finance Department covers a variety of internal and external roles within the Illinois Tollway. The majority of the cost items that are included within the department are fairly consistent. Risk Management is a small division within Finance that funds the costs for Worker's Compensation Insurance and Employee Group Insurance for the Illinois Tollway. These two insurance items totaled \$38.4 million in 2016, which constitutes over 86% of the Finance Department costs and approximately 13% of total Illinois Tollway expenditures. Insurance costs may vary in the future due to changes in premiums, staffing levels, self-insurance requirements and other factors.

7.3 Estimated Illinois Tollway Operating Expenses

From information received from the Illinois Tollway, overall, salary and wage costs are projected to escalate to account for annual wage adjustments required by collective bargaining. The staffing level for Engineering is projected to increase as additional lane mileage is added as part of the *Move Illinois* Program, although some engineering positions are assumed to be eliminated at the conclusion of the program due to the lack of design and construction. Operational services staffing levels are projected to remain flat. Business Systems costs are expected to increase substantially over the study period due to transponder usage, increased toll rates (including the 2015-2107 toll rate increases for commercial vehicles) and increases in traffic. The Business Systems costs include both the transaction processing and the bank charges for account replenishment, video tolling charges and violation payments. The inflation rate utilized for non-labor expenditures is 3.0%.

From other information received from the Illinois Tollway, Retirement and Pension contributions, as a percentage of Salary and Wages, have risen significantly in recent years. For the State fiscal years ended June 30, 2013, 2014, 2015, 2016, 2017 and 2018, the employer contribution rates set by the State Employees' Retirement System (SERS) were 37.987%, 40.312%, 42.339%, 45.568%, 45.568% and 54.013%, respectively. On October 31, 2017, SERS preliminarily lowered the employer contribution rate for the second half of State fiscal year 2018 to 47.432% and preliminarily set the employer contribution rate for State fiscal year 2019 at 51.614%. For purposes of projecting operating costs, the 54.013% employer contribution rate in effect as of the date of this report is assumed for future periods.

The Trust Indenture requires projections for five years beyond the "in-service" date of the project. Based on the information above, the Consulting Engineer has projected Operating Expenses, as defined in the Trust Indenture, for each of the fiscal years 2017 through 2031 as provided in the table below.



Table 20: Estimated Operating Expenses

Year	Operating Expenses (\$M)	Annual Increase
2017	\$336.3	
2018	\$352.5	4.84%
2019	\$366.2	3.88%
2020	\$381.9	4.29%
2021	\$395.9	3.65%
2022	\$410.8	3.77%
2023	\$427.7	4.13%
2024	\$443.9	3.78%
2025	\$462.5	4.18%
2026	\$484.6	4.77%
2027	\$502.2	3.64%
2028	\$520.2	3.59%
2029	\$538.6	3.53%
2030	\$557.6	3.53%
2031	\$577.6	3.53%

The estimates for Operating Expenses prepared by the Consulting Engineer and included in this report have an average growth per year of approximately 3.9% between 2017 and 2031. There are many factors that will dictate what the actual Operating Expenses experienced by the Illinois Tollway will be, and the Consulting Engineer cannot predict the outcome of these factors. The Consulting Engineer has compared the assumptions and forecasts provided by the Illinois Tollway against the proposed system expansion and operational changes and find them to be reasonable. Thus, these forecasts and assumptions have been included in the Consulting Engineer's analysis. However, the Consulting Engineer cannot predict unforeseen circumstances or unusual price escalations that are not currently identified and known; thus, the estimates above may vary from actual expenses.

8.0 Conclusion

This report complies with Section 204.1.(4) of the Amended and Restated Trust Indenture Effective March 31, 1999. It provides the estimates for Operating Expenses and Renewal & Replacement Deposits for five years beyond the in-service date (through 2031). It also provides the estimated cost of construction and the schedule of completion for the projects (as developed by the Illinois Tollway's PMO and reviewed for reasonableness by the Consulting Engineer) included in the Illinois Tollway's Congestion-Relief Program and *Move Illinois* Program that may be partly or wholly funded from bond proceeds. Current professional practices and procedures commensurate with the scope of work and schedule of the Consulting Engineer's work were used in the development of this report.

The Illinois Tollway and PMO have had great success in delivering the CRP in a timely fashion and under budget. This success is continuing as the Illinois Tollway proceeds with major construction of *Move Illinois* Program projects in 2017, the sixth year of the *Move Illinois* Program. The cost estimates utilized for the compilation of costs for the program follow standard industry practices and contain appropriate contingency factors based upon level of completeness of the design. All project costs are escalated appropriately to the estimated midpoint of construction. At this time, the overall estimate of the cost of the *Move Illinois* Program at \$14.27 billion appears reasonable.

This report is solely for the use of the Illinois Tollway for inclusion in the Preliminary Official Statement dated November 9, 2017 for the Illinois Tollway's issuance of Toll Highway Senior Revenue Bonds, 2017 Series A and is subject to the limitations described within the Official Statement, such as those with respect to forward looking statements, which are incorporated within this report. The Consulting Engineer, is not, and has not been, a municipal advisor as defined in Federal law (such as the Dodd-Frank Wall Street Reform and Consumer Protection Act) to the Illinois Tollway and does not owe a fiduciary duty pursuant to Section 15B of the Securities Exchange Act of 1934 to the Illinois Tollway with respect to the information and material contained in this report. The Consulting Engineer is not recommending and has not recommended any action to the Illinois Tollway.

Market conditions and unforeseen events beyond the control of the Consulting Engineer, the PMO, or the Illinois Tollway may affect the implementation and cost of the *Move Illinois* Program and the future Operating Expenses of the Illinois Tollway as detailed herein. The Consulting Engineer presumes that the PMO will continually monitor the *Move Illinois* Program and will make adjustments to the scopes and schedules of projects in order to control the cost of the overall program. On an annual basis, the Consulting Engineer's recommendation for the Renewal and Replacement deposit will reflect consideration of adjustments to the *Move Illinois* Program by the PMO. Any party reviewing this report must take the above factors into consideration.



APPENDIX C

TRAFFIC ENGINEERS' REPORT





November 9, 2017

Mr. Michael Colsch Chief Financial Officer The Illinois State Toll Highway Authority 2700 Ogden Avenue Downers Grove, IL 60515

Subject: Illinois Tollway Comprehensive Study Update

Dear Mr. Colsch:

Pursuant to your recent request, CDM Smith is pleased to provide you with updated traffic and revenue (T&R) estimates for The Illinois State Toll Highway Authority (ISTHA). ISTHA operates a system of toll facilities (Illinois Tollway) in northern Illinois as described below under "System Description" and "System Overview." It is our understanding that this update is intended to support the upcoming Toll Highway Senior Revenue Bonds, 2017 Series A with sale expected in November 2017.

As the Traffic Engineer for ISTHA, CDM Smith monitors T&R trends, prepares Revenue Certificates, and issues an Annual Toll Revenue Report. CDM Smith also conducts various traffic and planning studies and provides technical support for Illinois Tollway planning and operations. In April of 2013, CDM Smith submitted a comprehensive T&R study for the Illinois Tollway (2013 Comprehensive Report), presenting updated traffic and gross toll revenue estimates through 2040, as well as supporting materials. Between April 2013 and May 2014, the 2013 Comprehensive Report was included in the Official Statements issued by ISTHA in support of its Toll Highway Senior Revenue Bonds. Since May 2014, the report has been regularly updated to support ISTHA issuance of Toll Highway Senior Revenue Bonds. The most recent update was made in May 2016 in support of ISTHA's "Toll Highway Senior Revenue Bonds, 2016 Series B." The following report replaces the May 2016 update and brings data sources, analysis, and projections current as of the date of this document, as well as extending the forecasts through 2041.

The following report comprises extensive review of Illinois Tollway performance trends; review of recent national, regional, and local economic performance; review and updates to reflect revised economic and demographic forecasts; review of the ISTHA's current capital plan; and the resulting traffic and gross toll revenue estimates.



System Description

The Illinois Tollway is located in northeast Illinois, primarily within the Chicago metropolitan area and the surrounding collar counties. The Illinois Tollway was created by the Illinois General Assembly in 1953 to provide for the construction, operation, regulation, and maintenance of a system of toll highways within the state of Illinois. Opened in 1958, the first Illinois Tollway routes were financed through the sale of revenue bonds. Maintenance and operating costs, capital costs, and bond debt payments are funded through the collection of tolls paid by roadway users. The Illinois Tollway system is self-supporting and does not receive federal or state funding. The system has expanded dramatically over the years to keep pace with increasing traffic demand and regional expansion. The system currently includes 296 centerline miles of limited-access highways, all of which are designated as part of the Interstate Highway System.

In September 2004, the ISTHA Board of Directors (Board) approved a long-range capital plan, called the Congestion-Relief Program (CRP). At the same time, the Board approved a new toll-rate structure that was put into effect on January 1, 2005 to help finance the capital program. The CRP widened several parts of the system to reduce existing congestion and accommodate future traffic growth. The majority of the widening projects also included reconstruction of the existing roadway. Additionally, the CRP reduced delays at toll plazas by converting all mainline toll plazas to Open Road Tolling (ORT). Finally, the CRP funded a new addition to the system, the South Extension of the Veterans Memorial Tollway, which opened on November 11, 2007. As of September 30th, 2017, the CRP was approximately 99 percent complete.¹

Following an 18-month review and public discussion of the Illinois Tollway's needs for its existing system and opportunities to improve regional mobility, the Board adopted a 15-year, \$12 billion capital program called *Move Illinois: The Illinois Tollway Driving the Future,* or *Move Illinois,* in August 2011. In April 2017, the Illinois Tollway's Board of Directors approved an amendment of the *Move Illinois* program to add \$2.1 billion in support of an expanded scope for the central portion of the Tri-State Tollway (Central Tri-State). The revised scope includes new capacity, improved interchange configuration, and other improvements to the Central Tri-State. Preliminary work is scheduled to begin in 2018.

Move Illinois, is funded through a combination of current toll revenue and bonds backed by future toll revenues. In anticipation of Move Illinois, passenger car (PC) toll rates increased effective January 1, 2012. In addition, a three-phase commercial vehicle (CV) toll rate increase was implemented between 2015 and 2017. The program is scheduled to be completed between 2012 and 2026. Cornerstone projects include rebuilding and widening the Jane Addams Memorial Tollway between I-39 and the Kennedy Expressway; reconstructing and widening the Central Tri-State; constructing the Elgin-O'Hare Western Access (EOWA) Project, which includes widening and tolling of the existing Elgin-O'Hare Expressway; and constructing the I-57/I-294

-

¹ AECOM. Consulting Engineers Report (Draft). October 5, 2017.



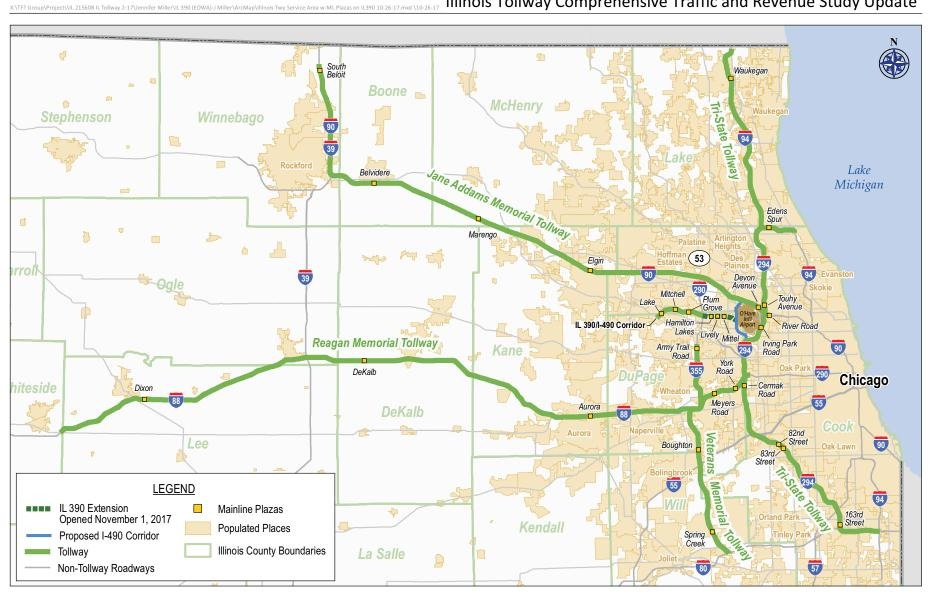
Interchange. The first phase of the I-57/I-294 Interchange opened to traffic in October of 2014. In December 2016, the reconstructed and widened Jane Addams Memorial Tollway opened to traffic. The first phase of the EOWA project, called Illinois Route 390 (formerly the Elgin-O'Hare Expressway), began tolling operations in July of 2016. The second phase, an eastward extension of Illinois Route 390, opened on November 1, 2017. The timing of additional phases of the EOWA project is subject to change; for purposes of this report, the additional phases are primarily assumed to open in 2026.

System Overview

The Illinois Tollway system currently consists of five toll facilities: the Jane Addams Memorial, the Tri-State, the Reagan Memorial, the Veterans Memorial, and Illinois Route 390 as shown in Figure 1. Below is a general description of the physical attributes and location of each Illinois Tollway route and an overview of the demographic and socioeconomic makeup of the areas they serve.

The Jane Addams Memorial Tollway, designated I-90 for its entire length, runs in a generally east-west alignment from just east of Chicago O'Hare International Airport through Rockford, Illinois, to the Wisconsin border. The route passes through portions of Cook, Kane, McHenry, Boone, and Winnebago counties. Its western terminus is located at Rockton Road, 2.7 miles south of the Illinois-Wisconsin border. The eastern terminus is located just east of O'Hare International Airport, beyond which I-90 continues as the Kennedy Expressway, providing a direct connection to the northwest side of Chicago and the Chicago central business district. A major project to add one lane in both directions and reconstruct the Jane Addams Memorial Tollway between I-39 and I-294 was completed in 2016. Widening and reconstruction of the western section—between I-39 and the Elgin Mainline Plaza—was completed in 2014. This segment now provides a 6-lane cross section. Widening and reconstruction of the eastern section—between the Elgin Mainline Plaza and I-294—was completed in December 2016. This section now provides an 8-lane cross section. The Jane Addams Memorial Tollway helps to link northwest Indiana and central Wisconsin. It is part of the 3,101-mile-long I-90 route that links the country's east and west coasts.

The southern 53-mile section of the Tri-State Tollway is designated as I-294, while the northern 24-mile section is designated as I-94. The southernmost 5 miles are designated as part of both I-80 and I-294. The Tri-State Tollway was originally intended to provide a circumferential bypass route around the City of Chicago, but it has evolved into a major commuter travel route serving the suburbs and other communities in northeastern Illinois. The Tri-State Tollway provides access between the northern and southern suburbs of Chicago and to O'Hare International Airport. In the southern I-294/I-80 section, where the route runs east-west, the Tri-State Tollway is part of a major cross-country commercial truck route running from New York to San Francisco. The route currently provides an 8-lane cross section along its entire length. Between 2006 and 2009, more than 105 lane miles were added to the Tri-State Tollway as large portions were reconstructed and widened. Only the central section, which was already eight lanes wide from 95th Street to







Balmoral Avenue, was not widened during this time frame. This portion is now planned for reconstruction and widening with preliminary work starting in 2018.

The Reagan Memorial Tollway, designated as I-88 for its entire length, extends from the Tri-State Tollway near the Cook-DuPage county line in the east (15 miles west of downtown Chicago) to the eastern edge of Whiteside County in north central Illinois in the west (near Rock Falls). I-88 has an 8-lane cross section for the eastern 17 miles, from the eastern terminus to Illinois Route 59. From Illinois Route 59 west to Illinois Route 56, I-88 has a 6-lane cross section, and the 70-mile section west of Illinois Route 56 has a 4-lane cross section. From the western terminus, I-88 continues west as a free route (west of U.S. Route 30) for an additional 44 miles, terminating at I-80, east of the Davenport-Moline-Rock Island metropolitan area. East of the Tri-State Tollway, the route continues as I-290—the Eisenhower Expressway—providing access to the Chicago central business district. Major reconstruction between U.S. Route 30 and U.S. 52 was completed in 2016. Bridge rehabilitation was completed earlier in 2017.

The Veterans Memorial Tollway, designated as I-355, extends from its northern terminus at Army Trail Road in DuPage County, to its southern terminus at I-80 in Will County. The roadway is primarily a 6-lane configuration throughout, with an 8-lane segment between the Reagan Memorial Tollway and Boughton Road. Developed suburban land characterizes the I-355 corridor, serving communities such as Addison, Bolingbrook, Downers Grove, Glendale Heights, Lombard, and Woodridge. Undeveloped land flanking the original section of the Veterans Memorial Tollway (from Army Trail Road to I-55) is diminishing. The Veterans Memorial Tollway was expanded south from I-55 to I-80 in Will County in 2007. Will County is expected to grow rapidly in the coming decades.

Illinois Route 390 is the east-west portion of the EOWA Project, which continues to be under construction and is scheduled to open in several phases through 2026. The EOWA project is located in the northwest suburban area of Chicago, immediately west of O'Hare International Airport, as shown on the map in Figure 1. The project consists of two highways connected in a T-formation: the east-west Illinois Route 390 and the north-south connection between I-90 at Elmhurst Road and I-294 just north of North Ave. The proposed designation for the north-south segment is I-490. This designation has received conditional approval from the American Association of State Highway and Transportation Officials (AASHTO) pending approval from the Federal Highway Administration (FHWA). Widening and reconstruction of the existing portion of Illinois Route 390 (previously called the Elgin-O'Hare Expressway)—between Lake Street (US 20) and Rohlwing Road—was completed in 2016. Tolling on this portion began on July 5, 2016. The remaining portion of IL 390 east of Rohlwing Road, and the entire north-south portion, will be constructed as new facilities. The second half of Illinois Route 390 opened to traffic and began collecting tolls on November 1, 2017. The final part of the EOWA project, the north-south segment, is assumed to be completed in 2026.



Toll Collection and Rate History

ISTHA collects tolls at 28 mainline plazas and 58 ramp plazas. Three of the mainline plazas and one ramp plaza are associated with the recently-opened IL 390 extension. Toll payments can be made either electronically using the I-PASS system or with exact change at all plazas, with the exception of the 10 fully all-electronic tolling (AET) plazas discussed in the following section. In addition, 22 of the mainline plazas and two of the ramp plazas offer plaza attendants for motorists paying cash, requiring change, or requesting receipts.

Electronic Toll Collection

Electronic toll collection (ETC) started on the Illinois Tollway system in 1993 with a small pilot program on part of the Veterans Memorial Tollway. In 1994, electronic tolling expanded to other plazas, and in 1995, I-PASS Only lanes were introduced. In 1998, the Illinois Tollway began installing I-PASS Express lanes that enabled drivers to pay tolls while traveling at higher speeds through the plazas. ORT, which allows I-PASS payment at highway speeds, was introduced on all mainline plazas between 2005 and 2006. With ORT, only cash-paying patrons must merge to the right lanes to use the toll plazas located to the right of the ORT lanes and then re-enter the roadway after paying their toll. Vehicles using I-PASS pay as they pass under the toll gantry in their current lane.

In 2009 and 2011, the Illinois Tollway opened its first two AET plazas at Eola Road (Plaza 60) on the Reagan Memorial Tollway and at Balmoral Avenue (Plaza 30) on the Tri-State Tollway. Between 2013 and 2017, six additional AET ramp plazas and six AET mainline plazas opened on the Tollway: IL 47 (Plaza 6) on the Jane Addams Tollway in 2013; at I-57 and 147th Street (Plaza 42) on the Tri-State Tollway in 2014; Irene Road (Plaza 5a) and Meacham Road (Plaza 12a) on the Jane Addams in 2016; Plum Grove Road (Plaza 326), Mitchell Boulevard (Plaza 328), and Lake Street (Plaza 330) mainline plazas on Illinois Route 390 in 2016; Elmhurst Road (Plaza 18A) on the Jane Addams in 2017; and most recently, three AET mainline plazas and one AET ramp plaza were added with the opening of the IL 390 eastern extension on November 1, 2017. In addition to these 14 full AET plazas, there are also two partial AET plazas with a combination of AET and I-PASS/exact change ramps at Barrington Road (Plaza 10) and Roselle Road (Plaza 12) on the Jane Addams Tollway.

Toll Rate Changes

Historical toll rates at typical plazas are illustrated in Table 1. Not all plazas charge these rates; however, most of the rates charged at mainline plazas on the three original routes are similar. There have been four toll rate changes that applied to all passenger cars (PCs): an average increase of 17 percent in 1963; a decrease of 14 percent in 1970; a 37-percent increase in 1983; and most recently, an 87.5-percent increase in 2012. Additionally, there was a PC increase in 2005 that applied to only cash-paying vehicles. CVs had three rate increases prior to the most recent increases in 2015, 2016, and 2017: 50 percent in 1963; 68 percent in 1983; and an average of 216 percent for non-discounted, daytime rates in 2005. Even with the 2012 PC increase and 2015-2017



CV increase, the Illinois Tollway is still among the lower-priced toll roads in the country on a per-mile basis. Table 2 lists toll rates for all toll roads in the U.S.

The 2005 toll rate schedule also simplified the former 10 toll rate classes to four rate tiers: one for PCs and three for CVs. The PC rate tier is the same as the previous Class 1 and includes all 2-axle vehicles with four or fewer tires. A small-CV rate tier, consisting of 2-axle vehicles with six tires, replaces Class 2. The medium-CV rate tier comprises the former Classes 3, 4, 7, and 8 and consists of 3- and 4-axle vehicles, including 2-axle vehicles towing one- and 2-axle trailers. A large-CV rate tier replaces former Classes 5, 6, 9, and 10, and consists of vehicles with five or more axles, including 2-axle vehicles towing 3-axle trailers.

The most recent PC rate increase occurred on January 1, 2012. PC toll rates increased by 87.5 percent. This rate change increased the typical mainline toll from \$0.40 to \$0.75 for I-PASS customers and from \$0.80 to \$1.50 for cash customers.

Lastly, the Illinois Tollway recently submitted proposed rule changes to the Joint Committee on Administrative Rules (JCAR) addressing how video tolls are assessed. A video toll occurs when no transponder is read but, upon image review, the license plate is found to correspond to an I-PASS account. This may happen for a number of reasons, including the improper mounting of, or absence of, an I-PASS transponder. Under the proposed rule change, an I-PASS account with more than five video tolls in a calendar month will be charged the cash rate for the sixth and all subsequent video tolls incurred in that calendar month. While motorist behavior in reaction to the rule change is inherently difficult to predict, CDM Smith has reviewed the assumptions and data provided by Tollway staff and found the estimated revenue impacts to be within a reasonable range of possible outcomes. The potential additional revenue resulting from application of the revised video toll rules has been assumed to begin on January 1, 2018 and is included in this forecast.

The most recent CV toll increase occurred in three phases between 2015 and 2017 and resulted in a total increase of 60.0 percent over 2014 rates. The first part of this increase was implemented on January 1, 2015 and increased rates by 40 percent. The second and third parts of this toll rate increase were implemented on January 1, 2016 and January 1, 2017, increasing rates by an additional 7.14 and 6.67 percent, respectively. This rate change increased the typical mainline toll from \$4.00 in 2014 to \$6.40 in 2017 for large CVs (Rate Tier 4) and from \$1.50 to \$2.40, in respective years, for small CVs (Rate Tier 2). Commercial vehicles have no toll-rate differential between cash and I-PASS payments. Commercial vehicles do, however, receive a discount for overnight travel and pay a higher toll rate for the Pay Online option on the new Illinois Route 390. The overnight discount began in 2005 and ranges from 18.5 to 34.8 percent depending on rate tier and plaza. Starting January 1, 2018, CV rates are scheduled to increase annually at the rate of inflation.



I-PASS Usage

The percentage of transactions paid with I-PASS has increased over time. The increase has been gradual in most years, with the most notable exception being a sharp increase in late 2004, leading up to the January 1, 2005 toll rate increase. In addition, in 2005, ISTHA joined the E-ZPass Inter-Agency Group, which consists of toll agencies in the Midwest and Northeast U.S. Membership in this group allows for sharing of an in-vehicle transponder for toll payment on all member facilities. The percent of payments being made via I-PASS was 47 percent for PCs and 51 percent for CVs in August 2004. By January 2005, I-PASS usage had increased to 74 percent participation for PCs and 71 percent for CVs.

Passenger car I-PASS usage also had a slight jump in 2012, following the January 1, 2012 toll rate increase. PC I-PASS usage increased approximately 2.6 percent from 2011 to 2012. That year, the Illinois Tollway had the highest rate of ETC participation by revenue out of the top 15 toll agencies in the country.

Over the last 2 years, growth in I-PASS usage has leveled off. The ETC usage rate was 86.3 percent in 2012, 86.5 percent in 2013, 86.6 percent in 2014 and 2015, and 87.0 percent in 2016. Table 3 presents ETC rates by toll agency in 2016. As shown, the Illinois Tollway continues to lead the top toll agencies in ETC participation.



Table 1: Current and Historical Toll Rates on Illinois Tollway Typical Mainline Plazas

	Vehicle Class						Pre	vious Rate	es					Curren	t Rates
Tier	Description	1959	1964 -	1971 -	1983 -	2005- 2011	2005- 2011	2012- 2014	2012- 2014	2015	2015	2016	2016	2017	2017
	2 000 i p ii 0 ii	1963	1970	1983	2004	Discount	Non- Discount	Discount	Non- Discount	Discount	Non- Discount	Discount	Non- Discount	Discount	Non- Discount
1	Automobile, motorcycle, single unit truck or tractor, two axles, four or less tires	\$0.30	\$0.35	\$0.30	\$0.40	\$0.40	\$0.80	\$0.75	\$1.50	\$0.75	\$1.50	\$0.75	\$1.50	\$0.75	\$1.50
2	Single unit truck or tractor, buses, two axles, six tires	0.40	0.45	0.30	0.50	1.00	1.50	1.00	1.50	1.40	2.10	1.50	2.25	1.60	2.40
3	Three axle trucks and buses	0.50	0.50	0.45	0.75	1.75	2.25	1.75	2.25	2.45	3.15	2.65	3.40	2.80	3.60
3	Trucks with four axles	0.50	0.60	0.60	1.00	1.75	2.25	1.75	2.25	2.45	3.15	2.65	3.40	2.80	3.60
3	Class 1 vehicle with one axle trailer	0.50	0.50	0.45	0.60	1.75	2.25	1.75	2.25	2.45	3.15	2.65	3.40	2.80	3.60
3	Class 1 vehicle with 2-axle trailer	0.50	0.60	0.60	0.80	1.75	2.25	1.75	2.25	2.45	3.15	2.65	3.40	2.80	3.60
4	Trucks with five axles	0.50	0.75	0.75	1.25	3.00	4.00	3.00	4.00	4.20	5.60	4.50	6.00	4.80	6.40
4	Trucks with six axles	0.50	0.90	0.90	1.50	3.00	4.00	3.00	4.00	4.20	5.60	4.50	6.00	4.80	6.40
4	Miscellaneous PC special or unusual vehicles not classified above	0.50	0.90	1.00	1.75	3.00	4.00	3.00	4.00	4.20	5.60	4.50	6.00	4.80	6.40

⁽¹⁾ The toll rates listed above are toll rates for half (11 of 22) of the mainline plazas on the Tollway System, not including IL 390 toll road. Toll rates at the other 11 mainline plazas are higher by various amounts. IL 390 rates also vary depending on the plaza. A complete listing of toll rates at each Tollway System plaza may be found on the Authority's website. No other information from the Authority's website is incorporated by reference.

⁽²⁾ Rate Tier 1 vehicles making payment via I-PASS are tolled at the discounted rate, and the non-discounted rate applies to cash forms of payment.

⁽³⁾ Commercial vehicles (Rate Tiers 2-4) are tolled at a discounted rate during the overnight period of 10 p.m. – 6 a.m. whether paying by I-PASS or cash (the "Overnight Discount Rate"). Prior to January 1, 2009, commercial vehicles paying by I-PASS were tolled at the discounted rate for certain off-peak time periods (the "I-PASS Off-Peak Discount Rate"). This I-PASS Off-Peak Discount Rate expired on 12/31/2008. The Overnight Discount Rate continues.



Table 2: Toll Rates for U.S. Toll Roads

T. H.A. (0: 1.)	\$ per	mile		
Toll Agency (State)	Passenger Car	5-Axle Truck		
Adams Avenue Parkway, Inc (UT)	\$1.000	\$2.500		
Skyway Concession Company (IL)	\$0.641	\$3.769		
Montgomery County Toll Road Authority (TX)	\$0.625	\$2.500		
DBi Services (VA)	\$0.472	\$0.818		
City of Chesapeake (VA)	\$0.455	\$0.581		
Northwest Parkway, LLC (CO)	\$0.400	\$1.600		
Toll Road Investors Partnership II (VA)	\$0.393	\$1.182		
Transportation Corridor Agencies (CA)	\$0.350	\$1.320		
E-470 Public Highway Authority (CO)	\$0.311	\$1.243		
Central Texas Regional Mobility Authority (TX)	\$0.295	\$1.179		
San Diego Association of Governments (CA)	\$0.275	\$0.550		
Metropolitan Washington Airports Authority (VA)	\$0.261	\$0.784		
Osceola County Expressway Authority (FL)	\$0.258	\$0.644		
Orchard Pond Greenway, LLC (FL)	\$0.229	\$0.915		
Fort Bend County Toll Road Authority (TX)	\$0.213	\$0.854		
Richmond Metropolitan Transportation Authority (VA)	\$0.206	\$0.294		
North Carolina Turnpike Authority (NC)	\$0.203	\$0.813		
Cameron County Regional Mobility Authority (TX)	\$0.190	\$0.759		
Tampa-Hillsborough County Expressway Authority (FL)	\$0.189	\$0.755		
Harris County Toll Road Authority (TX)	\$0.189	\$0.880		
Connector 2000 Association (SC)	\$0.188	\$0.625		
North East Texas Regional Mobility Authority (TX)	\$0.185	\$0.738		
SH 130 Concession Company, LLC (TX)	\$0.180	\$0.720		
North Texas Tollway Authority (TX)	\$0.175	\$0.700		
Texas Department of Transportation (TX)	\$0.173	\$0.617		
Miami-Dade Expressway Authority (FL)	\$0.172	\$0.685		
Osceola County (FL)	\$0.171	\$0.645		
Delaware Department of Transportation (DE)	\$0.160	\$0.313		
Central Florida Expressway Authority (FL)	\$0.137	\$0.313		
New Jersey Turnpike Authority (NJ) - New Jersey Turnpike	\$0.117	\$0.385		
South Carolina Department of Transportation (SC)	\$0.117	\$0.551		
Pennsylvania Turnpike Commission (PA)	\$0.110	\$0.531		
Maryland Transportation Authority (MD)	\$0.104	\$0.698		
Mid-Bay Bridge Authority (FL)	\$0.102	\$0.533		
South Jersey Transportation Authority (NJ)	\$0.085	\$0.333		
Florida Turnpike Enterprise (FL)	\$0.083	\$0.280		
Virginia Department of Transportation (VA)	\$0.075	\$0.150		
Indiana Toll Road Concession Company (IN)	\$0.067	\$0.268		
Illinois State Toll Highway Authority (IL)	\$0.065	\$0.516		
Oklahoma Turnpike Authority (OK)	\$0.060	\$0.207		
Maine Turnpike Authority (ME)	\$0.058	\$0.233		
Ohio Turnpike and Infrastructure Commission (OH)	\$0.052	\$0.233		
Florida Department of Transportation (FL)	\$0.032	\$0.196		
New York State Thruway Authority (NY)	\$0.049	\$0.196		
New Fork State Findway Authority (NT) New Jersey Turnpike Authority (NJ) - Garden State Parkway	\$0.049	\$0.238		
Kansas Turnpike Authority (KS)	\$0.048	\$0.214		
West Virginia Parkways, Economic Development, and Tourism Authority (WV)	\$0.045	\$0.133		
Massachusetts Department of Transportation (MA) New Hampshire Department of Transportation (NH)	\$0.044 \$0.043	\$0.167		
,	·	\$0.187		
National Average	\$0.096	\$0.395		

Note: Toll rates are for electronic payments at peak hour rates, if applicable. Toll rates are for full-length trips, with the exception of the Garden State Parkway 5-axle truck rates, which reflect only for the part of the facility where 5-axle trucks are allowed. Toll rates are current as of June 2017.



Table 3: 2016 ETC Usage Rates for U.S. Toll Agencies

ETC Usage Rank	ETC Usage Rates	Toll Agency Name	Name of ETC System
1	87.0%	Illinois Tollway	I-PASS
2	85.9%	Metropolitan Transportation Authority (NY)	E-ZPass
3	82.6%	New Jersey Turnpike Authority	E-ZPass
4	81.5%	Port Authority of New York and New Jersey	E-ZPass
5	81.0%	Maryland Transportation Authority	E-ZPass
6	80.8%	Florida Turnpike	SunPass
7	79.5%	North Texas Tollway Authority System	TollTag
8	78.0%	Massachusetts Department of Transportation	E-ZPass
9	77.2%	Harris County Toll Road Authority (Houston)	E-Z Tag
10	74.5%	Pennsylvania Turnpike Commission	E-ZPass
11	74.0%	New York State Thruway Authority	E-ZPass
12	73.9%	Indiana Toll Road Concession Company	E-ZPass
13	73.2%	Oklahoma Turnpike Authority	PIKEPASS
14	66.8%	Bay Area Toll Authority	FasTrak
15	57.1%	Ohio Turnpike Commission	E-ZPass

Source for Illinois Tollway ETC usage: Electronic Transaction Consultants, "Traffic Activity by Class Report."

Source for ETC usage at other agencies: respective toll facilities web pages and ISTHA-IAG Settlement Breakdown Reports

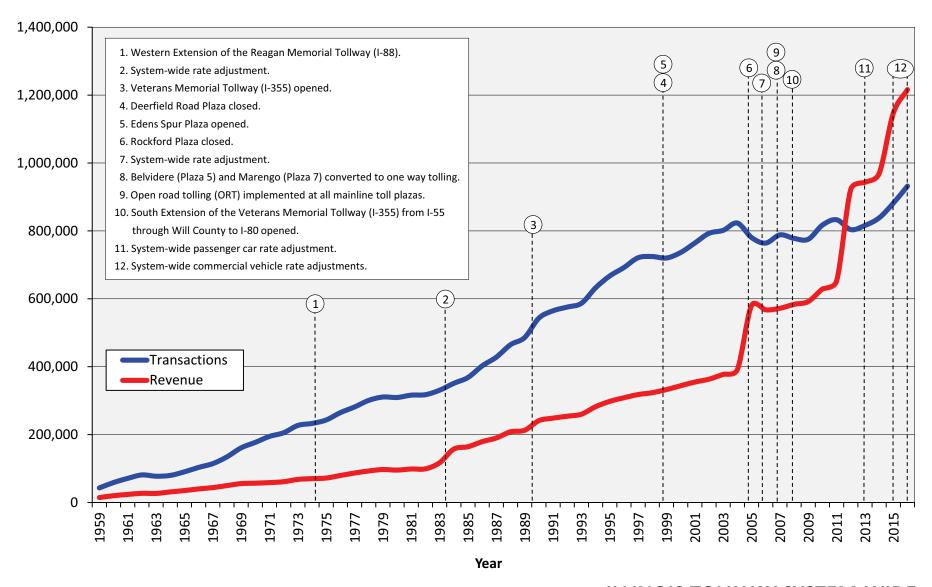


Historical Traffic and Revenue Trends

Figure 2, Table 4, and Table 5 provide the annual transactions and toll revenue on the Illinois Tollway from the first full year of operation in 1959 through 2016. In this report, such historical toll revenue is presented on a different basis than projected toll revenue. The projected toll revenue is of expected revenue, which is the revenue that would be collected if every vehicle paid the exact published toll based on vehicle class, time of day, and payment type. The historical toll revenue, the source of which is ISTHA's Comprehensive Annual Financial Report (CAFR), is the toll revenue after accounting for overpayments, underpayments, exemptions, and toll avoidance. Historical toll revenue does not include tolls and fines collected through the violation enforcement system; these are reported separately in ISTHA's financial statements as Toll Evasion Recovery.

Over the course of the Illinois Tollway's history, transactions have increased steadily with only a few year-to-year declines. However, the rate of transaction growth has slowed as the Illinois Tollway's service area has matured. The average annual increase in transactions in the first 2 decades (1959-1980) was 9.9 percent. Since 1980, transaction growth has been successively lower in each decade. Most recently, transactions have had some volatility with declines occurring in 5 of the last 12 years. Factors such as toll rate increases, system-wide plaza reconfiguration, and the national recession contributed to these declines. For example, transactions declined 3.5 percent in 2012 due to the PC toll rate increase. Transactions increased in the following 4 years, reaching an all-time high of 931.9 million in 2016.

Annual toll revenues have generally displayed a growth pattern similar to transactions. However, periodic jumps in revenue have occurred as a result of toll rate increases. Between 1959 and 1980, revenue increased an average of 9.4 percent per year. In the following decade, revenue growth increased to 9.7 percent per year. Lower growth, 3.6 percent per year, occurred between 1990 and 2000; there were no toll increases during this period. Since 2000, revenue has grown at a faster rate due to PC and CV toll increases in 2005, a PC toll rate increase in 2012, and CV toll rate increases in 2015 and 2016. In 2016, toll revenue increased 6.1 percent to a record high of \$1.216 billion.





ILLINOIS TOLLWAY SYSTEM-WIDE ANNUAL TRANSACTIONS AND TOLL REVENUE (in thousands)



Table 4: Illinois Tollway System-wide Annual Transactions (in thousands)

	Passenger	PC	Commercial	CV		Total
Year	Cars	AAPC ⁽¹⁾	Vehicles	AAPC	Total	AAPC
1959	37,884	-	5,050	-	42,934	-
1964	72,721	13.9%	7,005	6.8%	79,726	13.2%
1969	146,476	15.0%	14,488	15.6%	160,964	15.1%
1970	160,916	9.9%	16,187	11.7%	177,103	10.0%
1975	216,180	6.1%	26,914	10.7%	243,094	6.5%
1980	269,106	4.5%	40,183	8.3%	309,289	4.9%
1982	278,508	1.7%	38,993	-1.5%	317,501	1.3%
1983 ⁽²⁾	290,687	4.4%	40,116	2.9%	330,803	4.2%
1985	324,673	5.7%	43,543	4.2%	368,216	5.5%
1989 ⁽³⁾	428,745	7.2%	57,193	7.1%	485,938	7.2%
1990	485,085	13.1%	57,962	1.3%	543,047	11.8%
1995	597,026	4.2%	70,179	3.9%	667,205	4.2%
2000	664,002	2.1%	72,308	0.6%	736,310	2.0%
2001	687,856	3.6%	76,429	5.7%	764,285	3.8%
2002	715,073	4.0%	77,763	1.7%	792,836	3.7%
2003	693,507	-3.0%	108,096	39.0%	801,603	1.1%
2004	714,120	3.0%	109,025	0.9%	823,145	2.7%
2005 ⁽²⁾	695,378	-2.6%	85,068	-22.0%	780,446	-5.2%
2006 (4)	678,535	-2.4%	85,590	0.6%	764,125	-2.1%
2007 (3)	696,055	2.6%	92,237	7.8%	788,292	3.2%
2008	688,516	-1.1%	89,366	-3.1%	777,882	-1.3%
2009	694,837	0.9%	80,516	-9.9%	775,353	-0.3%
2010	730,797	5.2%	86,286	7.2%	817,083	5.4%
2011	743,195	1.7%	89,633	3.9%	832,828	1.9%
2012 ⁽²⁾	711,680	-4.2%	92,100	2.8%	803,780	-3.5%
2013	720,513	1.2%	95,528	3.7%	816,041	1.5%
2014	737,238	2.3%	101,041	5.8%	838,279	2.7%
2015	777,719	5.5%	103,896	2.8%	881,615	5.2%
2016	823,643	5.9%	108,248	4.2%	931,891	5.7%
Growth rates (AAPC)	023,013	3.370	100,210	11270	331,031	3.770
1959 - 1980		9.8%		10.4%		9.9%
1980 - 1990		6.1%		3.7%		5.8%
1990 - 2000		3.2%		2.2%		3.1%
2000 - 2005		0.9%		3.3%		1.2%
2005 - 2010		1.0%		0.3%		0.9%
2010 - 2016		2.0%		3.9%		2.2%
1) Average Annual Percent (NI.	2.070		3.370		2.270

⁽¹⁾ Average Annual Percent Change

⁽²⁾ System-wide passenger car cash and commercial vehicle (all payment types) rate adjustment (3) Veterans Memorial Tollway (I-355) segments opened

 $^{^{(4)}}$ Open Road Tolling (ORT) implemented at all mainline toll plazas



Table 5: Illinois Tollway System-wide Annual Revenue (in thousands)⁽¹⁾

	Passenger	PC	Commercial	CV		Total
Year	Cars	AAPC	Vehicles	AAPC	Total	AAPC
1959	\$11,943	-	\$2,593	-	\$14,536	-
1964	26,284	17.1%	4,888	13.5%	31,172	16.5%
1969	46,872	12.3%	8,803	12.5%	55,675	12.3%
1970	47,565	1.5%	9,343	6.1%	56,908	2.2%
1975	58,784	4.3%	13,277	7.3%	72,061	4.8%
1980	73,248	4.5%	22,204	10.8%	95,452	5.8%
1982	76,004	1.9%	23,148	2.1%	99,152	1.9%
1983 ⁽²⁾	88,074	15.9%	29,154	25.9%	117,228	18.2%
1985	120,397	16.9%	43,901	22.7%	164,298	18.4%
1989 ⁽³⁾	155,394	6.6%	57,387	6.9%	212,781	6.7%
1990	183,237	17.9%	57,842	0.8%	241,079	13.3%
1995	227,519	4.4%	70,389	4.0%	297,908	4.3%
2000	268,277	3.4%	75,668	1.5%	343,945	2.9%
2001	276,724	3.1%	78,050	3.1%	354,774	3.1%
2002	276,763	0.0%	86,472	10.8%	363,235	2.4%
2003	275,751	-0.4%	101,703	17.6%	377,454	3.9%
2004	287,218	4.2%	104,368	2.6%	391,586	3.7%
2005 (2)	341,352	18.8%	239,090	129.1%	580,442	48.2%
2006 (4)	324,556	-4.9%	242,943	1.6%	567,499	-2.2%
2007 (3)	321,008	-1.1%	251,085	3.4%	572,093	0.8%
2008	335,653	4.6%	247,994	-1.2%	583,647	2.0%
2009	334,520	-0.3%	257,543	3.9%	592,063	1.4%
2010	348,946	4.3%	279,808	8.6%	628,754	6.2%
2011	354,186	1.5%	298,488	6.7%	652,674	3.8%
2012 ⁽²⁾	615,957	73.9%	306,433	2.7%	922,390	41.3%
2013	622,349	1.0%	320,803	4.7%	943,152	2.3%
2014	630,556	1.3%	338,416	5.5%	968,972	2.7%
2015 ⁽⁵⁾	662,720	5.1%	483,909	43.0%	1,146,629	18.3%
2016 ⁽⁵⁾	686,846	3.6%	529,425	9.4%	1,216,298	6.1%
Growth rates (AAPC)						
1959 - 1980		9.0%		10.8%		9.4%
1980 - 1990		9.6%		10.0%		9.7%
1990 - 2000		3.9%		2.7%		3.6%
2000 - 2005		4.9%		25.9%		11.0%
2005 - 2010		0.4%		3.2%		1.6%
2010 - 2016		11.9%		11.2%		11.6%

 $^{^{(1)}}$ Collected Revenue. Source: 2016 Illinois Tollway Comprehensive Annual Financial Report (CAFR).

⁽²⁾ System-wide Rate adjustment
(3) Veterans Memorial Tollway (I-355) segments opened
(4) Open Road Tolling (ORT) implemented at all mainline toll plazas

⁽⁵⁾ CV toll rate increase. Numbers may not add due to rounding.



Recent Performance Trends

System-wide

On January 1, 2012, a toll rate increase went into effect that increased electronic and cash toll rates on PCs by approximately 87.5 percent. CV toll rates were unchanged in 2012. Total transactions in 2012 declined by approximately 3.5 percent from 2011 due in part to the PC toll rate increase and construction impacts. Revenues in 2012 for all vehicles exceeded 2011 by 41.3 percent. Total transactions in 2013 exceeded 2012 by 1.5 percent. In 2013 and 2014, revenues exceeded the previous year by 2.3 and 2.7 percent, respectively.

On January 1, 2015 and January 1, 2016, the first two phases of a CV toll rate increase came into effect. The two increases resulted in a combined CV toll rate increase of 50.0 percent over 2014 rates. Despite the increases, CV transactions exhibited a system-wide increase of 2.8 percent in 2015 and 4.2 percent in 2016. This growth attests to the relatively low elasticity of demand demonstrated by Tollway patrons. In comparison, PC transactions were up 5.5 and 5.9 percent in 2015 and 2016, respectively.

With respect to forecast performance, 2016 PC transactions exceeded the CDM Smith forecast for 2016 by 2.5 percent, while CV transactions exceeded the forecast by 0.6 percent. The increase in transactions contributed to system-wide PC revenues exceeding the forecast for 2016 by 0.9 percent. CV revenues were below forecast by 1.0 percent.

By Facility

Annual revenues by facility are presented in Table 6, while recent monthly transactions on the four Illinois Tollway facilities and system-wide are presented in Table 7 through Table 12. As illustrated, trends on the different facilities have varied.

On the Jane Addams Memorial Tollway, growth on the urbanized eastern section has leveled off in the past 10 years as development has moved westward, past the suburbs and into exurbs. For example, transactions at the Elgin Plaza (representative of exurbs) have grown at a much higher rate than transactions at the Devon Avenue and River Road plazas (representative of the suburbs) in recent years. Growth at the suburban plazas is largely limited by the existing peak-period traffic congestion. This congestion is anticipated to be partially alleviated by the widening and reconstruction of this facility. Between 2012 and 2016, traffic on the Jane Addams was depressed by the major construction work. However, with the completion of construction west of the Elgin Plaza, the facility began to see recovery of traffic volumes in the second half of 2014. Construction east of the Elgin Plaza was completed in December 2016.

The Tri-State Tollway has remained the highest volume route since the Illinois Tollway opened. Though initially intended as a bypass of the Chicago metropolitan area, the Tri-State has since become a commuter route for traffic to and from the City of Chicago, as well as between suburbs.



As development around the corridor has matured, traffic volumes have stabilized, similar to the eastern section of the Jane Addams. In addition to serving as a commuter route, the Tri-State also carries significant CV traffic. The southernmost 5 miles of I-294 are aligned with I-80, a national truck route. The 163rd Street Toll Plaza, just north of the junction with I-80, has by far the highest number of 5-axle truck (Rate Tier 4) transactions on the entire system. In addition, 5-axle trucks account for a significant portion of the total traffic at the 163rd Street Toll Plaza. In 2015, 5-axle trucks accounted for 17.6 percent of total transactions at the plaza, compared with 8.3 percent of transactions system-wide.

The Reagan Memorial Tollway has generally experienced the highest overall growth rate of the three original Illinois Tollway routes, due to a rapidly increasing population in the western suburbs, such as Naperville and Aurora, and employment along the "tech corridor" that flanks I-88. By 2010, widening was completed on the more heavily-travelled eastern section.

The Veterans Memorial Tollway is used by many suburb-to-suburb commuters and directly connects four major Interstate highways: I-80, I-55, I-88, and I-290. Since the completion of the south extension in 2007, the Veterans Memorial Tollway has added an additional interstate route from I-80 to I-90. This has attracted some long-haul truckers looking to bypass more congested areas of the region. The south extension also connects to areas of Will County that are still being developed. Some of the more recent transaction and revenue growth is a result of development at the south end of the route.

IL 390 began tolling between Lake Street and Rohlwing Road on July 5, 2016, contributing to new revenues in the second half of 2016.

Table 6: Illinois Tollway Revenue by Route, 2012-2016 (in thousands)(1)

Illinois Tollway Route	2012 ⁽²⁾	2013 % change	2013	2014 % change	2014	2015 % change	2015 ⁽³⁾	2016 % change	2016 ⁽⁴⁾
Jane Addams Memorial	\$187,798	-4.4%	\$179,626	-0.8%	\$178,269	21.3%	\$216,173	3.8%	\$224,423
Tri-State	\$404,538	4.1%	\$421,112	3.4%	\$435,600	21.5%	\$529,177	6.7%	\$564,780
Reagan Memorial	\$148,262	6.8%	\$158,363	4.2%	\$165,017	12.8%	\$186,111	4.0%	\$193,505
Veterans Memorial	\$181,287	1.2%	\$183,448	3.1%	\$189,126	13.1%	\$213,926	3.3%	\$220,902
Illinois Route 390									\$11,323

⁽¹⁾ Collected revenue, Source: Illinois Tollway 2016 Comprehensive Annual Financial Report (CAFR). Does not include oversized/overweight vehicle revenues.

⁽²⁾ System-wide PC toll rate adjustment in 2012

⁽³⁾ CV toll rates increased by 40.0 percent in 2015

⁽⁴⁾ CV toll rates increased by 7.14 percent in 2016 (total 2015-2016 increase of 50 percent compared to 2014). Tolling on IL 390 began on July 5, 2016.



Table 7: Jane Addams Memorial Tollway Monthly Transactions

Passenger											
Cars	2012	% change	2013	% change	2014	% change	2015	% change	2016	% change	2017
January	11,000,948	2.0%	11,218,391	-5.8%	10,570,907	7.9%	11,403,355	-1.3%	11,256,119	10.8%	12,476,424
February	11,001,861	-6.6%	10,280,567	0.3%	10,311,559	2.2%	10,538,582	4.7%	11,036,023	9.7%	12,106,879
March	12,118,467	-0.7%	12,028,668	0.2%	12,053,594	3.4%	12,465,438	-0.9%	12,347,381	12.7%	13,916,752
April	11,963,079	-0.7%	11,884,062	3.1%	12,255,126	3.8%	12,722,550	-4.2%	12,184,781	15.3%	14,042,999
May	12,749,101	-0.5%	12,681,515	2.0%	12,940,246	3.1%	13,344,445	-2.5%	13,010,318	15.4%	15,017,498
June	13,064,739	-4.6%	12,464,720	2.7%	12,804,273	3.3%	13,229,481	-0.8%	13,125,023	17.9%	15,479,866
July	13,556,902	-3.6%	13,070,761	3.0%	13,464,607	3.7%	13,958,543	-0.3%	13,920,620	15.9%	16,136,909
August	13,629,495	-2.3%	13,311,394	1.2%	13,471,674	2.0%	13,744,428	0.0%	13,738,931	19.1%	16,365,899
September	12,262,773	-3.1%	11,883,399	3.6%	12,312,830	3.1%	12,699,112	0.7%	12,784,457		
October	12,517,782	-1.3%	12,355,193	3.2%	12,750,229	0.8%	12,855,443	0.4%	12,912,226		
November	11,802,051	0.4%	11,845,459	-1.0%	11,732,576	-1.1%	11,602,358	6.2%	12,316,287		
December	11,818,429	0.0%	11,821,951	4.3%	12,333,651	-3.6%	11,888,883	4.5%	12,426,321		
Total	147,485,627	-1.8%	144,846,080	1.5%	147,001,272	3.6%	150,452,618	0.4%	151,058,487	14.8%*	115,543,226*
Commercial											
Vehicles	2012	% change	2013	% change	2014	% change	2015	% change	2016	% change	2017
January	1,465,077	4.3%	1,528,321	-6.6%	1,427,707	5.4%	1,505,213	-3.3%	1,455,172	9.8%	1,598,186
February	1,454,858	-2.1%	1,423,608	-3.7%	1,370,775	3.2%	1,415,235	5.1%	1,487,243	3.6%	1,541,048
March	1,615,344	-2.7%	1,572,105	-1.6%	1,546,543	8.1%	1,671,967	0.4%	1,678,331	8.4%	1,818,549
April	1,576,240	0.8%	1,588,803	1.2%	1,608,098	8.6%	1,746,473	-5.3%	1,654,029	6.3%	1,757,735
May	1,728,065	-5.6%	1,631,882	2.7%	1,676,639	4.1%	1,745,120	0.4%	1,752,216	11.6%	1,955,820
June	1,721,753	-9.6%	1,555,914	6.6%	1,658,759	8.6%	1,801,833	2.0%	1,837,525	9.7%	2,016,141
July	1,717,950	-5.8%	1,618,816	6.7%	1,727,653	4.2%	1,799,607	-3.4%	1,738,960	11.2%	1,934,041
August	1,846,083	-10.1%	1,660,464	1.5%	1,684,867	6.1%	1,786,881	5.4%	1,882,813	14.8%	2,162,011
September	1,626,228	-5.2%	1,542,477	8.2%	1,668,710	6.0%	1,768,049	0.3%	1,773,834		
October	1,757,982	-4.8%	1,674,342	4.9%	1,756,317	5.1%	1,846,250	-2.6%	1,797,443		
November	1,564,570	-4.7%	1,491,307	1.2%	1,509,233	5.6%	1,593,096	6.4%	1,694,351		
December	1,402,038	-1.0%	1,388,654	11.8%	1,552,257	-0.5%	1,543,965	3.5%	1,598,663		
Total	19,476,188	-4.1%	18,676,693	2.7%	19,187,558	5.4%	20,223,689	0.6%	20,350,580	9.6%*	14,783,531*
All Vehicles Total	166,961,815	-2.1%	163,522,773	1.6%	166,188,830	2.7%	170,676,307	0.4%	171,409,067	14.2%*	130,326,757*

^{*}Year-to-Date



Table 8: Tri-State Tollway Monthly Transactions

Passenger											
Cars	2012	% change	2013	% change	2014	% change	2015	% change	2016	% change	2017
January	21,888,645	2.7%	22,488,907	-4.4%	21,502,288	12.2%	24,131,583	7.1%	25,850,490	3.8%	26,829,779
February	21,923,586	-5.4%	20,748,454	1.6%	21,072,104	5.8%	22,287,995	14.5%	25,518,386	0.6%	25,660,571
March	24,505,020	-1.2%	24,220,134	3.1%	24,960,586	8.1%	26,975,165	8.0%	29,139,069	1.3%	29,518,768
April	24,299,559	0.7%	24,464,595	5.0%	25,691,316	7.5%	27,613,191	4.5%	28,843,747	1.8%	29,357,889
May	26,294,042	2.0%	26,827,678	3.8%	27,844,759	6.2%	29,580,696	5.3%	31,148,360	1.4%	31,580,843
June	26,334,517	0.7%	26,523,078	4.8%	27,791,138	8.0%	30,021,033	4.2%	31,286,198	1.5%	31,741,369
July	26,536,316	5.7%	28,036,457	3.9%	29,141,603	8.9%	31,738,508	2.3%	32,452,884	-0.9%	32,149,254
August	26,768,268	7.7%	28,826,222	0.1%	28,866,409	8.2%	31,227,450	2.8%	32,098,490	0.8%	32,344,656
September	24,042,345	7.4%	25,817,482	2.3%	26,418,897	9.8%	29,002,485	3.7%	30,077,803		
October	25,286,138	7.0%	27,059,245	3.1%	27,885,294	7.8%	30,065,773	2.8%	30,895,165		
November	23,841,024	3.0%	24,554,305	3.5%	25,421,833	7.9%	27,432,293	5.4%	28,916,196		
December	23,215,247	4.4%	24,242,701	7.7%	26,112,957	6.6%	27,835,222	-0.3%	27,745,597		
Total	294,934,707	3.0%	303,809,258	2.9%	312,709,184	8.1%	337,911,394	4.8%	353,972,385	1.2%*	239,183,129
Commercial											
Vehicles	2012	% change	2013	% change	2014	% change	2015	% change	2016	% change	2017
January	3,822,579	4.1%	3,977,758	1.0%	4,018,042	6.5%	4,278,507	0.1%	4,284,468	7.2%	4,593,775
February	3,805,841	-3.4%	3,676,688	5.1%	3,865,803	3.6%	4,003,393	9.1%	4,367,974	-0.4%	4,352,285
March	4,219,253	-3.8%	4,057,628	7.7%	4,368,731	7.7%	4,706,799	4.5%	4,916,721	3.1%	5,069,695
April	4,115,270	4.0%	4,279,014	7.3%	4,590,622	4.8%	4,810,234	0.3%	4,826,834	-1.4%	4,757,736
May	4,426,781	3.1%	4,562,532	4.7%	4,778,306	0.6%	4,804,733	4.1%	4,999,967	5.2%	5,260,208
June	4,316,717	0.9%	4,356,998	9.0%	4,747,039	4.4%	4,957,449	4.4%	5,173,897	1.7%	5,260,653
July	4,166,988	9.0%	4,541,255	7.5%	4,881,728	2.0%	4,980,603	-2.9%	4,834,998	0.7%	4,868,398
August	4,465,547	5.7%	4,721,636	1.6%	4,795,245	3.1%	4,941,940	7.0%	5,287,876	2.7%	5,432,999
September	3,951,726	11.0%	4,387,954	8.5%	4,761,653	2.9%	4,897,625	2.3%	5,008,117		
October	4,406,470	9.5%	4,823,053	5.8%	5,104,024	0.3%	5,117,679	-0.4%	5,094,941		
November	4,049,231	3.6%	4,195,502	3.9%	4,359,200	3.9%	4,530,405	8.3%	4,906,004		
December	3,649,187	10.9%	4,048,415	10.7%	4,479,744	2.5%	4,590,721	2.6%	4,709,813		
Total	49,395,590	4.5%	51,628,433	6.0%	54,750,137	3.4%	56,620,088	3.2%	58,411,610	2.3%*	39,595,749

^{*}Year-to-Date



Table 9: Reagan Memorial Tollway Monthly Transactions

Passenger											
Cars	2012	% change	2013	% change	2014	% change	2015	% change	2016	% change	2017
January	9,476,941	2.5%	9,714,473	-4.7%	9,257,750	10.2%	10,198,736	3.7%	10,577,439	1.2%	10,699,824
February	9,579,526	-6.0%	9,006,071	0.7%	9,069,210	4.2%	9,447,808	11.1%	10,500,003	-1.7%	10,316,301
March	10,548,555	-1.6%	10,375,156	2.3%	10,618,833	5.7%	11,223,444	4.9%	11,770,514	-0.7%	11,689,063
April	10,352,167	1.4%	10,492,927	3.7%	10,884,232	4.7%	11,391,450	1.1%	11,521,477	0.1%	11,530,580
May	11,040,375	3.4%	11,411,719	2.8%	11,736,090	1.7%	11,936,108	2.4%	12,224,933	2.0%	12,466,989
June	10,835,782	1.6%	11,007,879	3.7%	11,418,111	2.6%	11,719,846	2.2%	11,973,122	2.2%	12,241,570
July	10,817,661	6.0%	11,464,049	3.5%	11,870,512	3.0%	12,224,204	-1.6%	12,031,863	1.5%	12,206,584
August	11,107,931	6.1%	11,782,512	0.7%	11,862,329	1.8%	12,075,693	1.3%	12,235,315	2.8%	12,581,687
September	10,319,275	5.5%	10,888,709	3.9%	11,309,668	3.4%	11,698,731	0.6%	11,766,584		
October	10,864,723	4.7%	11,380,248	4.2%	11,863,371	2.3%	12,138,528	0.1%	12,151,971		
November	10,320,300	2.2%	10,551,593	1.7%	10,726,625	3.8%	11,139,528	3.2%	11,494,308		
December	10,126,787	2.8%	10,408,580	6.9%	11,121,735	3.1%	11,469,061	-2.7%	11,164,091		
Total	125,390,023	2.5%	128,483,916	2.5%	131,738,466	3.7%	136,663,137	2.0%	139,411,620	1.0%*	93,732,598*
Commercial											
Vehicles	2012	% change	2013	% change	2014	% change	2015	% change	2016	% change	2017
January	847,571	3.3%	875,326	13.8%	996,221	-1.0%	986,601	-1.1%	975,386	2.3%	998,161
February	831,052	-1.1%	821,605	13.6%	933,484	-2.8%	907,225	10.4%	1,001,623	-6.3%	938,766
March	926,715	-1.7%	910,724	16.7%	1,062,729	1.6%	1,079,518	5.6%	1,139,455	-2.9%	1,106,122
April	923,464	10.5%	1,020,457	12.0%	1,142,807	-0.5%	1,136,845	-0.9%	1,126,742	-7.4%	1,043,637
May	1,010,999	14.7%	1,159,616	4.2%	1,208,435	-4.9%	1,148,958	1.2%	1,163,117	1.1%	1,176,438
June	987,457	11.4%	1,099,822	10.1%	1,210,976	-0.6%	1,203,281	1.5%	1,221,222	-1.2%	1,206,819
July	949,612	22.8%	1,166,066	6.6%	1,242,657	-3.5%	1,199,139	-6.3%	1,124,144	-0.3%	1,120,858
August	1,030,802	18.3%	1,219,118	2.5%	1,249,561	-6.5%	1,168,588	3.4%	1,208,425	3.8%	1,254,768
September	937,737	22.4%	1,147,388	9.2%	1,252,474	-5.7%	1,181,085	-1.3%	1,165,415		
October	1,056,482	17.5%	1,241,198	7.0%	1,328,493	-8.4%	1,216,524	-2.4%	1,187,077		
November	962,946	11.7%	1,075,671	-0.1%	1,074,449	-0.2%	1,072,098	5.8%	1,133,948		
December	838,457	22.5%	1,027,344	4.7%	1,075,321	-1.4%	1,060,477	-0.8%	1,051,789		
Total	11,303,294	12.9%	12,764,335	7.9%	13,777,607	-3.0%	13,360,339	1.0%	13,498,343	-1.3%*	8,845,569*
All Vehicles Total	136,693,317	3.3%	141,248,251	3.0%	145,516,073	3.1%	150,023,476	1.9%	152,909,963	0.8%*	102,578,167*

^{*}Year-to-Date



Table 10: Veterans Memorial Tollway Monthly Transactions

Passenger											
Cars	2012	% change	2013	% change	2014	% change	2015	% change	2016	% change	2017
January	10,654,926	4.8%	11,167,898	-6.9%	10,393,775	9.7%	11,401,361	4.0%	11,858,990	1.3%	12,008,874
February	10,707,624	-3.9%	10,286,936	-1.3%	10,149,949	4.0%	10,556,284	11.0%	11,717,476	-1.8%	11,501,276
March	11,753,103	-0.9%	11,647,617	1.1%	11,778,098	5.1%	12,383,925	5.4%	13,047,276	0.1%	13,053,918
April	11,614,995	2.8%	11,945,670	2.2%	12,204,684	3.7%	12,653,483	1.6%	12,856,571	0.5%	12,917,852
May	12,662,271	0.7%	12,749,711	1.3%	12,914,243	2.7%	13,261,375	2.4%	13,586,170	2.3%	13,896,221
June	12,710,736	-3.4%	12,279,938	3.7%	12,733,089	5.1%	13,381,433	1.9%	13,637,079	2.8%	14,013,600
July	12,647,587	-0.2%	12,617,194	3.0%	12,995,869	5.9%	13,765,850	-1.9%	13,500,456	1.8%	13,745,712
August	12,933,484	-0.4%	12,883,717	0.5%	12,944,744	4.3%	13,497,499	1.7%	13,731,750	3.2%	14,172,875
September	12,107,441	-1.3%	11,948,186	4.1%	12,435,426	4.9%	13,050,465	0.0%	13,047,152		
October	12,636,743	-0.2%	12,615,903	4.0%	13,117,534	3.5%	13,576,411	-1.5%	13,368,486		
November	11,842,701	-1.8%	11,630,216	1.2%	11,770,794	4.7%	12,326,061	2.6%	12,646,881		
December	11,598,451	0.0%	11,600,967	6.5%	12,351,236	3.9%	12,837,718	-2.4%	12,532,704		
Total	143,870,062	-0.3%	143,373,953	1.7%	145,789,441	4.7%	152,691,865	1.9%	155,530,991	1.3%*	105,310,328*
Commercial											
Vehicles	2012	% change	2013	% change	2014	% change	2015	% change	2016	% change	2017
January	816,584	13.3%	924,973	3.1%	953,582	4.3%	994,841	-0.9%	986,134	5.9%	1,044,770
February	801,968	7.2%	859,828	3.0%	885,433	1.4%	897,721	12.4%	1,009,213	-1.8%	990,960
March	903,256	1.6%	917,350	8.2%	992,940	7.2%	1,064,173	6.1%	1,129,275	2.4%	1,156,540
April	925,247	11.3%	1,030,006	6.2%	1,093,579	4.9%	1,146,660	0.5%	1,152,348	-2.8%	1,119,620
May	1,056,533	6.5%	1,125,394	4.6%	1,177,630	-0.6%	1,170,813	4.3%	1,220,615	5.3%	1,285,820
June	1,057,580	-0.7%	1,049,733	11.9%	1,174,911	4.9%	1,232,579	4.3%	1,285,937	3.6%	1,332,168
July	1,060,347	5.3%	1,116,212	9.9%	1,226,372	2.0%	1,251,252	-4.0%	1,200,774	1.8%	1,222,314
August	1,160,530	-1.4%	1,144,621	4.7%	1,198,376	1.8%	1,220,053	6.4%	1,297,983	5.3%	1,366,769
September	1,042,758	4.4%	1,089,096	11.8%	1,218,043	0.6%	1,225,700	0.4%	1,230,928		
October	1,184,347	0.8%	1,194,401	8.3%	1,293,566	-1.4%	1,276,046	-2.5%	1,243,963		
November	1,036,562	0.2%	1,038,401	1.3%	1,051,773	6.6%	1,120,669	6.1%	1,188,772		
December	879,128	10.2%	968,898	9.3%	1,059,464	3.0%	1,091,763	1.6%	1,109,663		
Total	11,924,840	4.5%	12,458,913	7.0%	13,325,669	2.8%	13,692,270	2.7%	14,055,605	2.5%*	9,518,961*
All Vehicles Total	155,794,902	0.0%	155,832,866	2.1%	159,115,110	4.6%	166,384,135	1.9%	169,586,596	1.4%*	114,829,289*

^{*}Year-to-Date



Table 11: Illinois Route 390 Tollway Monthly Transactions

Passenger Cars	2012	% change	2013	% shange	2014	9/ shanga	2015	% change	2016	% shange	2017
January	2012	% change	2013	% change	2014	% change	2015	% change	2016	% change	3,697,662
											3,445,820
February											3,873,870
March											3,816,741
April											4,154,891
May June											4,185,102
									3,598,227	14.1%	4,185,102
July											
August									4,200,226	4.0%	4,366,231
September									3,993,977		
October									4,151,140		
November									3,895,510		
December									3,830,159		
Total									23,669,239		31,646,510*
Commercial											
Vehicles	2012	% change	2013	% change	2014	% change	2015	% change	2016	% change	2017
January											245,887
February											236,239
March											284,565
April											279,995
May											326,084
June											339,024
July									307,149	1.3%	311,155
August									358,380	-0.1%	358,074
September									336,767		
October									346,105		
November									314,090		
December									269,477		
Total									1,931,968		2,381,023*
All Vehicles Total									25,601,207	-	34,027,533*



Table 12: Total Illinois Tollway System Monthly Transactions

Passenger											
Cars	2012	% change	2013	% change	2014	% change	2015	% change	2016	% change	2017
January	53,021,460	3.0%	54,589,669	-5.2%	51,724,720	10.5%	57,135,035	4.2%	59,543,038	10.4%	65,712,563
February	53,212,597	-5.4%	50,322,028	0.6%	50,602,822	4.4%	52,830,669	11.2%	58,771,888	7.2%	63,030,847
March	58,925,145	-1.1%	58,271,575	2.0%	59,411,111	6.1%	63,047,972	5.2%	66,304,240	8.7%	72,052,371
April	58,229,800	1.0%	58,787,254	3.8%	61,035,358	5.5%	64,380,674	1.6%	65,406,576	9.6%	71,666,061
May	62,745,789	1.5%	63,670,623	2.8%	65,435,338	4.1%	68,122,624	2.7%	69,969,781	10.2%	77,116,442
June	62,945,774	-1.1%	62,275,615	4.0%	64,746,611	5.6%	68,351,793	2.4%	70,021,422	10.9%	77,661,507
July	63,558,466	2.6%	65,188,461	3.5%	67,472,591	6.2%	71,687,105	5.3%	75,504,050	3.8%	78,344,652
August	64,439,178	3.7%	66,803,845	0.5%	67,145,156	5.1%	70,545,070	7.7%	76,004,712	5.0%	79,831,348
September	58,731,834	3.1%	60,537,776	3.2%	62,476,821	6.4%	66,450,793	7.9%	71,669,973		
October	61,305,386	3.4%	63,410,589	3.5%	65,616,428	4.6%	68,636,155	7.1%	73,478,988		
November	57,806,076	1.3%	58,581,573	1.8%	59,651,828	4.8%	62,500,240	10.8%	69,269,182		
December	56,758,914	2.3%	58,074,199	6.6%	61,919,579	3.4%	64,030,884	5.7%	67,698,872		
Total	711,680,419	1.2%	720,513,207	2.3%	737,238,363	5.9%	777,719,014	5.9%	823,642,722	8.6%*	585,415,791*
Commercial											
Vehicles	2012	% change	2013	% change	2014	% change	2015	% change	2016	% change	2017
January	6,951,811	5.1%	7,306,378	1.2%	7,395,552	5.0%	7,765,162	-0.8%	7,701,160	10.1%	8,480,779
February	6,893,719	-1.6%	6,781,729	4.00/			7 000 574	0.00/			
	0,033,713		0,701,723	4.0%	7,055,495	2.4%	7,223,574	8.9%	7,866,053	2.5%	8,059,298
March	7,664,568	-2.7%	7,457,807	6.9%	7,055,495	2.4% 6.9%	7,223,574 8,522,457	8.9% 4.0%	7,866,053 8,863,782	2.5% 6.4%	9,435,471
March April											
	7,664,568	-2.7%	7,457,807	6.9%	7,970,943	6.9%	8,522,457	4.0%	8,863,782	6.4%	9,435,471
April	7,664,568 7,540,221	-2.7% 5.0%	7,457,807 7,918,280	6.9% 6.5%	7,970,943 8,435,106	6.9% 4.8%	8,522,457 8,840,212	4.0% -0.9%	8,863,782 8,759,953	6.4% 2.3%	9,435,471 8,958,723
April May	7,664,568 7,540,221 8,222,378	-2.7% 5.0% 3.1%	7,457,807 7,918,280 8,479,424	6.9% 6.5% 4.3%	7,970,943 8,435,106 8,841,010	6.9% 4.8% 0.3%	8,522,457 8,840,212 8,869,624	4.0% -0.9% 3.0%	8,863,782 8,759,953 9,135,915	6.4% 2.3% 9.5%	9,435,471 8,958,723 10,004,370
April May June	7,664,568 7,540,221 8,222,378 8,083,507	-2.7% 5.0% 3.1% -0.3%	7,457,807 7,918,280 8,479,424 8,062,467	6.9% 6.5% 4.3% 9.0%	7,970,943 8,435,106 8,841,010 8,791,685	6.9% 4.8% 0.3% 4.6%	8,522,457 8,840,212 8,869,624 9,195,142	4.0% -0.9% 3.0% 3.5%	8,863,782 8,759,953 9,135,915 9,518,581	6.4% 2.3% 9.5% 6.7%	9,435,471 8,958,723 10,004,370 10,154,805
April May June July	7,664,568 7,540,221 8,222,378 8,083,507 7,894,897	-2.7% 5.0% 3.1% -0.3% 6.9%	7,457,807 7,918,280 8,479,424 8,062,467 8,442,349	6.9% 6.5% 4.3% 9.0% 7.5%	7,970,943 8,435,106 8,841,010 8,791,685 9,078,410	6.9% 4.8% 0.3% 4.6% 1.7%	8,522,457 8,840,212 8,869,624 9,195,142 9,230,601	4.0% -0.9% 3.0% 3.5% -0.3%	8,863,782 8,759,953 9,135,915 9,518,581 9,206,025	6.4% 2.3% 9.5% 6.7% 2.7%	9,435,471 8,958,723 10,004,370 10,154,805 9,456,766
April May June July August	7,664,568 7,540,221 8,222,378 8,083,507 7,894,897 8,502,962	-2.7% 5.0% 3.1% -0.3% 6.9% 2.9%	7,457,807 7,918,280 8,479,424 8,062,467 8,442,349 8,745,839	6.9% 6.5% 4.3% 9.0% 7.5% 2.1%	7,970,943 8,435,106 8,841,010 8,791,685 9,078,410 8,928,049	6.9% 4.8% 0.3% 4.6% 1.7% 2.1%	8,522,457 8,840,212 8,869,624 9,195,142 9,230,601 9,117,462	4.0% -0.9% 3.0% 3.5% -0.3% 10.1%	8,863,782 8,759,953 9,135,915 9,518,581 9,206,025 10,035,477	6.4% 2.3% 9.5% 6.7% 2.7%	9,435,471 8,958,723 10,004,370 10,154,805 9,456,766
April May June July August September	7,664,568 7,540,221 8,222,378 8,083,507 7,894,897 8,502,962 7,558,449	-2.7% 5.0% 3.1% -0.3% 6.9% 2.9% 8.1%	7,457,807 7,918,280 8,479,424 8,062,467 8,442,349 8,745,839 8,166,915	6.9% 6.5% 4.3% 9.0% 7.5% 2.1% 9.0%	7,970,943 8,435,106 8,841,010 8,791,685 9,078,410 8,928,049 8,900,880	6.9% 4.8% 0.3% 4.6% 1.7% 2.1%	8,522,457 8,840,212 8,869,624 9,195,142 9,230,601 9,117,462 9,072,459	4.0% -0.9% 3.0% 3.5% -0.3% 10.1% 4.9%	8,863,782 8,759,953 9,135,915 9,518,581 9,206,025 10,035,477 9,515,061	6.4% 2.3% 9.5% 6.7% 2.7%	9,435,471 8,958,723 10,004,370 10,154,805 9,456,766
April May June July August September October	7,664,568 7,540,221 8,222,378 8,083,507 7,894,897 8,502,962 7,558,449 8,405,281	-2.7% 5.0% 3.1% -0.3% 6.9% 2.9% 8.1% 6.3%	7,457,807 7,918,280 8,479,424 8,062,467 8,442,349 8,745,839 8,166,915 8,932,994	6.9% 6.5% 4.3% 9.0% 7.5% 2.1% 9.0% 6.2%	7,970,943 8,435,106 8,841,010 8,791,685 9,078,410 8,928,049 8,900,880 9,482,400	6.9% 4.8% 0.3% 4.6% 1.7% 2.1% 1.9%	8,522,457 8,840,212 8,869,624 9,195,142 9,230,601 9,117,462 9,072,459 9,456,499	4.0% -0.9% 3.0% 3.5% -0.3% 10.1% 4.9% 2.3%	8,863,782 8,759,953 9,135,915 9,518,581 9,206,025 10,035,477 9,515,061 9,669,529	6.4% 2.3% 9.5% 6.7% 2.7%	9,435,471 8,958,723 10,004,370 10,154,805 9,456,766
April May June July August September October November	7,664,568 7,540,221 8,222,378 8,083,507 7,894,897 8,502,962 7,558,449 8,405,281 7,613,309	-2.7% 5.0% 3.1% -0.3% 6.9% 2.9% 8.1% 6.3% 2.5%	7,457,807 7,918,280 8,479,424 8,062,467 8,442,349 8,745,839 8,166,915 8,932,994 7,800,881	6.9% 6.5% 4.3% 9.0% 7.5% 2.1% 9.0% 6.2% 2.5%	7,970,943 8,435,106 8,841,010 8,791,685 9,078,410 8,928,049 8,900,880 9,482,400 7,994,655	6.9% 4.8% 0.3% 4.6% 1.7% 2.1% 1.9% -0.3% 4.0%	8,522,457 8,840,212 8,869,624 9,195,142 9,230,601 9,117,462 9,072,459 9,456,499 8,316,268	4.0% -0.9% 3.0% 3.5% -0.3% 10.1% 4.9% 2.3% 11.1%	8,863,782 8,759,953 9,135,915 9,518,581 9,206,025 10,035,477 9,515,061 9,669,529 9,237,165	6.4% 2.3% 9.5% 6.7% 2.7%	9,435,471 8,958,723 10,004,370 10,154,805 9,456,766

^{*}Year-to-Date



Regional Socioeconomic Characteristics

Regional socioeconomic characteristics are a principal driver of travel demand and have a significant impact on the ongoing usage of a toll facility. Population and employment are the two most important variables used in socioeconomic forecasts for transportation planning. From these socioeconomic variables, transportation planners forecast trip origins and destinations, trip distribution (linking origins and estimations), modal choice (auto, train, bus, walk), and trip assignment (specific route taken). The total of all auto trips assigned to Illinois Tollway routes provide the basis for revenue estimation. As such, it is critical to review these underlying demographic assumptions.

The official, regional forecasting body—the Chicago Metropolitan Agency for Planning (CMAP)—adopted the most recent regional comprehensive plan and official socioeconomic forecasts on October 13, 2010. While CMAP has conducted several subsequent updates in support of the regional air quality conformity analysis, the underlying socioeconomic forecasts have not varied significantly from the October 2010 forecasts. In support of the 2013 Comprehensive Report, CDM Smith, in conjunction with independent economist the al Chalabi Group (ACG), verified and refined the CMAP assumptions. The socioeconomic forecast used in the comprehensive study T&R estimates was a hybrid of the CMAP and ACG forecasts. This section provides a summary of the most recent demographic and economic information.

Service Area Characteristics

The Illinois Tollway service area consists of 15 Illinois counties. The Illinois Tollway passes directly through 11 of these counties, while the other four are adjacent to and contribute significant traffic to the Illinois Tollway. These are Boone, Cook, DeKalb, DuPage, Grundy, Kane, Kankakee, Kendall, Lake, LaSalle, Lee, McHenry, Ogle, Will, and Winnebago counties. The 11 counties directly served by the Illinois Tollway can be grouped into four sets: core counties, collar counties, the Rockford Metropolitan Statistical Area (MSA), and rural counties. The characteristics of these sets are described in detail below.

Cook, DuPage, and Lake counties make up the core Illinois Tollway counties, from which the majority of toll revenue and transactions are generated. Cook and DuPage counties are both mature counties where population growth has leveled off. Lake County is somewhat behind in its development maturity relative to Cook and DuPage counties. However, its growth began flattening between the 2000 and 2010 censuses. The combined population of the core counties increased just 7.3 percent in the period between 1980 and 2010, from 6.35 million to 6.81 million. Due to their already large population bases, these three core counties still account for approximately 31.0 percent of the absolute growth in population among the 15 Illinois counties in the Illinois Tollway service area. Employment growth has occurred at a faster and sustained pace in the core counties, increasing 24.3 percent—from 3.41 to 4.24 million—between 1980 and 2010. This represents two-thirds of all job growth in the 15-county region during this period.



The collar counties are located just outside the core counties and include Will, Kane, McHenry, and DeKalb. Growth in the four collar counties was slower during the 1950-1990 period of suburbanization—the period when Cook, DuPage, and Lake counties were growing most rapidly. However, after 1990, growth in these four collar counties accelerated as land available for development diminished in the core counties. Collectively, the collar counties doubled in population between 1980 and 2010—from 0.79 million to 1.61 million persons. This accounted for 56.0 percent of all population growth in the 15-county region. Employment grew at an even faster rate of 120.7 percent during the same period (from 292,040 to 644,484 jobs). However, the employment-to-population ratio (0.429) lags the 15-county regional average. The high employment-to-population ratios in DuPage, Lake, and north suburban Cook counties, paired with the low ratios in the collar counties, indicate that many collar county residents commute to jobs in these core counties.

The Rockford MSA is comprised of Winnebago and Boone counties. The City of Rockford, located within Winnebago County, was the second largest city in Illinois throughout the 20th century, but was overtaken by Aurora in the 2000 census. Winnebago County's population stagnated between 1970 and 1990, reflecting a downturn in the nation's manufacturing base. However, the county's population grew by 16.9 percent between 1990 and 2010.

Lee and Ogle counties are located at the western end of the Reagan Memorial Tollway. Both counties are largely rural in character and are expected to remain rural throughout the forecast period. The population of Lee County decreased 5.0 percent between 1970 and 2010 to 36,032. The largest city in Lee County is Dixon, which (as of the 2010 Census) had a population of 15,733. The population of Ogle County has grown steadily: between 1970 and 2010, the population increased from 43,804 to 53,485, a 22.1 percent increase. The largest city in Ogle County is Rochelle, which had a population of 9,574 as of the 2010 census.

Population and Employment Forecasts

ACG population and employment forecasts for the Illinois Tollway region are based on the analysis of past trends; the comparative, independent regional forecasts; the outlook for development of Illinois counties in the Chicago and Rockford MSAs; and the distribution of regional socioeconomic forecasts to sub-areas (townships) and their aggregation to counties. The result is presented as ACG's recommended forecasts. As previously indicated, the ACG analysis is one of several inputs into the adjustments that CDM Smith ultimately made to the regional travel demand model. Table 13 presents a summary of a county-level adjusted population forecast in the region, as recommended by ACG. As noted, the population of the 7-county CMAP region is estimated to grow to almost 10.4 million by the year 2040, equating to growth of 0.7 percent per year over 30 years. The combined Chicago and Rockford MSA Illinois Tollway service area is estimated to reach 12.0 million in population by the same year, also with a growth of 0.7 percent per year. Table 14 presents the estimated employment forecasts by county for the 15-county



Illinois Tollway service area. Region-wide employment is estimated to reach 7.5 million by the year 2040, growing at a rate of 1.0 percent per year over 30 years. This is in line with growth over the previous 30 years, though it exceeds growth experienced between 2007 and 2012.

Population growth between 2010 and 2020 is anticipated to be distributed throughout all parts of the region. Areas that are anticipated to experience the greatest growth are areas where growth had been high prior to the 2008-2009 recession. These areas include northern Will, southern Cook, DuPage, and Lake counties, as well as those townships immediately west of DuPage, northern Cook, and Lake counties. Growth in population between 2020 and 2030 is anticipated to shift to the townships in collar counties to the north, south, and west of the core Chicago metropolitan area. Northern Cook and DuPage counties are also expected to experience some growth in this period, albeit at a slower pace than in the previous decade. Between 2030 and 2040, population growth is expected to continue to shift outward from the urban core and collar counties. This period also shows significant areas of no change in northern and western Cook and DuPage counties.

Considering the population forecasts, the general picture is that of a central city (Chicago) remaining vibrant and growing, but reaching capacity; a southern portion of the region growing to levels previously experienced in the north and west of the metropolitan area; sustained regional growth, driving higher densities at the region's edges; and a maturing inner suburban area.

Employment growth is anticipated to occur throughout the region. Growth is anticipated to be well-distributed with few areas of no employment growth. Stronger employment growth in the collar counties coincides with areas of population growth. Between 2020 and 2030, employment growth between 2020 and 2030 is anticipated to continue at the edges of the core county region, servicing the rapidly developing southwest sector of the region, such as Will County. Between 2030 and 2040, employment growth is anticipated to increase in the urban center with slightly lower growth in the suburban and rural counties. Over the 30-year forecast period between 2010 and 2040, employment in the 7-county CMAP region and 15-county area is estimated to grow by 34.7 and 34.2 percent, respectively. Growth at the county-level ranges from 0.1 to 2.6 percent per year.



Table 13: ACG-Recommended Population Forecasts by County (thousands)

	Total Population	Total Population	Total Population	Total Population	AAPC
County Name	2010	2020	2030	2040	2010-2040
Counties within CMAP Region					
City of Chicago - Cook County	2,695.6	2,850.3	2,885.1	2,908.5	0.3%
Suburban Cook - North	1,062.6	1,098.2	1,112.9	1,118.2	0.2%
Suburban Cook - South	793.9	830.7	869.9	888.7	0.4%
Suburban Cook - West	642.6	665.4	665.8	656.4	0.1%
Cook County - Total	5,194.7	5,444.6	5,533.7	5,571.7	0.2%
DuPage County	916.9	979.9	1,002.5	1,011.4	0.3%
Kane County	515.3	579.1	682.5	803.2	1.5%
Kendall County	114.7	136.4	191.7	245.8	2.6%
Lake County	703.5	780.8	864.6	923.4	0.9%
McHenry County	308.8	342.6	440.4	544.0	1.9%
Will County	677.6	829.8	1,064.3	1,270.0	2.1%
7-county CMAP Region	8,431.4	9,093.2	9,779.7	10,369.6	0.7%
Counties External to CMAP Region					
Boone County	54.2	65.1	72.1	80.0	1.3%
DeKalb County	105.2	117.9	128.6	133.5	0.8%
Grundy County	50.1	56.9	64.2	71.6	1.2%
Kankakee County	113.4	118.5	132.7	137.5	0.6%
LaSalle County	113.9	113.8	114.4	116.5	0.1%
Lee County	4.1	4.2	4.3	4.6	0.4%
Ogle County	20.7	22.0	23.2	24.3	0.5%
Winnebago County	295.3	314.8	334.6	354.4	0.6%
Sum of above Counties	9,188.1	9,906.5	10,653.8	11,291.9	0.7%
Chicago MSA	9,461.1	10,273.2	11,041.9	11,699.6	0.7%
Rockford MSA	349.4	379.9	406.7	434.4	0.7%
Combined Chicago & Rockford MSAs	9,810.5	10,653.1	11,448.6	12,134.0	0.7%

Numbers may not add up due to rounding.



Table 14: ACG-Recommended Employment Forecasts by County (thousands)

	Total Total		Total	Total		
	Employment	Employment	Employment	Employment	AAPC	
County Name	2010	2020	2030	2040	2010-2040	
Counties within CMAP Region						
City of Chicago - Cook County	1,604.9	1,613.2	1,621.5	1,715.0	0.2%	
Suburban Cook – North	824.8	864.1	898.1	921.4	0.4%	
Suburban Cook - South	334.8	382.6	435.3	468.1	1.1%	
Suburban Cook - West	358.3	388.0	416.5	430.4	0.6%	
Cook County – Total	3,122.7	3,247.9	3,371.4	3,534.9	0.4%	
DuPage County	689.7	771.4	823.6	851.7	0.7%	
Kane County	257.3	353.4	434.0	509.6	2.3%	
Kendall County	29.8	50.0	70.1	90.2	3.8%	
Lake County	428.9	506.1	585.8	638.1	1.3%	
McHenry County	134.8	182.9	264.6	321.5	2.9%	
Will County	252.3	378.1	540.0	673.0	3.3%	
7-county CMAP Region	4,915.6	5,489.8	6,089.5	6,619.0	1.0%	
Counties External to CMAP Region						
Boone County	19.8	22.0	24.2	26.5	1.0%	
DeKalb County	52.8	58.5	64.2	70.0	0.9%	
Grundy County	21.9	26.7	31.6	36.4	1.7%	
Kankakee County	55.2	60.9	66.6	72.3	0.9%	
LaSalle County	55.1	57.4	59.7	62.0	0.4%	
Lee County	0.8	0.9	1.0	1.0	1.1%	
Ogle County	10.0	11.3	12.6	13.4	1.0%	
Winnebago County	155.3	168.0	180.7	193.4	0.7%	
Sum of above Counties	5,286.5	5,895.5	6,530.0	7,094.0	1.0%	
Chicago MSA	5,418.5	6,040.3	6,687.2	7,257.4	1.0%	
Rockford MSA	175.1	190.0	204.8	219.9	0.8%	
Combined Chicago & Rockford MSAs	5,593.7	6,230.2	6,892.0	7,477.3	1.0%	

Numbers may not add up due to rounding.



Comparison of Forecasts to Other Sources

Direct comparison of socioeconomic forecasts can be difficult due to different definitions of geographic areas and variables by forecasting organizations. Nonetheless, a broad-level comparison of socioeconomic characteristics is conducted herein for a standardized geographic area, comprised of the 6-county former Northern Illinois Planning Commission (NIPC) region, which includes Cook, DuPage, Kane, Lake McHenry, and Will counties. These six counties constitute the Chicago MSA, as defined in the 1960s and 1970s, though the definition has since changed to include other surrounding counties in Illinois and adjacent states. Socioeconomic variables compared include: population, employment, gross domestic product (GDP), and unemployment rates.

Figure 3 depicts historical population for the 6-county NIPC region, with vintage and most-recent forecasts from Woods & Poole Economics² (W&P), NIPC/CMAP, Moody's Analytics, and the Illinois Department of Commerce and Economic Opportunity (DCEO). Also, the recommended population forecasts from the al Chalabi Group (ACG) are plotted for comparability.

Historical population for the 6-county NIPC region, from the U.S. Census, grew from almost 7.0 million in 1970 to almost 8.4 million in 2016, an average annual growth rate of 0.4 percent; however, much of the overall population growth occurred in the 1990s, with slower relative rates prior-to and after that decade. ACG's recommended population forecast, anchored at 2010, is projected to exceed 10.1 million in 2040 (red line), similar to the CMAP 2014 projections, which project the 6-county population to exceed 10.5 million by that horizon. Both vintage and most-recent Moody's Analytics and W&P sources project population for the region significantly lower than the ACG's recommended forecasts and CMAP's 2014 estimates. In contrast, forecasts released by CMAP/NIPC and Illinois DCEO are more optimistic than the ACG recommended projection, mostly as a function of the more-vintage provenance of such forecasts, at a time during higher relative growth than recently observed in the last decade.

-

² Woods & Poole Economics does not guarantee the accuracy of this data. The use of this data and the conclusions drawn from it are solely the responsibility of CDM Smith.



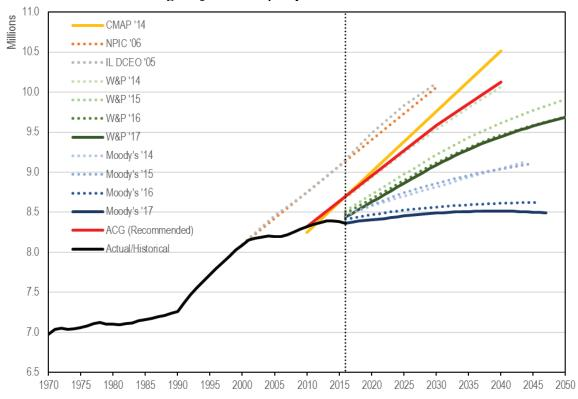


Figure 3: 6-County Population Forecasts

Figure 4 depicts historical employment for the 6-county NIPC region, with vintage and most-recent forecasts from W&P, NIPC/CMAP, and Moody's Analytics, along with the recommended employment forecasts from the ACG. Employment definitions vary between datasets, with two overarching conventions: the Bureau of Labor Statistics (BLS) and the Bureau of Economic Analysis (BEA). BLS data is derived from a survey of business establishments and is generally less complete than BEA, as the data does not include agricultural workers, military, proprietors, household workers, and miscellaneous employment. BEA data represents a more complete measure of full-time and part-time workers. Moody's Analytics and the NIPC/CMAP forecasts utilize the BLS definitions, whereas the ACG and W&P use the BEA definition.

Per the BEA definition, the historical employment for the 6-county NIPC region grew from almost 3.4 million in 1970 to over 5.4 million in 2015, an average annual growth rate of 1.1 percent. ACG's recommended employment forecast, anchored at 2010, is projected to exceed 6.5 million in 2040 (red line), slightly lower than the W&P vintage and most-recent forecasts.



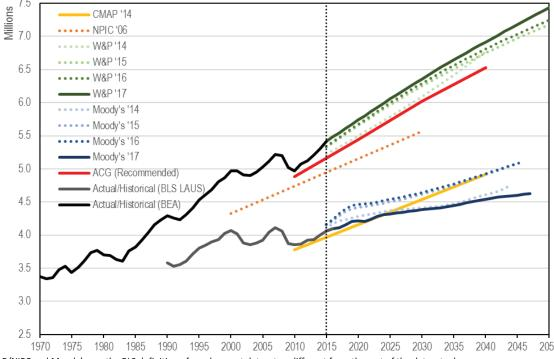


Figure 4: Comparative Employment Forecasts for the 6-County Region

*CMAP/NIPC and Moody's use the BLS definition of employment datasets – different from the rest of the datasets shown.

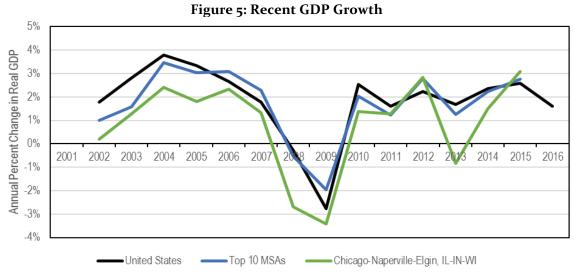
Recent Economic Activity and Short-Term Economic Projections

Since the last recession in late 2009, there has generally been positive real Gross Domestic Product (GDP) and employment growth in the U.S., which continues to strengthen.

In 2016, the labor market gained about 2.6 million jobs over 2015 (per the BLS), leading to an improvement in the annual national unemployment rate to 4.9 percent for 2016, as wellas 4.3 percent in seasonally adjusted unemployment by May 2017. National real (inflation-adjusted) GDP grew 1.6 percent in 2016, a slight deceleration from 2015 and 2014, at 2.6 percent and 2.4 percent, respectively.

Figure 5 illustrates historical changes in real GDP (regionally as Gross Regional Product, or GRP) for the Chicago MSA, the top 10 MSAs, and the nation. All depicted economies experienced a downturn during the recession in 2008/09, followed by a rebound. However, the Chicago MSA exhibited a slight contraction in 2013, to thereafter bounce back to growth levels comparable to the largest MSAs and the nation.





Source: Bureau of Economic Analysis

Note: 2016 Annual average data are not yet available at the MSA level.

Figure 6 depicts historical trends in unemployment rates for the Chicago MSA, Illinois, the Midwest, and the nation, which shows close parallels across time between the geographies. Chicago's unemployment rate increased significantly during the recession, from 4.9 percent in 2007 to a peak of 10.6 percent in 2010. Since 2010, the unemployment rate has steadily declined and dropped to 5.8 percent in 2016, but it continues to trail the national and regional labor market positive momentums.

12%
10%
8%
6%
2%
0%
United States Midwest Region Illinois Chicago-Naperville-Elgin, IL-IN-WI

Figure 6: Historical Unemployment Rates

Source: Bureau of Labor Statistics.



CDM Smith reviewed numerous short-term macroeconomic projections of real GDP and unemployment, two of the most common and consistently forecast economic indicators. In general, the short-term economic outlook exhibits a positive trajectory, with improvements in both metrics.

As shown in Table 15, the national real GDP growth is estimated to average (simple average of all sources) approximately 2.2 percent for 2017, with low and high estimates of 2.0 percent and 2.4 percent, respectively, a general increase from the historically-observed 1.6 percent in 2016. In 2018, the average forecast if projected to increase further to 2.4 percent, with a low and high estimate range of 2.0 percent and 3.0 percent, respectively.

Table 15: U.S. Real GDP Forecast

Source	Release Date	2017	2018
Congressional Budget Office (CBO)	January 2017	2.3%	2.0%
Federal Reserve Bank: Federal Open Market Committee (FOMC)	March 2017	2.1%	2.1%
Office of Management and Budget (OMB)	May 2017	2.3%	2.4%
International Monetary Fund (IMF): World Economic Outlook	April 2017	2.3%	2.5%
World Bank	June 2017	2.1%	2.2%
Organization for Economic Cooperation and Development (OECD)	June 2017	2.1%	2.4%
Federal Reserve Bank of Philadelphia: Survey of Professional Forecasters	May 2017	2.1%	2.5%
Energy Information Administration (EIA): Short-Term Energy Outlook	May 2017	2.4%	2.5%
Economist Intelligence Unit (EIU): Global Forecasting Service	May 2017	2.0%	2.1%
Conference Board	May 2017	2.1%	2.3%
National Association of Realtors	June 2017	2.4%	2.4%
National Association for Business Economics (NABE)*	June 2017	2.2%	2.4%
University of Michigan: Research Seminar in Quantitative Economics			
(RSQE)	May 2017	2.2%	2.4%
PNC Financial Services Group	May 2017	2.4%	3.0%
Wall Street Journal: Economic Forecasting Survey*	May 2017	2.2%	2.5%
ScotiaBank Global Economics	May 2017	2.2%	2.4%
Bank of Montreal (BMO) Capital Markets Economics	May 2017	2.2%	2.5%
Royal Bank of Canada (RBC) Economics	March 2017	2.3%	2.3%
TD Economics	March 2017	2.2%	2.1%
Wells Fargo Securities Economics Group	May 2017	2.2%	2.7%
Woods & Poole Economics, Inc.	May 2017	2.2%	2.2%
Moody's Analytics	June 2017	2.3%	2.7%
Average		2.2%	2.4%

^{*}Average from a Survey of Professional Forecasters



Table 16 presents forecasts of the national unemployment rate. The labor market is expected to continue its relatively strong recent momentum, with the average unemployment rate forecast of 4.5 percent and 4.3 percent for 2017 and 2018, respectively, down from 4.9 percent historical rate for 2016.

Table 16: National Unemployment Rate Forecasts

_			
Source	Release Date	2017	2018
Congressional Budget Office (CBO)	January 2017	4.6%	4.4%
Federal Reserve Bank: Federal Open Market Committee (FOMC)	March 2017	4.5%	4.5%
Office of Management and Budget (OMB)	May 2017	4.6%	4.4%
Organization for Economic Cooperation and Development (OECD)	June 2017	4.6%	4.3%
Federal Reserve Bank of Philadelphia: Survey of Professional Forecasters	May 2017	4.5%	4.3%
Energy Information Administration (EIA): Short-Term Energy Outlook	May 2017	4.5%	4.2%
National Association of Realtors	June 2017	4.6%	4.4%
University of Michigan: Research Seminar in Quantitative Economics (RSQE)	May 2017	4.4%	4.3%
PNC Financial Services Group	May 2017	4.5%	4.4%
Wall Street Journal: Economic Forecasting Survey*	May 2017	4.4%	4.2%
ScotiaBank Global Economics	May 2017	4.6%	4.5%
Bank of Montreal (BMO) Capital Markets Economics	May 2017	4.4%	4.1%
Royal Bank of Canada (RBC) Economics	March 2017	4.7%	4.5%
TD Economics	March 2017	4.7%	4.5%
Wells Fargo Securities Economics Group	May 2017	4.5%	4.3%
Moody's Analytics	June 2017	4.4%	4.1%
	Average	4.5%	4.3%

^{*}Average from a Survey of Professional Forecasters



Traffic and Revenue Forecast Assumptions

CDM Smith has updated the annual T&R forecasts for the Illinois Tollway system for the years 2017-2041 based on the following assumptions related to construction impacts, facility expansion, and toll collection. The assumptions are presented in five sections:

- 1. Basic Assumptions
- 2. Planned Transportation Improvements
- 3. Future Toll Rates on the Existing System
- 4. Future I-PASS Participation Rates
- 5. The EOWA Project

Basic Assumptions

Traffic and toll revenue estimates for the Illinois Tollway system are based on the following assumptions:

- 1. Tolls will continue to be collected under the rate structure currently in effect.
- 2. All new ramp facilities are assumed to use all-ETC technology. This will allow payment via I-PASS or online payment via the 7-Days-to-Pay program.
- 3. *Move Illinois* will be implemented as scheduled. Major elements of the improvement program are shown in the Planned Transportation Improvements section of this report, with the exception of the EOWA project, which is discussed in a separate section.
- 4. Non-Illinois Tollway regional transportation network improvements will be implemented in accordance with the schedule shown in the Planned Transportation Improvements section of this report. No significant capacity will be added to the competing highway or transit systems beyond those improvements already programmed.
- 5. Motor fuel will remain in adequate supply and future increases in fuel prices will not substantially exceed the overall rate of inflation over the long term. Average fuel efficiency will not dramatically increase during this period.
- 6. No local, regional, or national emergency will arise that will restrict the use of motor vehicles.
- 7. Economic growth and development will occur generally, as presented previously in this report, and as implemented in the Illinois Tollway travel demand models.



Any significant departure from the above basic assumptions could materially affect the estimates for traffic and gross toll revenue on the Illinois Tollway system presented in this report.

Planned Transportation Improvements

Over the next 10 years, under the Move Illinois program, two significant improvement projects are planned: the completion of the EOWA project and the Central Tri-State reconstruction and widening. The construction schedule and anticipated impacts of these two projects on the existing system will be discussed later in the EOWA project and Central Tri-State Master Plan sections.

Future construction and expansion projects planned for the existing system of the Illinois Tollway that are assumed to impact transactions and revenues are shown in Table 17. Major expansion projects include phase 2 of the new I-294/I-57 Interchange Project; the widening and reconstruction of the Central Tri-State; a new I-294 northbound entrance ramp at Archer Avenue; and a new I-294 southbound exit ramp at County Line Road/US-20/IL 64. In addition to expansion projects, several planned construction projects are assumed to impact transactions and revenue. The most significant construction impacts are anticipated to occur in 2019 due to reconstruction projects on I-94/I-294 and I-88, and between 2023 and 2025 due to the I-294 reconstruction and widening. Rehabilitations on I-355 and I-88 are also anticipated to have some construction-related impacts.

Considering off-system projects, CDM Smith reviewed the long-range transportation plans for the Illinois Department of Transportation (IDOT) and Wisconsin Department of Transportation (WisDOT) to identify which projects will have a likely impact on the Illinois Tollway transactions and revenue. These projects are listed in Table 18. CDM Smith also reviewed the upcoming construction schedules for the Cook County Department of Highways and the DuPage County Division of Transportation, as well as those for municipalities surrounding the EOWA project. None of the planned county or municipal projects are expected to have a measurable effect on Illinois Tollway traffic demand or revenue.



Table 17: Planned Illinois Tollway Expansion and Construction Projects

	Type of		~	6	_	_	~	~		ıΛ	ιn	_		
Route	Improvement	Project Details	From	nits To	2018	2019	2020	2021	2022	2023	2024	2025	2026	2027
I-94	Rehabilitation	Resurface existing 3.4 miles pavement	Lake Cook Road	IL 22		<u></u>								
I-294	Interchange construction ⁽¹⁾	SB exit ramp to County Line Rd/US-20/IL-64	-	-										
I-294	Reconstruction	Reconstruct existing 5.4-Mile Edens Spur	-	-	<u></u>	<u></u>	<u></u>							
I-294	Reconstruction ⁽¹⁾	Reconstruct and widen 2.7 miles pavement	North Avenue	Wolf Road	Δ	Δ	Δ	Δ						
I-294	Reconstruction	Reconstruct BNSF Bridge over Tollway	-	-		Δ	Δ	Δ						
I-294	Reconstruction	Reconstruct and widen Mile-Long Bridge	Archer Avenue	75th Street		Δ	<u></u>	Δ	<u></u>	<u></u>				
I-294	Interchange construction	SB I-294 to NB I-57, SB I-57 to NB I-294	-	-										
I-294	Interchange construction	SB I-57 to SB I-294, NB I-294 to NB I-57	-	-										
I-294	Reconstruction	Reconstruct existing 22.3 miles pavement	95th St	Balmoral Ave					<u></u>	<u></u>	<u></u>	A		
I-294	Interchange construction	NB entrance ramp from Archer Avenue												
I-90	Interchange construction	WB entrance to I-90 from Roselle Rd via Central Rd	-	-										
I-88	Reconstruction	Reconstruct existing East-West Connector	I-88	I-294	<u></u>									
I-88	Rehabilitation	Rehabilitate existing 38.1 miles pavement	IL-251	IL-56	<u></u>									
I-88	Reconstruction	Reconstruct existing 1.5 miles pavement	York Rd	I-290	<u></u>	<u></u>								
I-88	Rehabilitation	Rehabilitate existing 5.5 miles pavement	Aurora Plaza	IL-59			<u></u>							
I-355	Rehabilitation	Rehabilitate existing 17.5 miles pavement	I-55	Army Trail Rd	Δ	<u></u>								
(1) Funding for the Central Tri-State reconstruction between North Avenue and Wolf Road and the new County Line Rd/US-20/IL-64 ramp is tied to the Elgin-O'Hare Western Access project. However, these projects will be constructed as part of corridor construction on I-90 and I-294 so are also included in this table. Construction with Significant Impacts Assumed									ng Yea	ır				



Table 18: Significant Non-Illinois Tollway Capacity Improvement Projects

State	Opening Year	Route	Project
	2017	IL 7 (159 th St.)	Add one lane both directions between I-355 and Will-Cook Rd.
	2017	I-90	Add auxiliary lanes both directions between I-190 and Harlem Ave.
Illinois	2018	I-55	Add one lane both directions at Weber Road
	2020	I-55	Convert the inside shoulders to managed lanes between I-355 and I-90/94
	2021	I-90/I-94/I-290	Jane Byrne Interchange reconstruction.
	2021	IL 56	Add lanes between IL 53 and I-355
Wissensin	2022	I-94	Add one lane both directions from Kenosha-Racine County Line to Milwaukee
Wisconsin	2023	I-39/90	Add one lane both directions from Madison to Illinois state line

Future Toll Rates on Existing System

No additional PC toll rate increases are currently scheduled. The toll rates for CVs—Rate Tiers 2, 3, and 4—are scheduled to increase annually at the rate of inflation³, starting in 2018. This toll rate schedule was approved by the Board in 2011. For the purposes of this study, CDM Smith assumes the annual increase in CV toll rates will be 2.0 percent per year between 2018 and 2041 and will take effect on January 1st of each year. All future CV toll rates are assumed to be rounded to the nearest multiple of \$0.05. EOWA toll rates are discussed in a later section.

Future I-PASS Participation Rates

For this study, CDM Smith has assumed that the PC I-PASS participation rates on the Illinois Tollway will change as shown in Table 19. By 2017, it is anticipated that PC I-PASS usage will increase to 88.3 percent. Small increases are anticipated beyond 2017, reaching 89.1 percent in 2026 to 2041.

³ Consumer Price Index for all Urban Consumers (CPI-U), or its successor index, over the 12-month period ending on June 30th of the previous year. Source: Illinois Tollway Board Resolution No. 18516, dated November 20, 2008.



Table 19: Passenger Car (PC) I-PASS Rate Assumptions

_	System-wide
Year	I-PASS Participation
2017	88.3%
2018	88.3%
2019	88.5%
2020	88.6%
2021-2025	88.7%
2026-2041	89.1%

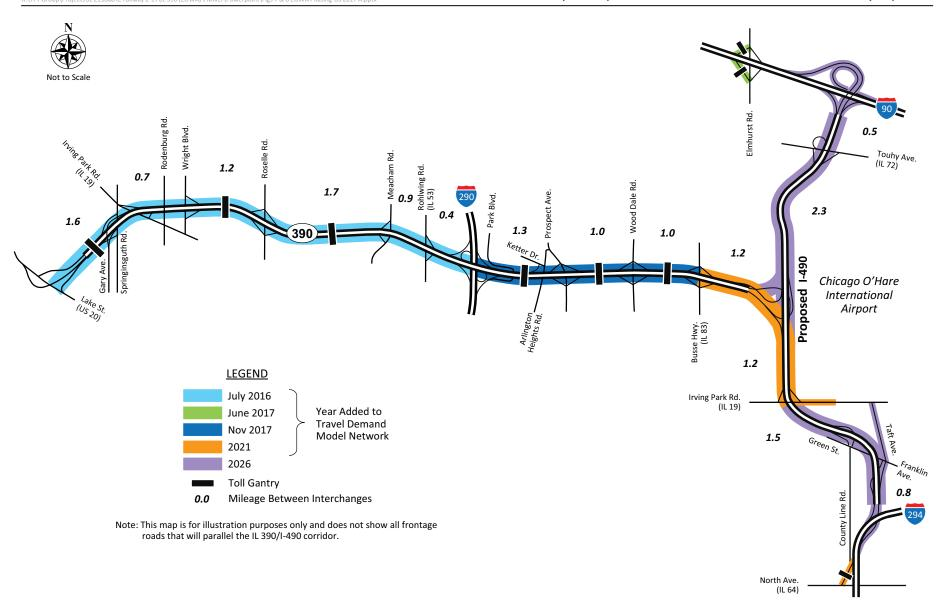
Because CVs have no toll-rate differential between cash and I-PASS on the Jane Addams, Tri-State, Reagan Memorial, and Veterans Memorial routes, the I-PASS participation rate has no bearing on CV revenues on these routes. Therefore, no assumptions have been made about future CV I-PASS payment rates for these routes. CVs do have a toll-rate differential between Pay Online and I-PASS on IL 390. IL 390 assumptions are discussed in the following section.

Elgin-O'Hare Western Access Project

Construction Schedule

The EOWA project is assumed to be constructed in several phases with completion of the final phase in 2026. Figure 7 is a schematic diagram of the facility and is color-coded to show the assumed opening year of each segment. The overall EOWA project also includes the following non-contiguous projects, which are shown in Figure 7:

- 1. Ramps on the Jane Addams Memorial Tollway (I-90) at the Elmhurst Road interchange to and from the west, which opened in June 2017
- 2. An exit ramp from the southbound Tri-State Tollway (I-294) to North Avenue/County Line Road
- 3. The Taft Avenue Bridge (over the Bensenville Railroad Yard) between Irving Park Road (IL 19) and Franklin Avenue





ELGIN-O'HARE WESTERN ACCESS ASSUMED OPENING YEARS



Toll Rates

The EOWA Project is an AET facility with payment to be made via I-PASS or compatible E-ZPass transponder. No direct cash payments are accepted. Instead, the new toll road has toll gantries located over the roadway, mounted with ETC equipment. Customers with unpaid tolls may pay online or by mail within the 7-day grace period.

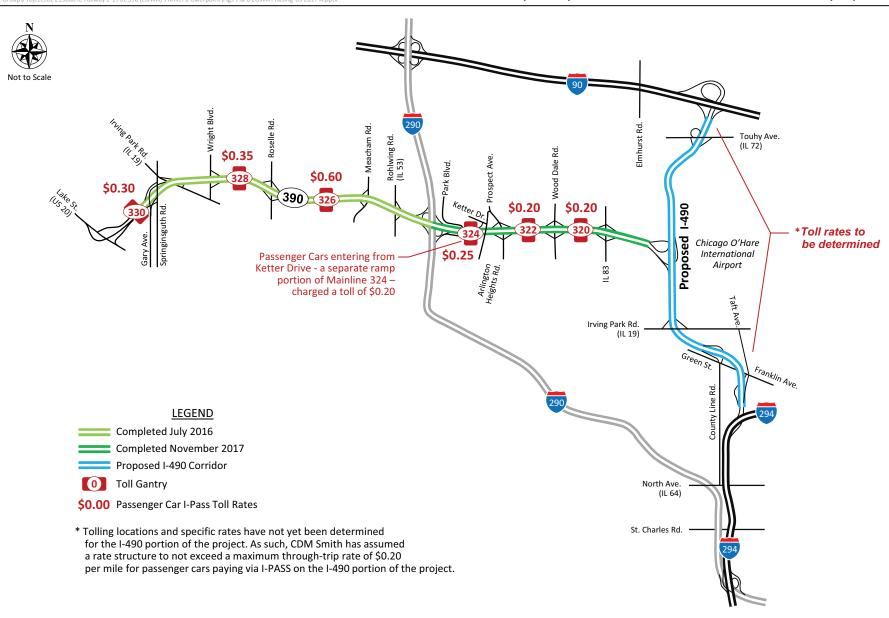
In accordance with the 2011 Board Resolution, PC I-PASS discount rates on the EOWA do not exceed a through-trip rate of \$0.20 per mile. Non-I-PASS PC rates are double the I-PASS discount rate, consistent with existing Tollway policy. CV 2017 I-PASS discount rates on the EOWA were set at per-mile rates equal to those on the I-355 South Extension. The non-I-PASS Pay Online rate for CV transactions is set to be 50 percent higher than the I-PASS discount rate. The intent of the higher toll rate for non-I-PASS transactions is to offset the added expense of non-I-PASS toll collection. It is assumed that 90 percent of CVs pay with I-PASS on IL 390. This assumption is also used for future year forecasts for IL 390.

IL 390 Toll Rates by Gantry

Tolls on the IL 390 are collected at six mainline plazas and one toll ramp. Figure 8 presents the passenger car I-PASS discount rates at these locations. The three gantries on the western portion (Mainline Plazas 330, 328, and 326) began tolling on July 5, 2016. The three gantries on the eastern portion of IL 390 (Mainline Plazas 324, 322, and 320) began tolling on November 1, 2017. One ramp plaza, located on the Ketter Drive entrance ramp, also began tolling at this time. This ramp plaza is in very close proximity to the location of Plaza 324 and tolled at a Tier 1 toll rate of \$0.20. Precise gantry locations for the I-490 (north-south) portion of the project have not been identified as of the completion of this update.

Table 20 presents current and assumed 2017 IL 390 toll rates by rate tier and time of day for I-PASS and non-I-PASS transactions, respectively. Tier 1 I-PASS discount rates are labeled with the plaza locations in Figure 8.

IL 390 toll rates for all rate tiers are rounded in \$0.05 increments. For PCs, all rates are rounded down to the nearest nickel. Any PC rate that was rounded up would cause the maximum per-mile rate approved by the Tollway Board to be exceeded. CV per-mile rates are not at the maximum allowed per the Resolution. Therefore, CV rates are rounded up or down to the nearest nickel based on simple fractional rounding.





IL 390/I-490 TOLL GANTRY LOCATIONS



Table 20: 2017 IL 390 Gantry Toll Rates: I-PASS

			Commercial Vehicle Toll Rates					
			Daytin	ne Rates (6am	-10pm)	Overnight Rates (10pm-6am)		
Plaza No.	Route	Tier 1 (PC)	Tier 2	Tier 3	Tier 4	Tier 2	Tier 3	Tier 4
330 ¹	IL 390	\$0.30	\$0.60	\$0.95	\$1.65	\$0.40	\$0.70	\$1.25
328 ¹	IL 390	\$0.35	\$0.75	\$1.10	\$1.95	\$0.50	\$0.85	\$1.45
326 ¹	IL 390	\$0.60	\$1.15	\$1.75	\$3.10	\$0.75	\$1.35	\$2.30
325 ²	IL 390	\$0.20	\$0.40	\$0.60	\$1.05	\$0.25	\$0.45	\$0.75
324 ²	IL 390	\$0.25	\$0.50	\$0.75	\$1.35	\$0.35	\$0.60	\$1.00
322 ²	IL 390	\$0.20	\$0.40	\$0.60	\$1.05	\$0.25	\$0.45	\$0.75
320 ²	IL 390	\$0.20	\$0.40	\$0.60	\$1.05	\$0.25	\$0.45	\$0.75

¹Plazas 330, 328, and 326 began tolling on July 5, 2016.

Central Tri-State Master Plan

The 22.3-mile Central Tri-State between 95th Street and Balmoral Avenue is scheduled for reconstruction and capacity enhancements. All eight existing lanes will be reconstructed with capacity enhancements throughout the corridor. Project benefits will include:

- Improving ride quality and traffic flow by replacing 50+ year-old pavement
- Better accommodating current and future traffic demand with the addition of a flex lane
- Improving operations at the I-290 interchange
- Adding lanes in congested sections
- Reducing mainline congestion at I-55 with improvements
- Reducing annual maintenance costs
- Upgrading to current standards and operational requirements

Construction Schedule

Reconstruction and widening of the Tri-State is scheduled to occur in several phases between 2018 and 2026. The construction schedule assumptions are presented by location of work in Table 21. These assumptions are made in recognition that the current Master Plan focuses primarily on the design and mobility elements of the Central Tri-State. High-level, generalized project approach, phasing, and maintenance of traffic (MOT) are all addressed to some degree. However, it is our understanding that individual project components are conceptual in nature and subject to substantial change. Until more detailed phasing and MOT plans are available, CDM Smith will assume that the most restrictive MOT scenario will be applied to the full term of construction.

²Plazas 324, 325, 322, and 320 began tolling on November 1, 2017. Plaza 325 is on an entrance ramp from Ketter Drive to westbound IL 390.



Table 21: Central Tri-State Construction Schedule

Construction Section	Location	Years Impacted
Burlington Northern Santa Fe	1.7 miles south of	Fall of 2019 to
(BNSF) Bridge Construction	Ogden Avenue	Fall of 2021
Mile-Long Bridge Construction	Archer Avenue to 75 th Street	Fall of 2019 to Fall of 2023 ¹
EOWA Project Work on the Central	North Avenue	2019 to 2021
Tri-State	to Wolf Road	with preliminary work in 2018
Central Tri-State Mainline	95 th Street to	2024 to 2026
Construction	Balmoral Avenue	with preliminary work in 2022-2023

¹Some work on the Mile-Long Bridge will continue into 2024, but this work will not impact traffic flow.

System-wide Traffic and Revenue

CDM Smith updated the annual T&R forecasts for the existing Illinois Tollway system for the years 2017-2041. These forecasts are derived using CDM Smith's toll travel demand analysis methodology and are based on the long-term population and employment forecasts described previously. The estimates are presented as "expected revenue," or revenue that would be collected if each vehicle passing through a toll plaza paid exactly the published toll rate based on the vehicle's classification, time of day, and toll payment method. It does not include revenue impacts resulting from overpayment, underpayment, toll equipment malfunctions, or toll evasion; nor has any analysis of these toll revenue variance factors been included in this report.

Tables 22 through 27 show projected annual toll transactions and revenue for the entire system and for each Illinois Tollway facility between 2017 and 2041. Each table provides transactions and revenue by PCs and CVs separately, as well as the total transactions and revenue. Transactions and revenue are shown as annual totals, in thousands.

On a system-wide basis, annual toll transactions are expected to increase from approximately 1.0 billion in 2017, to approximately 1.4 billion in 2041. This represents a growth of 42.4 percent over the 24-year period, or an average annual rate of 1.5 percent. Expected toll revenue is estimated to increase from \$1.4 billion in 2017 to \$2.4 billion in 2040, an average annual growth rate of 2.3 percent.

Figure 9 illustrates forecasted transactions and revenue from 2017 to 2041. Revenues are expected to rise 3.8 percent between 2017 and 2018 due to the opening of the second phase of IL 390 in November 2017 and the introduction of a new video toll policy in 2018. There is also a significant increase in revenues in 2020 due to the completion of major reconstruction and rehabilitation projects on I-88 and I-355. The largest year-over-year increase occurs in 2026 due to the



completion of the EOWA project and the completion of reconstruction and widening on the Central Tri-State.

The total share of revenue collected from CVs is forecast to increase over time due to annual inflation-based toll rate adjustments. CV revenues are expected to exceed PC revenues by 2028. Recent toll rate increases—the 2005 CV rate increase, the 2012 PC rate increase, and the 2015-2017 CV rate increases—demonstrate that Illinois Tollway users have a relatively low sensitivity to toll rate increases. The year-over-year declines in transactions following these toll rate increases were minor and short-lived. Thus, CV revenues are expected to increase more rapidly than PC revenues. One potential risk to the CV revenue forecast is if annual rate adjustments fall significantly below the assumed annual rate increase of 2.0 percent beyond 2018.



Table 22: 2017-2041 Total Illinois Tollway System Transactions and Revenue (in thousands, revenue shown in nominal \$)

		Transactions			Revenue	
	Passenger	Commercial	Total	Passenger	Commercial	
Year	Car	Vehicle	Transactions	Car	Vehicle	Total Revenue
2017 ⁽¹⁾	886,183	113,722	999,905	774,766	626,934	1,401,700
2018 ⁽²⁾	935,181	117,614	1,052,796	807,793	646,646	1,454,439
2019 ⁽³⁾	940,915	117,044	1,057,959	806,221	665,607	1,471,828
2020 ⁽⁴⁾	973,444	120,302	1,093,746	831,604	699,288	1,530,891
2021 ⁽⁵⁾	1,000,137	122,859	1,122,997	848,028	725,590	1,573,618
2022	1,017,119	125,348	1,142,467	862,973	756,037	1,619,010
2023	1,031,465	127,481	1,158,946	875,895	785,634	1,661,529
2024	1,038,705	128,837	1,167,542	883,031	813,129	1,696,160
2025	1,049,917	130,660	1,180,577	893,026	840,932	1,733,959
2026 ⁽⁶⁾	1,152,051	144,087	1,296,138	949,242	907,718	1,856,960
2027	1,171,442	147,199	1,318,641	964,019	943,529	1,907,548
2028	1,185,529	149,623	1,335,151	975,979	978,812	1,954,791
2029	1,193,312	151,260	1,344,572	982,810	1,010,103	1,992,913
2030	1,198,814	152,351	1,351,165	987,018	1,037,433	2,024,451
2031	1,204,160	153,551	1,357,712	991,185	1,066,861	2,058,046
2032	1,212,794	155,185	1,367,979	998,034	1,098,977	2,097,011
2033	1,214,894	155,994	1,370,887	999,556	1,126,951	2,126,507
2034	1,220,315	157,237	1,377,552	1,003,784	1,158,945	2,162,729
2035	1,225,749	158,499	1,384,248	1,008,022	1,192,083	2,200,105
2036	1,234,586	159,949	1,394,535	1,015,020	1,225,823	2,240,843
2037	1,236,712	160,536	1,397,248	1,016,560	1,253,770	2,270,330
2038	1,242,263	161,572	1,403,835	1,020,878	1,287,509	2,308,387
2039	1,247,831	162,616	1,410,447	1,025,209	1,320,596	2,345,805
2040	1,256,869	164,112	1,420,980	1,032,357	1,359,780	2,392,138
2041	1,259,071	164,721	1,423,793	1,034,606	1,391,224	2,425,830

⁽¹⁾ In 2017, CV toll rates (Rate Tiers 2, 3, and 4) were increased 6.67 percent (cumulative increase of 60 percent from 2014). On November 1, 2017, the IL 390 extension—between Rohlwing Road and IL 83—opened and tolling began. Also in 2017, the I-90 widening (from Kennedy Expressway to I-39) was completed and opened and new interchanges opened at Barrington Rd. and Elmhurst Rd.

⁽²⁾ Following the 2017 rate adjustment, CV rates in all subsequent years are linked to inflation. A rate increase of 1.8 percent is scheduled for 2018. CDM Smith has assumed an inflationary rate of 2.0 percent per annum beyond 2018.

 $^{^{\}mbox{\scriptsize (3)}}$ In 2019, the I-90 interchange at Roselle Rd. is assumed completed.

⁽⁴⁾ In 2020, reconstruction and rehabilitation projects on eastern I-88 will be complete. Also, in 2020, rehabilitation on I-355 will be complete.

⁽⁵⁾ In 2021, the first phase of the south extension of the EOWA between IL 83 and Irving Park Road opens and begins tolling. Also, in 2021, the reconstruction of the Edens Spur is assumed to be complete.

⁽⁶⁾ In 2026, the second phase of the I-294/I-57 Interchange Project is assumed complete. Also, in 2026, nearly all work on the Central Tri-State is assumed to be complete, including reconstruction and widening of the mainline between 95th Street and Balmoral Avenue and the reconstruction of the Mile-Long Bridge. Some Central Tri-State interchange work is assumed to continue into 2026. Also, in 2026, the EOWA Project is assumed to be completed.



Table 23: 2017-2041 Jane Addams Memorial Tollway (I-90) Transactions and Revenue (in thousands, revenue shown in nominal \$)

		Transactions			Revenue	
Year	Passenger Car	Commercial Vehicle	Total Transactions	Passenger Car	Commercial Vehicle	Total Revenue
2017 ⁽¹⁾	174,203	22,290	196,493	141,352	130,038	271,390
2018 ⁽²⁾	182,035	22,875	204,910	149,096	135,597	284,693
2019 ⁽³⁾	189,091	23,472	212,563	152,682	141,522	294,204
2020	193,263	23,955	217,217	155,119	147,422	302,541
2021	196,056	24,297	220,352	157,275	152,397	309,671
2022	199,420	24,719	224,139	159,903	158,011	317,913
2023	202,735	25,150	227,885	162,529	164,206	326,736
2024	206,748	25,657	232,406	165,705	170,963	336,667
2025	209,642	26,036	235,678	167,991	176,606	344,597
2026 ⁽⁴⁾	215,956	26,760	242,716	171,655	183,462	355,117
2027	218,997	27,319	246,316	174,001	190,847	364,848
2028	221,924	27,837	249,760	176,424	198,348	374,772
2029	223,688	28,210	251,897	177,930	205,011	382,941
2030	225,050	28,487	253,537	178,892	211,144	390,036
2031	226,502	28,786	255,289	179,933	217,500	397,433
2032	228,572	29,169	257,741	181,464	224,588	406,052
2033	229,417	29,396	258,813	182,026	230,855	412,881
2034	230,884	29,706	260,590	183,079	237,976	421,055
2035	232,368	30,021	262,389	184,142	245,231	429,373
2036	234,508	30,349	264,856	185,716	252,775	438,491
2037	235,380	30,514	265,894	186,294	258,916	445,210
2038	236,913	30,765	267,678	187,386	266,276	453,662
2039	238,455	31,020	269,475	188,483	273,562	462,045
2040	240,669	31,362	272,030	190,103	282,169	472,272
2041	241,580	31,536	273,116	190,821	289,201	480,022

⁽¹⁾ In 2017, CV toll rates (Rate Tiers 2, 3, and 4) were increased 6.67 percent (cumulative increase of 60 percent from 2014). On November 1, 2017, the IL 390 extension—between Rohlwing Road and IL 83—opened and tolling began. Also in 2017, the I-90 widening (from Kennedy Expressway to I-39) was completed and opened and new interchanges opened at Barrington Rd. and Elmhurst Rd.

⁽²⁾ Following the 2017 rate adjustment, CV rates in all subsequent years are linked to inflation. A rate increase of 1.8 percent is scheduled for 2018. CDM Smith has assumed an inflationary rate of 2.0 percent per annum beyond 2018.

 $^{^{\}rm (3)}$ In 2019, the I-90 interchange at Roselle Rd. is assumed completed.

⁽⁴⁾ In 2026, the EOWA Project is assumed to be completed.



Table 24: 2017-2041 Tri-State Tollway (I-94/I-294) Transactions and Revenue (in thousands, revenue shown in nominal \$)

		Transactions			Revenue	
Year	Passenger Car	Commercial Vehicle	Total Transactions	Passenger Car	Commercial Vehicle	Total Revenue
2017 ⁽¹⁾	358,401	59,602	418,002	319,807	318,386	638,192
2018 ⁽²⁾	365,425	60,400	425,825	332,695	328,970	661,666
2019	365,019	60,169	425,188	330,260	334,563	664,822
2020	370,310	60,668	430,978	333,508	344,472	677,980
2021 ⁽³⁾	376,967	61,712	438,679	338,475	356,382	694,856
2022	383,938	62,969	446,907	344,986	371,829	716,815
2023	387,978	63,893	451,871	348,661	385,294	733,955
2024	384,869	63,566	448,435	346,862	392,256	739,118
2025	387,867	64,334	452,201	349,632	404,717	754,350
2026(4)	416,388	70,113	486,501	372,510	447,583	820,094
2027	422,485	71,762	494,247	377,930	467,370	845,300
2028	427,049	72,851	499,901	382,070	484,084	866,154
2029	429,354	73,555	502,909	384,209	498,851	883,061
2030	430,927	74,013	504,940	385,600	511,751	897,350
2031	432,417	74,458	506,874	386,921	525,721	912,642
2032	435,055	75,106	510,161	389,264	540,824	930,089
2033	435,380	75,359	510,739	389,555	553,861	943,415
2034	436,887	75,817	512,704	390,892	568,877	959,768
2035	438,369	76,285	514,654	392,210	584,558	976,768
2036	441,064	76,869	517,933	394,602	600,627	995,229
2037	441,354	77,035	518,390	394,865	613,683	1,008,548
2038	442,867	77,416	520,283	396,209	629,815	1,026,024
2039	444,374	77,797	522,170	397,549	645,475	1,043,024
2040	447,106	78,385	525,492	399,974	664,052	1,064,026
2041	447,402	78,548	525,950	400,490	678,832	1,079,322

⁽¹⁾ In 2017, CV toll rates (Rate Tiers 2, 3, and 4) were increased 6.67 percent (cumulative increase of 60 percent from 2014).

⁽²⁾ Following the 2017 rate adjustment, CV rates in all subsequent years are linked to inflation. A rate increase of 1.8 percent is scheduled for 2018. CDM Smith has assumed an inflationary rate of 2.0 percent per annum beyond 2018.

⁽³⁾ In 2021, the reconstruction of the Edens Spur is assumed to be complete.

⁽⁴⁾ In 2026, the second phase of the I-294/I-57 Interchange Project is assumed complete. Also, in 2026, nearly all work on the Central Tri-State is assumed to be complete, including reconstruction and widening of the mainline between 95th Street and Balmoral Avenue and the reconstruction of the Mile-Long Bridge. Some Central Tri-State interchange work is assumed to continue into 2026. Also, in 2026, the EOWA Project is assumed to be completed.



Table 25: 2017-2041 Reagan Memorial Tollway (I-88) Transactions and Revenue (in thousands, revenue shown in nominal \$)

		Transactions			Revenue	
Year	Passenger Car	Commercial Vehicle	Total Transactions	Passenger Car	Commercial Vehicle	Total Revenue
2017 ⁽¹⁾	140,832	13,302	154,134	122,543	90,979	213,522
2018 ⁽²⁾	135,026	12,859	147,885	119,308	89,268	208,576
2019	137,793	13,648	151,441	121,978	97,764	219,742
2020 ⁽³⁾	143,336	13,931	157,267	126,408	102,068	228,476
2021	145,678	14,413	160,090	128,218	107,195	235,413
2022	146,880	14,782	161,662	129,250	112,092	241,342
2023	148,093	15,161	163,254	130,296	117,348	247,644
2024	148,396	15,487	163,883	130,606	122,601	253,207
2025	149,211	15,843	165,054	131,309	127,865	259,173
2026 ⁽⁴⁾	150,652	16,141	166,793	132,545	133,065	265,610
2027	153,778	16,747	170,525	135,206	140,034	275,240
2028	155,308	17,135	172,443	136,552	145,939	282,491
2029	155,999	17,436	173,434	137,169	151,494	288,663
2030	156,439	17,579	174,018	137,537	155,696	293,233
2031	156,882	17,725	174,607	137,907	160,119	298,026
2032	157,757	17,922	175,679	138,653	165,028	303,681
2033	157,772	18,022	175,795	138,652	169,335	307,987
2034	158,221	18,174	176,395	139,027	174,118	313,146
2035	158,670	18,328	176,998	139,403	179,301	318,704
2036	159,559	18,499	178,058	140,160	184,218	324,378
2037	159,578	18,571	178,149	140,162	188,494	328,656
2038	160,035	18,695	178,730	140,544	193,531	334,075
2039	160,493	18,821	179,314	140,927	198,478	339,405
2040	161,392	19,000	180,392	141,693	204,408	346,102
2041	161,411	19,078	180,489	141,785	209,118	350,903

⁽¹⁾ In 2017, CV toll rates (Rate Tiers 2, 3, and 4) were increased 6.67 percent (cumulative increase of 60 percent from 2014). Also in 2017, the I-90 widening (from Kennedy Expressway to I-39) was fully opened.

⁽²⁾ Following the 2017 rate adjustment, CV rates in all subsequent years are linked to inflation. A rate increase of 1.8 percent is scheduled for 2018. CDM Smith has assumed an inflationary rate of 2.0 percent per annum beyond 2018.

⁽³⁾ In 2020, reconstruction and rehabilitation projects on eastern I-88 will be complete.

⁽⁴⁾ In 2026, the EOWA Project is assumed to be completed.



Table 26: 2017-2041 Veterans Memorial Tollway (I-355) Transactions and Revenue (in thousands, revenue shown in nominal \$)

		Transactions			Revenue	
Year	Passenger Car	Commercial Vehicle	Total Transactions	Passenger Car	Commercial Vehicle	Total Revenue
2017 ⁽¹⁾	157,464	14,382	171,846	166,436	80,858	247,294
2018 ⁽²⁾	157,078	14,482	171,561	170,006	83,405	253,411
2019	151,536	13,953	165,489	163,903	82,844	246,746
2020 ⁽³⁾	166,671	15,902	182,573	178,479	96,112	274,591
2021	169,609	16,115	185,724	181,807	99,568	281,375
2022	173,076	16,413	189,489	185,718	103,657	289,375
2023	177,293	16,681	193,974	190,654	107,912	298,567
2024	181,422	17,376	198,798	195,329	115,991	311,320
2025	184,638	17,578	202,216	199,024	119,922	318,946
2026(4)	183,064	16,373	199,437	196,617	113,387	310,005
2027	184,575	16,029	200,604	198,116	112,785	310,901
2028	187,356	16,274	203,629	201,208	116,867	318,075
2029	189,134	16,432	205,567	203,241	120,395	323,636
2030	190,008	16,547	206,555	204,223	123,650	327,873
2031	190,891	16,666	207,557	205,216	127,067	332,283
2032	192,312	16,833	209,146	206,781	130,845	337,626
2033	192,678	16,909	209,587	207,226	134,100	341,325
2034	193,576	17,032	210,609	208,238	137,815	346,053
2035	194,488	17,155	211,643	209,267	141,618	350,885
2036	195,932	17,278	213,210	210,861	145,341	356,202
2037	196,312	17,308	213,620	211,326	148,581	359,907
2038	197,233	17,385	214,618	212,365	152,291	364,656
2039	198,158	17,463	215,620	213,411	156,009	369,420
2040	199,639	17,590	217,229	215,050	160,400	375,450
2041	200,034	17,622	217,657	215,676	163,894	379,570

⁽¹⁾ In 2017, CV toll rates (Rate Tiers 2, 3, and 4) were increased 6.67 percent (cumulative increase of 60 percent from 2014).

⁽²⁾ Following the 2017 rate adjustment, CV rates in all subsequent years are linked to inflation. A rate increase of 1.8 percent is scheduled for 2018. CDM Smith has assumed an inflationary rate of 2.0 percent per annum beyond 2018.

⁽³⁾ In 2020, rehabilitation on I-355 will be complete.

⁽⁴⁾ In 2026, the EOWA Project is assumed to be completed.



Table 27: 2017-2041 Elgin-O'Hare Western Access Transactions and Revenue (in thousands, revenue shown in nominal \$)

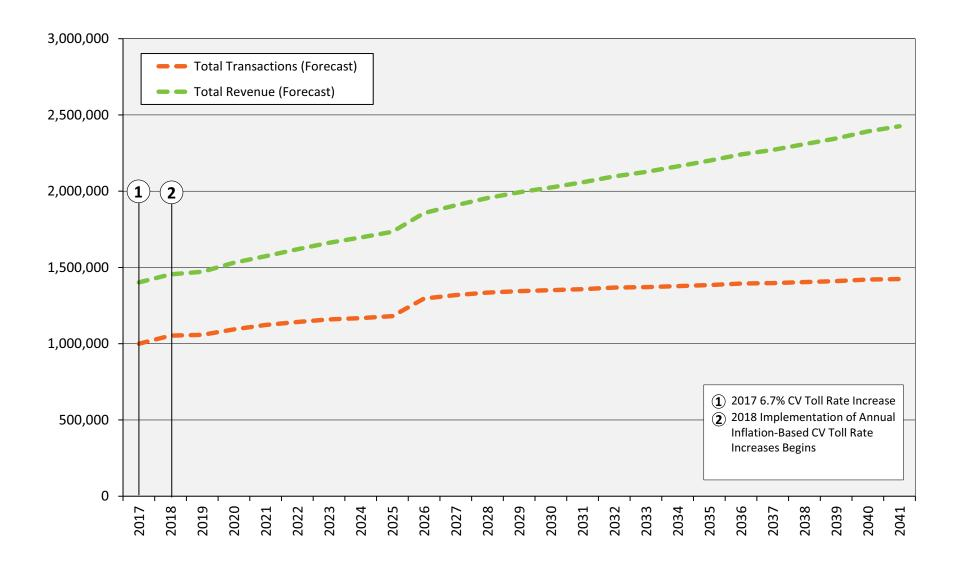
	Transactions			Revenue		
Year	Passenger Car	Commercial Vehicle	Total Transactions	Passenger Car	Commercial Vehicle	Total Revenue
2017 ⁽¹⁾	55,283	4,147	59,429	24,629	6,673	31,302
2018 ⁽²⁾	95,617	6,998	102,614	36,688	9,406	46,094
2019	97,475	5,802	103,277	37,398	8,914	46,313
2020	99,864	5,846	105,710	38,091	9,214	47,305
2021 ⁽³⁾	111,828	6,323	118,151	42,253	10,049	52,303
2022	113,805	6,465	120,270	43,115	10,449	53,564
2023	115,366	6,597	121,962	43,754	10,874	54,628
2024	117,270	6,750	124,020	44,530	11,318	55,847
2025	118,559	6,870	125,428	45,070	11,822	56,893
2026(4)	185,992	14,700	200,691	75,915	30,219	106,134
2027	191,607	15,342	206,949	78,766	32,493	111,259
2028	193,892	15,526	209,418	79,724	33,574	113,298
2029	195,137	15,627	210,764	80,261	34,352	114,612
2030	196,390	15,725	212,115	80,766	35,193	115,959
2031	197,468	15,917	213,385	81,207	36,454	117,661
2032	199,098	16,155	215,253	81,872	37,691	119,563
2033	199,647	16,308	215,955	82,097	38,802	120,899
2034	200,747	16,508	217,254	82,547	40,160	122,707
2035	201,853	16,711	218,564	82,999	41,375	124,374
2036	203,523	16,954	220,477	83,681	42,862	126,543
2037	204,088	17,107	221,196	83,913	44,096	128,009
2038	205,216	17,310	222,526	84,375	45,596	129,970
2039	206,351	17,516	223,868	84,839	47,072	131,911
2040	208,062	17,774	225,836	85,537	48,751	134,288
2041	208,644	17,938	226,582	85,834	50,179	136,013

⁽¹⁾ In 2017, CV toll rates (Rate Tiers 2, 3, and 4) were increased 6.67 percent (cumulative increase of 60 percent from 2014). On November 1, 2017, the IL 390 extension—between Rohlwing Road and IL 83—opened and tolling began. Also in 2017, the I-90 widening (from Kennedy Expressway to I-39) was completed and opened.

⁽²⁾ Following the 2017 rate adjustment, CV rates in all subsequent years are linked to inflation. A rate increase of 1.8 percent is scheduled for 2018. CDM Smith has assumed an inflationary rate of 2.0 percent per annum beyond 2018.

⁽³⁾ In 2021, the first phase of the south extension of the EOWA between IL 83 and Irving Park Road opens and begins tolling.

⁽⁴⁾ In 2026, the EOWA Project is assumed to be completed.





PROJECTED ANNUAL TOTAL TRANSACTION AND REVENUE, 2017-2041 (In Thousands, Revenue Shown in Nominal Dollars)



CDM Smith will continue to monitor economic activity, traffic growth, and the impacts of construction on the Illinois Tollway as they relate to traffic and gross toll revenue forecasts. We trust the information herein meets your needs. Please let us know if you have questions or need additional assistance.

Sincerely,

CDM Smith Inc.

Jonathon D. Hart, AICP

Senior Project Manager



Disclaimer

CDM Smith used currently-accepted professional practices and procedures in the development of the T&R estimates in this report. However, as with any forecast, it should be understood that differences between forecasted and actual results may occur, as caused by events and circumstances beyond the control of the forecasters. In formulating the estimates, CDM Smith reasonably relied upon the accuracy and completeness of information provided (both written and oral) by ISTHA and its consultants. CDM Smith also relied upon the reasonable assurances of independent parties and is not aware of any material facts that would make such information misleading.

CDM Smith made qualitative judgments related to several key variables in the development and analysis of the T&R estimates that must be considered as a whole; therefore, selecting portions of any individual result without consideration of the intent of the whole may create a misleading or incomplete view of the results and the underlying methodologies used to obtain the results. CDM Smith gives no opinion as to the value or merit of partial information extracted from this report.

All estimates and projections reported herein are based on CDM Smith's experience and judgment and on a review of information obtained from multiple agencies, including ISTHA, the Illinois Department of Transportation, and the Chicago Metropolitan Agency for Planning. These estimates and projections may not be indicative of actual or future values, and are therefore subject to substantial uncertainty. Future developments, economic conditions cannot be predicted with certainty, and may affect the estimates or projections expressed in this report, such that CDM Smith does not specifically guarantee or warrant any estimate or projection contained within this report.

While CDM Smith believes that the projections and other forward-looking statements contained within the report are based on reasonable assumptions as of the date of the report, such forward-looking statements involve risks and uncertainties that may cause actual results to differ materially from the results predicted. Therefore, following the date of this report, CDM Smith will take no responsibility or assume any obligation to advise of changes that may affect its assumptions contained within the report, as they pertain to socioeconomic and demographic forecasts, proposed residential or commercial land use development projects and/or potential improvements to the regional transportation network.

The report and its contents are intended solely for use by ISTHA and designated parties approved by ISTHA and CDM Smith. Any use by third-parties, other than as noted above, is expressly prohibited. In addition, any publication of the report without the express written consent of CDM Smith is prohibited.

CDM Smith is not, and has not been, a municipal advisor as defined in Federal law (the Dodd Frank Bill) to ISTHA and does not owe a fiduciary duty pursuant to Section 15B of the Exchange Act to ISTHA with respect to the information and material contained in this report. CDM Smith is not recommending and has not recommended any action to ISTHA. ISTHA should discuss the information and material contained in this report with any and all internal and external advisors that it deems appropriate before acting on this information.

APPENDIX D

SUMMARY OF CERTAIN PROVISIONS OF THE INDENTURE

The following summary of certain provisions of the Indenture is qualified in its entirety by reference to the Indenture.

Definitions

- "Act" means the Toll Highway Act of the State of Illinois, 605 ILCS 10/1 et seq., as amended.
- "Additional Bonds" means Additional Senior Bonds and any Junior Bonds issued pursuant to the terms of the Indenture.
- "Additional Senior Bonds" means any Bond or Bonds originally issued as Senior Bonds after March 31, 1999, the date certain provisions of the Amendatory Supplemental Indenture became effective, which includes the 2017A Bonds.
- "Aggregate Debt Service" means, for any Fiscal Year and as of any date of calculation, the sum of the amounts of Debt Service for such Fiscal Year with respect to all Series of Senior Bonds.
- "Amendatory Supplemental Indenture" means the 1996 Amendatory Supplemental Indenture dated as of September 1, 1996, between the Authority and the Trustee.
- "Authorized Officer" means any director, officer or employee of the Authority authorized to perform specific acts or duties by a resolution duly adopted by the Authority.
 - "Authorized Denominations" means \$5,000 and any integral multiple thereof.
- "Bond" or "Bonds" means any bond or bonds, including Senior Bonds and Junior Bonds, authenticated and delivered pursuant to the Indenture, other than Subordinated Indebtedness.
- "Bondholder," or "Holder," means any person who shall be the bearer of any coupon Bond or Bonds or the registered owner of any registered Bond or Bonds without coupons.
- "Business Day" means any day which is not a Sunday or legal holiday or a day (including Saturday) on which banking institutions in the city where the principal corporate trust office of any Fiduciary is located are authorized by law or executive order to close (and such Fiduciary is in fact closed).
- "Capital Appreciation Bond" means a Bond accruing interest that is compounded and added to Principal as of such date or dates specified in the related Supplemental Indenture and is payable at maturity. Any Capital Appreciation Bond may mature on any date specified in the related Supplemental Indenture.
 - "Code" means the Internal Revenue Code of 1986, as amended.
- "Construction Fund" means the Construction Fund established pursuant to the Indenture for the purpose of paying costs of any Project.
- "Consulting Engineers" means an engineer or engineering firm or corporation at the time retained by the Authority pursuant to the Indenture to perform the acts and carry out the duties provided for such Consulting Engineers in the Indenture.

"Costs of Construction" means with respect to any Project the cost of construction, acquisition, installation, reconstruction, modification, preservation, replacement, repairs, renewals or enhancement, including, without limitation, bridges over or under existing highways and railroads, the cost of acquisition of all land, rights of way, property, rights, easements and interests, acquired by the Authority for such construction, acquisition, installation, reconstruction, modification, preservation, replacement, repairs, renewals or enhancement, the cost of demolishing or removing any buildings or structures on land so acquired, including the cost of acquiring any lands to which such buildings or structures may be moved, the cost of diverting highways, interchange of highways, access to roads to private property, including the cost of lands or easements, the cost of all machinery and equipment, financing charges, interest prior to and during work or construction and for up to two years after completion of the work or construction, the cost of traffic estimates and of engineering and legal expenses, plans, specifications, surveys, estimates of cost and revenues, other expenses necessary or incident to determining the feasibility or practicability of constructing any Project, administrative expenses and such other costs, expenses and funding as may be necessary or incident to the Project, the financing of such construction or work and the placing of such Project in operation.

"Costs of Credit Enhancement" means any fees of, or termination payments to, any Provider of Credit Enhancement; provided, that with respect to any Credit Enhancement executed and delivered or becoming effective on or after the effective date of the amendment to the Indenture establishing the Termination Payment Account (June 22, 2005), "Costs of Credit Enhancement" shall not include termination payments required to be made in connection with any such Credit Enhancement.

"Costs of Hedge Agreement" means any fees of, or termination payments to, any Provider of a Hedge Agreement; provided, that with respect to any Qualified Hedge Agreement executed and delivered or becoming effective on or after the effective date of the amendment to the Indenture establishing the Termination Payment Account (June 22, 2005), "Costs of Hedge Agreement" shall not include termination payments required to be made in connection with any such Qualified Hedge Agreement.

"Credit Enhancement" means any arrangement to provide additional security or liquidity for Bonds including, without limitation, surety bonds, bond insurance, letters of credit, lines of credit and purchase and remarketing agreements, but does not include Reserve Account Credit Facilities.

"Current Funds" means moneys that are immediately available in the hands of the payee at the place of payment.

"Debt Reserve Account" means the Debt Reserve Account established in the Indenture.

"Debt Reserve Requirement" means, as of any date of calculation, the maximum annual Aggregate Debt Service for any Fiscal Year for all Senior Bonds.

"Debt Service" means, for any period longer than one month, as of any date of calculation, an amount equal to the sum of Principal Installments and interest on Senior Bonds payable (or for the payment for which amounts are required to be deposited in the Debt Service Account) during such period, except to the extent that such interest is to be paid from Bond proceeds deposited to the credit of the Debt Service Account. Interest and Principal Installment amounts payable shall be calculated, for purposes of this definition, on the assumption that Senior Bonds Outstanding at the date of calculation will cease to be Outstanding by reason, but only by reason, of the payment of each Principal Installment on its due date. Interest and Principal Installments payable on January 1 of any Fiscal Year shall be deemed to be payable on December 31 of the preceding year. For purposes of applying this definition with respect to the calculations required by the Authority's toll covenants and calculating the Debt Reserve Requirement, the amount of interest to be payable on Senior Bonds having variable interest rates shall be computed by assuming that the rate of interest with respect to Senior Bonds, interest on which is excludable from gross income of the Holders for federal income tax purposes, is a rate equal to the lesser of (i) the 30 Year Bond

Buyer Revenue Bond Index as of the date of calculation, or (ii) the maximum interest rate on such Senior Bonds, and with respect to any Senior Bonds having a variable interest rate the interest on which is not excludable from "gross income" of the Holders for federal income tax purposes, a rate equal to the lesser of (i) 115% of the 30 Year Bond Buyer Revenue Bond Index as of the date of calculation or (ii) the maximum interest rate on such Senior Bonds, including in each case taking into account any Qualified Hedge Agreement as provided in the Indenture; for purposes of the Debt Reserve Requirement this calculation shall be made as of a date selected by the Authority within thirty (30) days preceding the date of issuance of each Series of Bonds for which such calculation is required. However, the rate for any such Series of Senior Bonds for which the variable interest rate is fixed for any portion of the applicable Fiscal Year shall be assumed to be the actual rate borne by such Senior Bonds. For purposes of applying this definition with respect to the calculations required under the Indenture relating to the tests for the issuance of Additional Senior Bonds, the amount of interest payable on Senior Bonds having variable interest rates shall be computed at the maximum rate or amount for those Bonds, taking into account any Qualified Hedge Agreement. If a Series of Senior Bonds having variable interest rates is subject to purchase by the Authority pursuant to a mandatory or optional tender by the Holder, the "tender" date or dates shall be ignored and the stated Principal Installment dates of such Senior Bonds shall be used for purposes of calculating the Debt Service with respect to such Senior Bonds. If two Series of Senior Bonds having variable interest rates are issued simultaneously with inverse variable interest rates providing a composite fixed interest rate for such Senior Bonds taken at any time as a whole, such composite fixed rate shall be used in determining the Debt Service with respect to such Senior Bonds. Debt Service on Senior Bonds with respect to which there is a Qualified Hedge Agreement shall be calculated consistent with the provisions of the Indenture, as described in APPENDIX D - "SUMMARY OF CERTAIN PROVISIONS OF THE INDENTURE - Hedging Transactions." Debt Service shall include Costs of Credit Enhancement, Costs of Hedge Agreements and reimbursements to Providers of Credit Enhancement and Qualified Hedge Agreements, in each case to be paid as provided in a Supplemental Indenture from the Debt Service Account.

"Debt Service Account" means the Debt Service Account established in the Indenture.

"Defeasance Securities" means any direct obligations of, or obligations the principal of and interest on which are unconditionally guaranteed by, the United States of America.

"Depositary" means any bank, national banking association or trust company having capital stock, surplus and retained earnings aggregating at least \$8,000,000, or a savings or savings and loan institution having assets aggregating at least \$65,000,000, selected by the Treasurer (and with respect to Funds, Accounts and Sub-Accounts held by the Trustee, with the consent of the Treasurer, which consent shall not be unreasonably withheld) as a depositary of moneys and securities held under the provisions of the Indenture, and may include the Trustee.

"Eighteenth Supplemental Indenture" means the Eighteenth Supplemental Indenture securing the 2014B Bonds, dated as of June 1, 2014, between the Authority and the Trustee.

"Eighth Supplemental Indenture" means the Eighth Supplemental Indenture securing the 2006A Bonds, dated as of June 1, 2006, between the Authority and the Trustee.

"Eleventh Supplemental Indenture" means the Eleventh Supplemental Indenture securing the 2008B Bonds, dated as of November 1, 2008, between the Authority and the Trustee.

"Event of Default" means any event described in APPENDIX D – "SUMMARY OF CERTAIN PROVISIONS OF THE INDENTURE – Events of Default."

"Federal Securities" means (i) any direct obligations of, or obligations the principal of and interest on which are unconditionally guaranteed by, the United States of America, (ii) any Municipal

Bonds which are fully secured as to principal and interest by an irrevocable pledge of moneys or direct obligations of, or obligations unconditionally guaranteed by, the United States of America, which moneys or obligations are segregated in trust and pledged for the benefit of the holders of the Municipal Bonds, (iii) certificates of ownership of the principal of or interest on direct obligations of, or obligations unconditionally guaranteed by, the United States of America, which obligations are held in trust by a commercial bank that is a member of the Federal Reserve System and (iv) interest obligations of the Resolution Funding Corporation, including, without limitation, interest obligations stripped by the Federal Reserve Bank of New York.

"Fiduciary" or "Fiduciaries" means the Trustee, the Registrar and the Paying Agents, or any or all of them, as may be appropriate.

"Fifteenth Supplemental Indenture" means the Fifteenth Supplemental Indenture securing the 2013A Bonds, dated as of May 1, 2013, between the Authority and the Trustee.

"Fifth Supplemental Indenture" means the Fifth Supplemental Indenture securing the 1996A Bonds, dated as of September 1, 1996, between the Authority and the Trustee.

"First Supplemental Indenture" means the First Supplemental Indenture securing Toll Highway Priority Revenue Bonds, 1986 Series, dated as of October 1, 1986, between the Authority and the Trustee.

"Fiscal Year" means the period January 1 through December 31 of the same year.

"Fitch" means Fitch Ratings, its successors and assigns, and, if Fitch shall be dissolved or liquidated or shall no longer perform the functions of a securities rating agency, "Fitch" shall be deemed to refer to any other nationally recognized securities rating agency designated by the Authority by notice to the Trustee.

"Fourteenth Supplemental Indenture" means the Fourteenth Supplemental Indenture securing the 2010A Bonds dated as of June 1, 2010, between the Authority and the Trustee.

"Fourth Supplemental Indenture" means the Fourth Supplemental Indenture securing Toll Highway Refunding Revenue Bonds, 1993 Series A and B, dated as of March 1, 1993, between the Authority and the Trustee.

"Hedge Agreement" means a payment exchange agreement, swap agreement, forward purchase agreement or any other hedge agreement entered into by the Authority providing for payments between the parties based on levels of, or changes in, interest rates, stock or other indices or contracts to exchange cash flows or a series of payments or contracts, including, without limitation, interest rate floors, or caps, options, puts or calls, which allows the Authority to manage or hedge payment, rate, spread or similar risk with respect to any Series of Senior Bonds.

"Improvement" means any System Expansion Project or any acquisition, installation, construction, reconstruction, modification or enhancement of or to any real or personal property (other than Operating Expenses) for which a currently effective resolution of the Authority has been adopted authorizing the deposit of Revenues to the credit of the Improvement Account for such System Expansion Project or acquisition, installation, construction, reconstruction, modification or enhancement including, without limitation, the cost of related feasibility studies, plans, designs or other related expenditures.

"Improvement Account" means the Improvement Account established in the Indenture.

"Improvement Requirement" means the aggregate of the amounts established by currently effective resolutions of the Authority for specified Improvements, based upon a certificate or certificates of the Consulting Engineers with respect to the estimated costs of such Improvements filed with the

Authority from time to time, less the amounts previously withdrawn or transferred from the Improvement Account to pay the costs of any such Improvements.

"Indenture" means the Amended and Restated Trust Indenture effective as of March 31, 1999 amending and restating the Trust Indenture dated as of December 1, 1985, by and between the Authority and the Trustee, as from time to time amended and supplemented, including by the First Supplemental Indenture, the Second Supplemental Indenture, the Third Supplemental Indenture, the Fourth Supplemental Indenture, the Fifth Supplemental Indenture, the Sixth Supplemental Indenture, the Seventh Supplemental Indenture, the Eighth Supplemental Indenture, the Ninth Supplemental Indenture, the Tenth Supplemental Indenture, the Eleventh Supplemental Indenture, the Twelfth Supplemental Indenture, the Fourteenth Supplemental Indenture, the Fifteenth Supplemental Indenture, the Sixteenth Supplemental Indenture, the Seventeenth Supplemental Indenture, the Eighteenth Supplemental Indenture, the Nineteenth Supplemental Indenture, the Twenty-First Supplemental Indenture, the Twenty-First Supplemental Indenture, the Twenty-First Supplemental Indenture, the Twenty-Fifth Supplemental Indenture and the Amendatory Supplemental Indenture.

"Interest Payment Date" means, with respect to the 2017A Bonds, each January 1 and July 1 commencing July 1, 2018.

"Interest Sub-Account" means the sub-account of that name in the Debt Service Account established in the Indenture.

"Investment Securities" means any of the following securities authorized by law as permitted investments of Authority funds at the time of their purchase:

- (i) Federal Securities;
- (ii) Bonds, debentures, notes or other evidences of indebtedness issued by any of the following agencies: Government National Mortgage Association, Federal National Mortgage Association, Federal Home Loan Mortgage Corporation, Federal Land Banks, Federal Home Loan Banks, Federal Intermediate Credit Banks, Banks for Cooperatives, Tennessee Valley Authority, United States Postal Service, Farmers Home Administration, Export-Import Bank, Federal Financing Bank and Student Loan Marketing Association;
- (iii) Investments in a money market fund registered under the Investment Company Act of 1940, as amended (including any such money market fund sponsored by or affiliated with any Fiduciary), comprised of any of the investments set forth in subparagraph (i) or subparagraph (ii) above;
- (iv) Negotiable or non-negotiable certificates of deposit or time deposits or other banking arrangements issued by any bank, trust company or national banking association (including any Fiduciary), which certificates of deposit or time deposits or other banking arrangements shall be continuously secured or collateralized by obligations described in subparagraphs (i), (ii) or (iii) of this definition, which obligations shall have a market value (exclusive of accrued interest) at all times at least equal to the principal amount of such certificates of deposit or time deposits or other banking arrangements and shall be lodged with the Trustee, as custodian, by the bank, trust company or national banking association issuing such certificates of deposit or time deposits or other banking arrangements, which certificates of deposit or time deposits or other banking arrangements, which certificates of deposit or time deposits or other banking arrangements acquired or entered into pursuant to this subparagraph (iv) shall be deemed for purposes of the Indenture to constitute investments and not deposits;

- (v) With respect to moneys on deposit to the credit of the Debt Service Account, the Debt Reserve Account and the Construction Fund and its separate, segregated accounts (to the extent that the Construction Fund and such separate, segregated accounts are held by the Trustee) (except the Construction Fund revolving accounts), repurchase agreements with any bank, trust company or national banking association (including any Fiduciary) or government bond dealer reporting to the Federal Reserve Bank of New York continuously secured or collateralized by obligations described in subparagraph (i) of this definition, which obligations shall have a market value (exclusive of accrued interest) at all times at least equal to the amortized value of such repurchase agreements, provided such security or collateral is lodged with and held by the Trustee or the Authority as titleholder, as the case may be;
- (vi) With respect to moneys on deposit to the credit of all Funds, Accounts and Sub-Accounts (except the Debt Service Account, the Debt Reserve Account, and the Construction Fund to the extent that the Construction Fund is held by the Trustee, the separate, segregated accounts of the Construction Fund to the extent such accounts are held by the Trustee and the revolving accounts of the Construction Fund), repurchase agreements with any bank, trust company or national banking association (including any Fiduciary) or government bond dealer reporting to the Federal Reserve Bank of New York continuously and fully secured for the benefit of the Authority and the Holders of the Bonds as provided by applicable state law with respect to the investment of public funds;
- (vii) Public housing bonds issued by public housing authorities and fully secured as to the payment of both principal and interest by a pledge of annual contributions under an annual contributions contract or contracts with the United States of America; and project notes issued by public housing authorities or by local public agencies, in each case fully secured as to the payment of both principal and interest by a requisition or payment agreement with the United States of America;
- (viii) Any Municipal Bond which has a rating by each rating agency from which the Authority has obtained Ratings for its Senior Bonds, which is not lower than the Rating provided by the respective rating agency for Senior Bonds; and
- (ix) Any other investment securities as to which the Authority has received written advice from each rating agency which has a Rating for any Senior Bonds that investment in such securities will not result in a reduction of the Rating by the rating agency.

Investment Securities shall be rated not lower than "BBB-" by S&P and "Baa" by Moody's, or, in the case of Investment Securities described in subparagraph (iii), subparagraph (iv), subparagraph (v) or subparagraph (vi) of this definition, shall be secured or collateralized by Investment Securities rated not lower than "BBB" by S&P and "Baa" by Moody's.

"Junior Bond Debt Reserve Account or Accounts" means any Junior Bond Debt Reserve Account or Accounts established in Supplemental Indentures authorizing the issuance of Junior Bonds.

"Junior Bond Debt Service Account or Accounts" means any Junior Debt Service Account or Accounts established in Supplemental Indentures authorizing the issuance of Junior Bonds.

"Junior Bonds" means all Bonds authenticated and delivered as Junior Bonds pursuant to the Indenture.

"Junior Bonds Revenue Requirement" means for any Fiscal Year the amount required to be deposited from the Revenue Fund to any Junior Bond Debt Service Account and any Junior Bond Debt Reserve Account. For purposes of certain provisions of the tests established by the Indenture for the issuance of Additional Senior Bonds and the Authority's toll covenants, the Junior Bond Revenue Requirement shall be the amount projected to be so required under the Supplemental Indentures authorizing the Junior Bonds, and taking into account, without limitation, (i) the expectations of the Authority as to the receipts, other than Revenues, which pursuant to the Supplemental Indentures authorizing Junior Bonds, will be applied to make such deposits to pay Principal Installments or interest, Costs of Credit Enhancement or Costs of Hedge Agreements and reimbursement to Providers of Credit Enhancement and Hedge Agreements on Junior Bonds to be paid from such Accounts; (ii) the expectations of the Authority as to future refinancings of Junior Bonds which were issued as provided in the Supplemental Indenture authorizing such Junior Bonds with the expectation of refinancing; and (iii) interest payable on Junior Bonds with variable interest rates as provided in the Supplemental Indenture authorizing Junior Bonds.

"Maintenance and Operation Account" means the Maintenance and Operation Account established in the Indenture.

"Moody's" means Moody's Investors Service, a corporation organized and existing under the laws of the State of Delaware, its successors and assigns, and, if such corporation shall be dissolved or liquidated or shall no longer perform the functions of a securities rating agency, "Moody's" shall be deemed to refer to any other nationally recognized securities rating agency designated by the Authority by notice to the Trustee.

"Move Illinois Program" means the "Move Illinois: The Illinois Tollway Driving the Future" capital program of the Authority, as described in and approved by Resolution No. 19480 of the Authority, adopted on August 25, 2011, together with the enhancements of the portion of those capital improvements related to the Central Tri-State Tollway described in Resolution No. 21244 of the Authority adopted on April 27, 2017, and as the same may be amended, revised or modified from time to time.

"Municipal Bonds" means, any obligations of any state, public corporation, authority, political subdivision, unit of local government or municipality of any state.

"Net Revenue Requirement" means, with respect to any period of time, an amount necessary to cure deficiencies, if any, in the Debt Service Account, the Debt Reserve Account, any Junior Bond Debt Service Account and any Junior Bond Debt Reserve Account plus the greater of (i) the sum of Aggregate Debt Service, the Junior Bond Revenue Requirement and the Renewal and Replacement Deposit for such period or (ii) 1.3 times the Aggregate Debt Service for such period.

"Net Revenues" means, for any Fiscal Year or other period of time, the Revenues, excluding amounts transferred during such Fiscal Year or period (i) to the Revenue Fund from the Construction Fund and (ii) to the Trustee by the Authority from the System Reserve Account, the Improvement Account or the Renewal and Replacement Account, less the Operating Expenses for such Fiscal Year or period.

"Nineteenth Supplemental Indenture" means the Nineteenth Supplemental Indenture securing the 2014C Bonds dated as of December 1, 2014, between the Authority and the Trustee.

"Ninth Supplemental Indenture" means the Amended and Restated Ninth Supplemental Indenture securing the 2007 Bonds, dated as of March 1, 2011, between the Authority and the Trustee.

"1996 Series A Bonds" means the Toll Highway Refunding Revenue Bonds, 1996 Series A, authorized by the Fifth Supplemental Indenture.

"1993 Series B Bonds" means the Authority's Toll Highway Refunding Revenue Bonds, 1993 Series B, issued pursuant to the Fourth Supplemental Indenture and redeemed on January 28, 2009.

"1992 Series A Bonds" means the Toll Highway Priority Revenue Bonds, 1992 Series A, authorized by the Third Supplemental Indenture.

"Operating Expenses" means the Authority's expenses in the normal course of business for operation, maintenance and repairs of the Tollway System or any part of it and replacement and acquisition of equipment (other than expenses which under generally accepted accounting principles are capitalized and for which amounts (other than amounts held in the Maintenance and Operation Account) are set aside or otherwise available) including, without limitation, all policing, administrative and engineering expenses, legal and financial advisory expenses, fees and expenses of the fiduciaries, payments to pension, retirement, health and hospitalization funds, insurance premiums, rentals under leases of property not constituting Projects, and any other expenses or obligations required to be paid by the Authority under the provisions of the Indenture or by law, all to the extent properly and directly attributable to the operation of the Tollway System, but not including any costs or expenses of any Project, allowance for depreciation, payments on any Outstanding Bonds, Subordinated Indebtedness or money borrowed for purposes other than Operating Expenses, or any reserves for those purposes.

"Operating Reserve Sub-Account" means the subaccount of that name in the Maintenance and Operation Account established under the Indenture.

"Operating Sub-Account" means the sub-account of that name in the Maintenance and Operation Account.

"Outstanding," when used with reference to Bonds, means, as of any date, all Bonds theretofore or thereupon being authenticated and delivered under the Indenture except:

- (i) Any Bonds canceled by the Trustee at or prior to such date;
- (ii) Bonds (or portions of Bonds) for the payment or redemption of which moneys, equal to the principal amount or Redemption Price thereof, as the case may be, with interest to the date of maturity or date fixed for redemption, are held in trust under the Indenture and set aside for such payment or redemption (whether at or prior to the maturity or redemption date), provided that if such Bonds (or portions of Bonds) are to be redeemed, notice of such redemption shall have been given as provided in the proceedings authorizing such Bonds or provision satisfactory to the Trustee shall have been made for the giving of such notice;
- (iii) Bonds in lieu of or in substitution for which other Bonds shall have been authenticated and delivered pursuant the Indenture; and
- (iv) Bonds deemed to have been paid under the provisions of the Indenture described in **Appendix D "Summary of Certain Provisions of The Indenture Defeasance."**

"Owner" or "Registered Owner" means any person who shall be the registered owner of any Bond.

"Paying Agent" means any bank, national banking association or trust company designated by the Authority as paying agent for the Bonds of any Series, and any successor or successors appointed by the Authority under the Indenture, and for the 2017A Bonds means the Trustee.

"Principal" when used in connection with a Capital Appreciation Bond shall mean the initial principal amount of such Bond as of its date of issuance plus interest accreted thereon to the date of

calculation, which in the aggregate shall constitute the maturity amount of such Capital Appreciation Bond as of the date of maturity thereof.

"Principal Installment" means, as of any particular date of calculation and with respect to any particular future date and with respect to Bonds of a particular Series, (a) the principal amount of Outstanding Bonds of said Series that are stated to mature on such future date, reduced by the aggregate principal amount of such Outstanding Bonds that would before said future date cease to be Outstanding by reason, but only by reason, of the payment when due, and application in accordance with the Indenture, of Sinking Fund Installments payable before said future date toward the retirement of such Outstanding Bonds, and (b) the amount of any Sinking Fund Installment payable on said future date toward the retirement of any Outstanding Bonds of said Series.

"Principal Sub-Account" means the sub-account of that name in the Debt Service Account established in the Indenture.

"Priority Bonds" means all Bonds designated as Priority Bonds, which, as of the date of issuance of the 2017A Bonds consists of the 1992 Series A Bonds, the 2006 Bonds, the 2007 Bonds, the 2009A Bonds, the 2010A Bonds.

"Project" means any Improvement or Renewal and Replacement.

"Provider" means any person or entity providing Credit Enhancement, a Reserve Account Credit Facility or a Qualified Hedge Agreement with respect to any one or more Series of Senior Bonds, pursuant to agreement with or upon the request of the Authority.

"Provider Payment Sub-Account" means the sub-account of that name in the Debt Service Account established in the Indenture.

"Qualified Hedge Agreement" means a Hedge Agreement if (i) the Provider of the Hedge Agreement is rated "A" or better by S&P and (ii) the Authority has given each rating agency then rating any of the Senior Bonds (whether or not such rating agency also rates the unsecured obligations of the Provider of the Hedge Agreement or the Provider's guarantor) at least 15 days' notice in writing of its intention to enter into the Hedge Agreement (unless such notice period is waived by such rating agency) and has received from such rating agency its written advice that the entering into of the Hedge Agreement by the Authority will not in and of itself cause a reduction or withdrawal by such rating agency of its Rating on any Senior Bonds. Such written advice shall constitute a waiver by that rating agency of the notice requirement set forth above.

"Rating" means a rating given Senior Bonds by a nationally-recognized rating agency upon the request or application of the Authority, and where the rating of any Senior Bonds is based upon bond insurance or similar credit enhancement, it means the rating which those Senior Bonds would have without that bond insurance or credit enhancement.

"Rating Agency" means Fitch, Moody's and S&P or any other nationally recognized securities rating agency then assigning a Rating to the applicable Series.

"Record Date" means the fifteenth (15th) day (whether or not a Business Day) of the month next preceding each Interest Payment Date.

"Redemption Price" means, with respect to any Bond, the principal amount thereof plus the applicable premium, if any, payable upon the date fixed for redemption.

"Redemption Sub-Account" means the sub-account of that name in the Debt Service Account established in the Indenture.

"Refunding Bonds" means all Bonds designated as Refunding Bonds, which as of the date of issuance of the 2017A Bonds consists of the 1996A Bonds, the 1998 Bonds, the 2008A Bonds, the 2010A Bonds, the 2014A Bonds, the 2014D Bonds and the 2016A Bonds.

"Registrar" means the Trustee.

"Renewal and Replacement" means preservation, replacement, repairs, renewals and reconstruction or modifications of the Tollway System or any part of it constituting real or personal property, whether leased or purchased, but does not include System Expansion Projects.

"Renewal and Replacement Account" means the Renewal and Replacement Account established in the Indenture.

"Renewal and Replacement Deposit or Deposits" means, with respect to any period, any amount budgeted for deposit to or projected for deposit to the Renewal and Replacement Account for Renewal and Replacement Expenses, other than such budgeted or projected amounts which the Authority has determined will be available for Renewal and Replacement Expenses from the System Reserve Fund, the Improvement Fund or from the proceeds of authorized borrowings or from installment purchases or leases.

"Renewal and Replacement Expense or Expenses" means the cost of any Renewal and Replacement.

"Reserve Account Credit Facility" means a surety bond, an insurance policy, a letter of credit or other credit facility with respect to any Series of Senior Bonds which meets the requirements of the Indenture.

"Revenues" means (i) all tolls, fees, charges, rents, and other income and receipts derived from the operation of the Tollway System, (ii) the proceeds of any use and occupancy insurance relating to the Tollway System and of any other insurance that insures against loss of revenues, (iii) investment income from any moneys or securities held in Funds, Accounts or Sub-Accounts established under the Indenture, other than the Construction Fund, and (iv) amounts transferred from the Construction Fund to the Revenue Fund, and transfers to the Trustee by the Authority from the System Reserve Account pursuant to the Indenture. Revenues excludes Federal and State grants and appropriations, loan proceeds, gifts or donations of any kind, transfers, if any, to the Authority as permitted under any Escrow Agreement, and receipts not related to the Authority's performance of its obligations under the Indenture or to the operations of the Tollway System.

"S&P" means S&P Global Ratings, Inc., a corporation organized and existing under the laws of the State of New York, its successors and assigns, and, if such corporation shall be dissolved or liquidated or shall no longer perform the functions of a securities rating agency, "S&P" shall be deemed to refer to any other nationally recognized securities rating agency designated by the Authority by notice to the Trustee.

"Second Supplemental Indenture" means the Second Supplemental Indenture securing Toll Highway Refunding Revenue Bonds, 1987 Series, dated as of February 15, 1987, between the Authority and the Trustee.

"Senior Bonds" means (i) the Authority's Outstanding Priority Bonds, (ii) the Authority's Outstanding 2013A Bonds, 2014B Bonds, 2014C Bonds, 2015B Bonds and 2016B Bonds, (iii) the Authority's Outstanding Refunding Bonds, and (iv) all Additional Senior Bonds, without duplication, issued in accordance with the Indenture.

"Series" means all of the Bonds designated as a series and authenticated and delivered on original issuance in a simultaneous transaction, and any Bonds thereafter authenticated and delivered in lieu of or in substitution for such Bonds.

"Seventeenth Supplemental Indenture" means the Seventeenth Supplemental Indenture securing the 2014A Bonds dated as of January 1, 2014, between the Authority and the Trustee.

"Seventh Supplemental Indenture" means the Seventh Supplemental Indenture securing the 2005 Bonds, dated as of June 1, 2005, between the Authority and the Trustee.

"Sinking Fund Installment" means, each principal amount of Senior Bonds scheduled to be retired through the application of amounts on deposit in the Redemption Sub-Account established pursuant to the Indenture.

"Sixteenth Supplemental Indenture" means the Sixteenth Supplemental Indenture securing the 2013 B-1 Bonds, dated as of August 1, 2013, between the Authority and the Trustee.

"Sixth Supplemental Indenture" means the Sixth Supplemental Indenture securing the 1998 Bonds, dated as of December 1, 1998, between the Authority and the Trustee.

"Subordinated Indebtedness" means any evidence of indebtedness, other than Bonds, permitted to be issued by the Indenture for any purpose for which Bonds may be issued thereunder and payable from the System Reserve Account.

"Subsidy Payments" means the cash subsidy payments that may be paid from time to time by the United States Treasury pursuant to Sections 54AA(g) and 6431 of the Code resulting from the elections by the Authority to issue the 2009A Bonds and the 2009B Bonds as "Build America Bonds (Direct Payment)."

"System Expansion Project" means any acquisition, improvement, betterment, enlargement or capital addition that extends the Tollway System.

"System Reserve Account" means the System Reserve Account established in the Indenture.

"Tenth Supplemental Indenture" means the Amended and Restated Tenth Supplemental Indenture securing the 2008A Bonds, dated as of February 1, 2011, between the Authority and the Trustee.

"Termination Payment Account" means the Termination Payment Account established in the Indenture.

"Third Supplemental Indenture" means the Third Supplemental Indenture securing the 1992 Series A Bonds, dated as of September 1, 1992, between the Authority and the Trustee.

"Thirteenth Supplemental Indenture" means the Thirteenth Supplemental Indenture securing the 2009B Bonds, dated as of December 1, 2009, between the Authority and the Trustee.

"Tollway System" means, collectively, (i) the toll highways operated and maintained by the Authority as of December 1, 1985, (ii) any Projects, and (iii) all properties, equipment and facilities used in connection with the operation and maintenance of the facilities listed in clause (i) or (ii) of this definition.

"Treasurer" means the Treasurer of the State of Illinois and ex officio custodian of the "Illinois State Toll Highway Authority Fund," a special fund created under the Act, of which all Funds, Accounts, and Sub-Accounts created under the Indenture, including the Revenue Fund and the Construction Fund, are a part.

- "Trustee" means The Bank of New York Mellon Trust Company, N.A., as successor to The First National Bank of Chicago, currently serving as trustee under the Indenture.
- "Twelfth Supplemental Indenture" means the Twelfth Supplemental Indenture securing the 2009A Bonds, dated as of May 1, 2009, between the Authority and the Trustee.
- "Twentieth Supplemental Indenture" means the Twentieth Supplemental Indenture securing the 2014D Bonds dated as of December 1, 2014, between the Authority and the Trustee.
- "Twenty-Fifth Supplemental Indenture" means the Twenty-Fifth Supplemental Indenture securing the 2017A Bonds dated as of December 1, 2017, between the Authority and the Trustee.
- "Twenty-First Supplemental Indenture" means the Twenty-First Supplemental Indenture securing the 2015A Bonds dated as of July 1, 2015, between the Authority and the Trustee.
- "Twenty-Fourth Supplemental Indenture" means the Twenty-Fourth Supplemental Indenture securing the 2016B Bonds dated as of May 1, 2016, between the Authority and the Trustee.
- "Twenty-Second Supplemental Indenture" means the Twenty-Second Supplemental Indenture securing the 2015B Bonds dated as of November 1, 2015, between the Authority and the Trustee.
- "Twenty-Third Supplemental Indenture" means the Twenty-Third Supplemental Indenture securing the 2016A Bonds dated as of January 1, 2016, between the Authority and the Trustee.
- "2005 Bonds" means the Toll Highway Senior Priority Revenue Bonds, 2005 Series A, authorized by the Seventh Supplemental Indenture.
 - "2006 Bonds" means the 2006A-1 Bonds and the 2006A-2 Bonds.
- "2006A-1 Bonds" means the Toll Highway Senior Priority Revenue Bonds, 2006 Series A-1, authorized by the Eighth Supplemental Indenture.
- "2006A-2 Bonds" means the Toll Highway Senior Priority Revenue Bonds, 2006 Series A-2, authorized by the Eighth Supplemental Indenture.
 - "2007 Bonds" means the 2007A-1 Bonds and the 2007A-2 Bonds.
- "2007A-1 Bonds" means the Toll Highway Variable Rate Senior Priority Revenue Bonds, 2007 Series A-1a and A-1b, authorized by the Ninth Supplemental Indenture.
- "2007A-2 Bonds" means the Toll Highway Variable Rate Senior Priority Revenue Bonds, 2007 Series A-2a, A-2b, A-2c and A-2d, authorized by the Ninth Supplemental Indenture.
 - "2008A Bonds" means the 2008A-1 Bonds and the 2008A-2 Bonds.
- "2008A-1 Bonds" means the Toll Highway Variable Rate Senior Refunding Revenue Bonds, 2008 Series A-1a and A-1b, authorized by the Tenth Supplemental Indenture.
- "2008A-2 Bonds" means the Toll Highway Variable Rate Senior Refunding Revenue Bonds, 2008 Series A-2, authorized by the Tenth Supplemental Indenture.
- "2008B Bonds" means the Toll Highway Senior Priority Revenue Bonds, 2008 Series B, authorized by the Eleventh Supplemental Indenture.
- "2009A Bonds" means the Toll Highway Senior Priority Revenue Bonds, Taxable 2009 Series A (Build America Bonds Direct Payment), authorized by the Twelfth Supplemental Indenture.

- "2009B Bonds" means the Toll Highway Senior Priority Revenue Bonds, Taxable 2009 Series B (Build America Bonds Direct Payment), authorized by the Thirteenth Supplemental Indenture.
- "2010A Bonds" means the Toll Highway Senior Refunding Revenue Bonds, 2010 Series A-1, authorized by the Fourteenth Supplemental Indenture.
- "2013A Bonds" means the Toll Highway Senior Revenue Bonds, 2013 Series A, authorized by the Fifteenth Supplemental Indenture.
- "2013B-1 Bonds" means the Toll Highway Senior Revenue Bonds, 2013 Series B-1 (Refunding), authorized by the Sixteenth Supplemental Indenture.
- "2014A Bonds" means the Toll Highway Senior Revenue Bonds, 2014 Series A (Refunding), authorized by the Seventeenth Supplemental Indenture.
- "2014B Bonds" means the Toll Highway Senior Revenue Bonds, 2014 Series B, authorized by the Eighteenth Supplemental Indenture.
- "2014C Bonds" means the Toll Highway Senior Revenue Bonds, 2014 Series C, authorized by the Nineteenth Supplemental Indenture.
- "2014D Bonds" means the Toll Highway Senior Revenue Bonds, 2014 Series D (Refunding), authorized by the Twentieth Supplemental Indenture.
- "2015A Bonds" means the Toll Highway Senior Revenue Bonds, 2015 Series A, authorized by the Twenty-First Supplemental Indenture.
- "2015B Bonds" means the Toll Highway Senior Revenue Bonds, 2015 Series B, authorized by the Twenty-Second Supplemental Indenture.
- "2016A Bonds" means the Toll Highway Senior Revenue Bonds, 2016 Series A (Refunding), authorized by the Twenty-Third Supplemental Indenture.
- "2016B Bonds" means the Toll Highway Senior Revenue Bonds, 2016 Series B, authorized by the Twenty-Fourth Supplemental Indenture.
- "2017A Bonds" means the Toll Highway Senior Revenue Bonds, 2017 Series A, authorized by the Twenty-Fifth Supplemental Indenture.
- "Underwriters" means the group of underwriters represented by Loop Capital Markets LLC, in connection with the purchase of the 2017A Bonds.

Pledge and Lien

Pursuant to the Indenture, the Authority pledges for the payment of the principal and Redemption Price of, and interest on, the Senior Bonds (i) the Net Revenues, (ii) amounts on deposit in all Funds, Accounts and Sub-Accounts, except amounts on deposit in or required to be deposited in the Maintenance and Operation Account established by the Indenture and except for amounts held from time to time in any Junior Bond Debt Service Accounts and any Junior Bond Debt Reserve Accounts, in each case established pursuant to the Supplemental Indentures authorizing any Junior Bonds and (iii) any and all other moneys, securities and property held by the Trustee under the terms of the Indenture (except such amounts to be held solely for benefit of Junior Bonds).

The pledge and lien created by the Indenture for Senior Bonds secure Senior Bonds on an equal and ratable basis and are superior in all respects to any pledge and lien created by any Supplemental

Indenture for Junior Bonds, except with respect to amounts held from time to time solely for the benefit of Junior Bonds. With respect to amounts held in the Junior Bond Debt Service Account and the Junior Bond Debt Reserve Account, the pledge and lien for Junior Bonds secure Junior Bonds on an equal and ratable basis and are superior in all respects to the pledge and lien created for Senior Bonds. For purposes of the pledge and lien granted by the Indenture, and the requirement for deposits in and use of amounts in the Debt Service Account, the payment of principal of, premium, if any, and interest on Senior Bonds may include reimbursing Providers of Credit Enhancement or Qualified Hedge Agreements for Senior Bonds for amounts applied by such Providers to pay such principal of, premium, if any, and interest on Senior Bonds, but amounts in the Debt Service Account shall be so applied only if after such application there is no deficiency in the Debt Service Account.

Flow of Funds

The Authority covenants to deliver all Revenues (other than investment income, unless otherwise directed by the Indenture, and other than reimbursable advances from particular Funds or Accounts, which may when reimbursed be deposited directly into the Fund or Account from which the advance was made), within five Business Days after receipt, for deposit in the Revenue Fund. On or before the 20th day of each month the Treasurer, at the direction of the Authority, will transfer or apply the balance as of such date of transfer in the Revenue Fund not previously transferred or applied in the following order of priority:

First, to the credit of the Maintenance and Operation Account as follows:

- (1) to the credit of the Operating Sub-Account, that portion of the Operating Expenses set forth in the Annual Budget for the then current Fiscal Year that would have accrued on a *pro rata* basis to the end of the current calendar month if deemed to accrue monthly on a pro rata basis from the first day of the then current Fiscal Year, less all other amounts previously transferred by the Treasurer for deposit to the credit of the Operating Sub-Account during said Fiscal Year and less the balance, if any, that was on deposit to the credit of the Operating Sub-Account on December 31 of the preceding Fiscal Year, and
- (2) to the credit of the Operating Reserve Sub-Account, the amount, if any, as shall be specified by the Authority; *provided*, *however*, that any such amount specified by the Authority shall be reduced by the amount, if any, by which such deposit, if made, when added to the balance on deposit to the credit of the Operating Reserve Sub-Account as of the last day of the immediately preceding month, would exceed 30% of the amount budgeted for Operating Expenses in the Annual Budget for the then current Fiscal Year.

<u>Second</u>, to the credit of the Debt Service Account maintained by the Trustee, as follows:

(1) to the credit of the Interest Sub-Account, an amount equal to (a) any interest due and unpaid on Senior Bonds, plus (b) for each Series of Senior Bonds, one-sixth of the difference between the interest payable on Outstanding Senior Bonds of that Series on any interest payment date within the next six months, and the proceeds of Senior Bonds on deposit to the credit of the Interest Sub-Account for paying that interest (*provided*, *however*, that for interest payable on any Series of Senior Bonds other than semi-annually or at a variable rate, and for a first interest payment date or as otherwise provided in any Supplemental Indenture for any Series of Senior Bonds, the amount so deposited shall be as provided in the Supplemental Indenture authorizing the Senior Bonds providing for such deposits). For purposes of calculating the periodic transfers required to be made to the Interest Sub-Account with respect to the 2009A Bonds and the 2009B Bonds pursuant to said clause (b), the Treasurer may apply the Subsidy Payments on deposit with the Trustee as a credit against the interest due on the date of deposit of the Subsidy Payments or if none is then due or such interest payment has been fully provided for, against the next interest

due on the 2009A Bonds and the 2009B Bonds. Interest payable shall take into account any Qualified Hedge Agreement as provided under the Indenture;

- (2) to the credit of the Principal Sub-Account, an amount equal to (a) any principal due and unpaid on Outstanding Senior Bonds plus (b) for each Series of Senior Bonds, one-twelfth of any principal (including the maturity amount of Capital Appreciation Bonds) of such Outstanding Senior Bonds payable on the next principal payment date within the next twelve months (*provided*, *however*, that a Supplemental Indenture authorizing any Series of Senior Bonds which has Principal Installments payable other than annually shall provide for the amounts to be so deposited, and any Supplemental Indenture authorizing any Series of Senior Bonds may provide for additional deposits in the Principal Sub-Account); and
- (3) to the credit of the Redemption Sub-Account, an amount for each Series of Senior Bonds equal to one-twelfth of any Sinking Fund Installment of such Outstanding Senior Bonds of that Series payable within the next twelve months (*provided*, *however*, that a Supplemental Indenture authorizing Senior Bonds of a Series which has Sinking Fund Installments payable other than annually shall provide for the amounts to be so deposited, and any Supplemental Indenture authorizing Senior Bonds of a Series may provide for additional deposits in the Redemption Sub-Account).

Third, to the credit of the Provider Payment Sub-Account amounts as provided in any Supplemental Indenture for paying Costs of Credit Enhancement or Qualified Hedge Agreements for Senior Bonds or for making reimbursements to Providers of Credit Enhancement or Qualified Hedge Agreements for Senior Bonds; but no such deposit shall be made for making any termination payment for a Qualified Hedge Agreement when there is any deficiency in the Debt Reserve Account; provided, that, with respect to (a) any Credit Enhancements executed and delivered or becoming effective on or after the effective date of the amendment to the Indenture establishing the Termination Payment Account (June 22, 2005) all termination payments required to be made in connection with any such Credit Enhancements shall be paid from the Termination Payment Account and (b) any Qualified Hedge Agreements executed and delivered or becoming effective on or after the effective date of the amendment to the Indenture establishing the Termination Payment Account (June 22, 2005), all termination payments required to be made in connection with any such Qualified Hedge Agreements shall be paid from the Termination Payment Account.

<u>Fourth</u>, to the credit of the Debt Reserve Account, maintained by the Trustee, an amount sufficient to cause the balance in it to equal the Debt Reserve Requirement and to make any required reimbursement to Providers of Reserve Account Credit Facilities, which reimbursement is payable as provided by a Supplemental Indenture from the Debt Reserve Account.

<u>Fifth</u>, to the credit of any Junior Bond Debt Service Account or Junior Bond Debt Reserve Account, maintained by the Trustee, any amounts required by, and in the priority established by, any Supplemental Indentures authorizing Junior Bonds.

<u>Sixth</u>, to the credit of the Termination Payment Account, an amount sufficient to provide for the payment of termination payments then due and owing with respect to (i) Credit Enhancements and Qualified Hedge Agreements executed and delivered or becoming effective on or after the date of execution and delivery of the Seventh Supplemental Indenture and (ii) credit enhancement and similar agreements and hedge agreements executed and delivered pursuant to any Supplemental Indenture authorizing Junior Bonds.

<u>Seventh</u>, to the credit of the Renewal and Replacement Account, that portion of the Renewal and Replacement Deposit set forth in the Annual Budget for the then current Fiscal Year that would have accrued on a pro rata basis to the end of the current calendar month if deemed to accrue monthly on a pro

rata basis from the first day of the then current Fiscal Year, less all other amounts previously transferred by the Treasurer for deposit to the credit of the Renewal and Replacement Account during that Fiscal Year.

<u>Eighth</u>, at the direction of the Authority, to the credit of the Improvement Account, for allocation to a project or projects as determined by the Authority in its sole discretion, until the balance in such Account is equal to the Improvement Requirement or such lesser amount as the Authority may from time to time determine by resolution.

Ninth, at the direction of the Authority, the balance of such amounts in the Revenue Fund for deposit to the credit of the System Reserve Account.

Any deficiency in the credits required to the various Accounts and Sub-Accounts in any month shall be added to the required credit for the next month.

Funds, Accounts and Sub-Accounts. The Indenture establishes the following Funds and Accounts:

- 1. Revenue Fund, held by Depositaries
- 2. Maintenance and Operation Account held by the Authority
- 3. Debt Service Account held by the Trustee
- 4. Debt Reserve Account held by the Trustee
- 5. Any Junior Bond Debt Service Account held by the Trustee
- 6. Any Junior Bond Debt Reserve Account held by the Trustee
- 7. Termination Payment Account held by the Trustee
- 8. Renewal and Replacement Account held by the Authority
- 9. Improvement Account held by the Authority
- 10. System Reserve Account held by the Authority
- 11. Construction Fund held by the Treasurer (and by Supplemental Indenture, segregated accounts therein held by the Trustee).

All moneys deposited under the provisions of the Indenture are required to be deposited with one or more Depositaries, in trust and applied only in accordance with the Indenture.

Certain of the foregoing Accounts and Sub-Accounts are established under the Indenture for the following purposes:

Maintenance and Operation Account — Operating Sub-Account. The Authority is required to pay Operating Expenses from the Operating Sub-Account in accordance with the Authority's Annual Budget.

Maintenance and Operation Account — Operating Reserve Sub-Account. Subject to the requirements of the Authority's Annual Budget, moneys, if any, on deposit to the credit of the Operating Reserve Sub-Account shall be held as a reserve for the payment of Operating Expenses and shall be withdrawn from time to time by the Authority, to the extent that moneys are not available to the credit of the Operating Sub-Account, in order to pay Operating Expenses. As of the last day of each Fiscal Year, the Authority shall transfer from the Operating Reserve Sub-Account to the Operating Sub-Account the amount, if any, to the credit of the Operating Reserve Sub-Account in excess of thirty percent of the amount budgeted for Operating Expenses in the Annual Budget for the then current Fiscal Year.

Debt Service Account and Debt Reserve Account. The Indenture establishes the Debt Service Account and Debt Reserve Account for the benefit of the Outstanding Senior Bonds, and any Additional Senior Bonds. The Indenture authorizes the establishment of Junior Bond Debt Service Accounts and Junior Bond Debt Reserve Accounts.

Debt Service Account. The Trustee shall pay to the respective Paying Agents in Current Funds (i) out of the Interest Sub-Account on or before each interest payment date for any Senior Bonds, including the 2017A Bonds, the amount required for the interest payable on such date; (ii) out of the Principal Sub-Account on or before each such interest payment date, an amount equal to the principal amount of the Outstanding Senior Bonds that mature on such date; and (iii) out of the Redemption Sub-Account on or before the day preceding any date fixed for redemption of Outstanding Senior Bonds from Sinking Fund Installments, the amount required for the payment of the Redemption Price of such Senior Bonds then to be redeemed. The Trustee shall also pay out of the Interest Sub-Account the accrued interest included in the purchase price of Senior Bonds purchased for retirement. The Trustee shall, at any time there is a deficiency in credits to the Interest Sub-Account, the Principal Sub-Account and the Redemption Sub-Account, apply amounts in the Provider Payment Sub-Account to remedy those deficiencies, in that order. The Trustee shall pay from the Provider Payment Sub-Account after any payment, as provided in the preceding sentence, has been made, to Providers amounts for paying Costs of Credit Enhancement or costs of Qualified Hedge Agreements for Senior Bonds, or making reimbursement to Providers of Credit Enhancement or Qualified Hedge Agreements, for Senior Bonds, as provided in Supplemental Indentures for Senior Bonds, but only if there is no deficiency in the Interest, Principal or Redemption Sub-Accounts.

Amounts to the credit of the Redemption Sub-Account with respect to Sinking Fund Installments are required to be applied to the purchase or redemption of Senior Bonds subject to redemption pursuant to Sinking Fund Installments as follows:

- (i) Amounts deposited to the credit of the Redemption Sub-Account to be used in satisfaction of any Sinking Fund Installment may, and if so directed by the Authority shall, be applied by the Trustee, on or prior to the forty-fifth day preceding the next scheduled Sinking Fund Installment date, to the purchase of Senior Bonds for which such Sinking Fund Installment was established. That portion of the purchase price attributable to accrued interest shall be paid from the Interest Sub-Account. All such purchases of Senior Bonds shall be made at prices not exceeding the applicable Sinking Fund Redemption Price of such Senior Bonds plus accrued interest, and such purchases shall be made in such manner as the Authority shall determine. The principal amount of any Senior Bonds so purchased shall be deemed to be a part of the Redemption Sub-Account until such Sinking Fund Installment date, for the purpose of calculating the amount on deposit in such Sub-Account.
- (ii) At any time up to the forty-fifth day preceding the next scheduled Sinking Fund Installment date, the Authority may purchase with any available funds, which may include amounts in the Improvement Account or the System Reserve Account, Senior Bonds for which such Sinking Fund Installment was established and surrender such Senior Bonds to the Trustee at any time up to such forty-fifth day.
- (iii) To the extent that amounts are available to the credit of the Redemption Sub-Account and the Debt Reserve Account, and after giving effect to the Senior Bonds purchased by the Trustee and Senior Bonds surrendered by the Authority, which shall be credited against the Sinking Fund Installment for the Senior Bonds at their applicable sinking fund Redemption Price, and as soon as practicable after the forty-fifth day preceding the next scheduled Sinking Fund Installment date, the Trustee shall proceed to call for redemption on such scheduled Sinking Fund Installment date Senior Bonds of the Series and maturity for which such Sinking Fund Installment was established (except in the case of Senior Bonds maturing on a Sinking Fund Installment date which shall be retired from payments from the Principal Sub-Account) in such amount as shall be necessary to complete the retirement of the unsatisfied portion of such Sinking Fund Installment. The Trustee shall pay out of the Redemption Sub-Account (after transfers to it from the Debt

Reserve Account, if required) to the appropriate Paying Agents, on or before the day preceding such redemption date, the Redemption Price required for the redemption of the Senior Bonds so called for redemption, and such amount shall be applied by such Paying Agents to such redemption.

- (iv) If the principal amount of Senior Bonds retired through application of amounts in satisfaction of any Sinking Fund Installment shall exceed such Sinking Fund Installment, or in the event of the purchase or redemption from moneys other than from the Redemption Sub-Account of Senior Bonds of any Series and maturity for which Sinking Fund Installments have been established, such excess or the principal amount of Senior Bonds so purchased or redeemed, as the case may be, shall be credited toward future scheduled Sinking Fund Installments either (i) in the order of their due dates or (ii) in such order as the Authority establishes in a certificate signed by an Authorized Officer and delivered to the Trustee on or prior to the date which is forty-five days after such redemption date.
- (v) Failure to retire the entire scheduled amount of Senior Bonds through the application of any Sinking Fund Installment on or prior to the next scheduled Sinking Fund Installment date shall not be an Event of Default under the Indenture. Any amount of Senior Bonds not so retired shall be added to the amount to be retired on the next scheduled Sinking Fund Installment date for such Senior Bonds. See APPENDIX D "SUMMARY OF CERTAIN PROVISIONS OF THE INDENTURE Events of Default."

Debt Reserve Account. If on the due date of any interest on any Senior Bonds, including the 2017A Bonds, or any Principal Installment thereof, the aggregate amount to the credit of the Debt Service Account shall be less than the amount required to pay such interest or Principal Installment (and any other net amounts payable by the Authority from the Interest Sub-Account for Qualified Hedge Agreements) of any Senior Bonds, the Trustee shall apply amounts from the Debt Reserve Account to the extent necessary to make good the deficiency, in the following order of priority: first, to the credit of the Interest Sub-Account, then to the credit of the Principal Sub-Account and then to the credit of the Redemption Sub-Account.

In lieu of any required deposits into the Debt Reserve Account, the Authority may cause to be deposited into the Debt Reserve Account one or more Reserve Account Credit Facilities in total amounts equal to the difference between the Debt Reserve Requirement and the sums then on deposit to the credit of the Debt Reserve Account, if any. The Provider of the Reserve Account Credit Facility which is a surety bond or insurance policy shall be an insurer whose municipal bond insurance policies insuring the payment, when due, of the principal of and interest on municipal bond issues results in such issues being rated in the highest rating category by S&P and Moody's, or their successors, or any insurer who holds the highest policyholder rating accorded insurers by A.M. Best & Co. or any comparable service; provided that the Authority shall give each rating agency which gives any Bonds a Rating at least 7 days prior written notice before acquiring such a Reserve Account Credit Facility which does not meet the rating requirement of this sentence from S&P and Moody's, or their successors. The Provider of the Reserve Fund Credit Facility which is a letter of credit shall be a bank or trust company or other legal entity which is rated not lower than the second highest rating category by S&P and Moody's, or their successors, and the letter of credit or other credit facility itself shall be rated in the highest category of both such rating agencies. If a disbursement is made pursuant to any Reserve Account Credit Facility, the Authority shall be obligated either (i) to reinstate the maximum limits of such Reserve Account Credit Facility or (ii) to deposit to the credit of the Debt Reserve Account, funds in the amount of the disbursement made under such Reserve Account Credit Facility, or a combination of such alternatives, as shall provide that the amount to the credit of the Debt Reserve Account equals the Debt Reserve Requirement within a time period not longer than would have been required to restore the Debt Reserve Account by operation of the monthly transfer of funds from the Revenue Fund, as applicable.

Whenever the amount to the credit of the Debt Reserve Account shall exceed the Debt Reserve Requirement, after making any required reimbursement to a Provider of a Reserve Account Credit Facility, the Trustee shall use such excess to remedy any deficiency in the Debt Service Account and at the written direction of the Authority promptly transfer such excess to the Authority to be applied as Revenues as further described in APPENDIX D – "SUMMARY OF CERTAIN PROVISIONS OF THE INDENTURE – Flow of Funds"; provided, however, that upon the written direction of the Authority, the Trustee shall promptly transfer all or any portion of the amount of such excess as specified in such direction (i) to a refunding or defeasance escrow established pursuant to the Indenture, or (ii) for any purpose for which Senior Bonds may be issued.

The Trustee shall pay to Providers of Reserve Account Credit Facilities any reimbursement which is payable from the Debt Reserve Account as provided by a Supplemental Indenture, and upon the written direction of an Authorized Officer shall use amounts in the Debt Reserve Account to acquire a Reserve Account Credit Facility, but only to the extent that after such payment the amount to the credit of the Debt Reserve Account, including the amount of any Reserve Account Credit Facilities, either is not less than the Debt Reserve Requirement or is not reduced by the payment or acquisition.

Junior Bond Accounts. The Trustee shall apply amounts in the Junior Bond Debt Service Accounts and the Junior Bond Debt Reserve Accounts as required by, and in the priority established by, any Supplemental Indenture authorizing Junior Bonds.

Termination Payment Account. Moneys to the credit of the Termination Payment Account are to be applied at the direction of the Authority to the payment of termination payments with respect to (i) Credit Enhancements and Qualified Swap Agreements and (ii) credit enhancement and similar agreements and hedge agreements executed and delivered pursuant to any Supplemental Indenture authorizing Junior Bonds.

If at any time the amounts to the credit of the Debt Service Account, the Debt Reserve Account, the Improvement Account and the System Reserve Account shall be insufficient to pay the interest and Principal Installments becoming due on the Senior Bonds, the Authority upon notice from the Trustee shall transfer from the Termination Payment Account for deposit to the credit of the Debt Service Account the amount necessary (or the entire available amount to the credit of the Termination Payment Account if less than the amount necessary) to make up such deficiency, in the following order of priority: first, to the credit of the Interest Sub-Account, then to the credit of the Principal Sub-Account, then to the credit of the Redemption Sub-Account and then to the credit of the Provider Payment Sub-Account.

If, at any time after the transfers referred to in the prior paragraph have been made or have been determined by the Trustee to be unnecessary, the amounts to the credit of any debt service account or debt service reserve account established pursuant to a Supplemental Indenture authorizing Junior Bonds, the Improvement Account and the System Reserve Account shall be insufficient to pay the interest and Principal Installments becoming due on any Junior Bonds or to make required payments from any such debt service account, the Authority upon notice from the Trustee shall transfer from the Termination Payment Account to the Trustee for deposit to the credit of such debt service account the amount necessary (or the entire available amount to the credit of the Termination Payment Account if less than the amount necessary) to make up such deficiency in the order or priority specified by the Supplemental Indenture authorizing the related Junior Bonds.

Renewal and Replacement Account. Moneys to the credit of the Renewal and Replacement Account are to be applied to Renewal and Replacement Expenses at the direction of the Authority.

If, at any time the amounts to the credit of the Debt Service Account, the Debt Reserve Account, the Improvement Account, and the System Reserve Account shall be insufficient to pay the interest and Principal Installments becoming due on Senior Bonds, the Authority upon notice from the Trustee shall transfer from the Renewal and Replacement Account and its revolving account to the Trustee for deposit to the credit of the Debt Service Account the amount necessary (or the entire available amount to the credit of the Renewal and Replacement Account and its revolving account if less than the amount necessary) to make up such deficiency, in the following order of priority: first, to the credit of the Interest Sub-Account, then to the credit of the Principal Sub-Account, then to the credit of the Redemption Sub-Account, and then to the credit of the Provider Payment Sub-Account.

Improvement Account. Moneys to the credit of the Improvement Account are to be applied to the payment of the costs of Improvements at the direction of the Authority.

If at any time the amounts to the credit of the Debt Service Account, the Debt Reserve Account and the System Reserve Account shall be insufficient to pay the interest and Principal Installments becoming due on the Senior Bonds and to make required payments from the Debt Service Account, the Authority upon notice from the Trustee shall transfer from the Improvement Account and its revolving account to the Trustee for deposit to the credit of the Debt Service Account the amount necessary (or the entire available amount to the credit of the Improvement Account and its revolving account if less than the amount necessary) to make up such deficiency, in the following order of priority: first, to the credit of the Interest Sub-Account, then to the credit of the Principal Sub-Account, then to the credit of the Redemption Sub-Account and then to the credit of the Provider Payment Sub-Account.

The Authority may, from time to time, cause the Consulting Engineers to prepare and file estimates of the cost of the proposed Improvements, and the Authority may adopt resolutions pursuant to such estimates to establish the Improvement Requirement. In the event the cost of any Improvement is increased in accordance with such procedures, the Improvement Requirement with respect to such Improvement shall be correspondingly increased. In the event the cost of any Improvement is decreased in accordance with such procedures, the Improvement Requirement with respect to such Improvement shall be correspondingly reduced and any resulting excess to the credit of the Improvement Account shall, at the discretion of the Authority, be promptly credited for the cost of any other Improvement or be promptly transferred to the credit of the System Reserve Account.

Nothing contained in the Indenture shall prohibit the Authority from withdrawing moneys deposited to the credit of the Improvement Account for any Improvement, and depositing such moneys to the credit of an account in the Construction Fund or to the credit of any other fund, account or sub-account maintained for the purposes of paying the cost of such Improvement.

System Reserve Account. The Authority shall transfer to the Trustee, upon requisition by the Trustee, from amounts on deposit to the credit of the System Reserve Account and its revolving account for credit (i) to the various Accounts and Sub-Accounts, and in the order of the priority specified in APPENDIX D – "SUMMARY OF CERTAIN PROVISIONS OF THE INDENTURE – Flow of Funds," the amount necessary (or the entire amount to the credit of the System Reserve Account and its revolving account if less than the amount necessary) to make up any deficiencies in payments to said Accounts and Sub-Accounts required under the Indenture, and (ii) in the event of any transfer of moneys from the Debt Reserve Account, to the credit of the Accounts from which such transfers were made in the order of priority specified in APPENDIX D – "SUMMARY OF CERTAIN PROVISIONS OF THE INDENTURE – Flow of Funds," the amount of any resulting deficiency in such Accounts.

Amounts on deposit to the credit of the System Reserve Account and its revolving account after all required transfers and payments may, in the sole discretion of the Authority, be applied to any one or more of the following purposes:

- (a) to make payments, when due, on Subordinated Indebtedness;
- (b) to provide for the purchase or redemption of any Bonds;
- (c) to make payments into any separate account or accounts established in the Construction Fund for any Project;
- (d) to provide improvements, extensions, betterments, renewals and replacements of the Tollway System, including studies, surveys, estimates and investigations relating thereto, or the provision of reserves for those purposes;
 - (e) to apply as Revenues pursuant to the Indenture;
- (f) to be transferred to any Fund or Account established under the Indenture or any Supplemental Indenture; and
- (g) for any other lawful Authority purpose, including repayment of any other indebtedness incurred by the Authority.

Creation of Additional Accounts and Sub-Accounts. The Trustee or the Treasurer, as the case may be, shall, at the written request of the Authority, establish such additional Accounts within any of the Funds established under the Indenture, and Sub-Accounts within any of the Accounts established under the Indenture, as shall be specified in such written request, for the purpose of enabling the Authority to identify or account for more precisely the sources, timing and amounts of transfers or deposits into such Funds, Accounts and Sub-Accounts, the amounts on deposit in or credited to such Funds, Accounts or Sub-Accounts as of any date or dates of calculation, and the sources, timing and amounts of transfers, disbursements or withdrawals from such Funds, Accounts or Sub-Accounts; but the establishment of any such additional Accounts or Sub-Accounts shall not alter or modify in any manner or to any extent any of the requirements of the Indenture with respect to the deposit or use of moneys in any Fund, Account or Sub-Account established under the Indenture.

Investments of Certain Moneys. All moneys held in any separate, segregated accounts of the Construction Fund held by the Trustee, Debt Service Account and its Sub-Accounts, or the Debt Reserve Account, shall be invested and reinvested at the direction of the Authority to the fullest extent practicable in Investment Securities that mature no later than necessary to provide moneys when needed for payments to be made from such Funds, Accounts or Sub-Accounts, but no moneys in the Debt Reserve Account shall be invested in any Investment Security maturing more than ten (10) years from the date of such investment. Amounts in the Revenue Fund may be invested by the Treasurer, at the direction of the Authority, in Investment Securities maturing not later than necessary to provide moneys when needed for payments from such portion of the Revenue Fund so held by the Authority pursuant to the Indenture. Moneys held in any Junior Bond Debt Service Account or Junior Bond Debt Reserve Account shall be invested and reinvested by the Trustee as provided in the applicable Supplemental Indentures.

Valuation of Investments. Valuation of Investment Securities held in the Funds, Accounts and Sub-Accounts established under the Indenture will be made as often as may be necessary to determine the amounts held under the Indenture, except the valuation of Investment Securities held in the Debt Service Account and its Sub-Accounts, the Debt Reserve Account, any Junior Bond Debt Service Account and its Sub-Accounts and any Junior Bond Debt Reserve Account shall also be made on December 20 of each year.

Deposits. All moneys on deposit to the credit of the Construction Fund, the Debt Service Account, the Debt Reserve Account, any Junior Bond Debt Service Account and any Junior Bond Debt Reserve Account shall be continuously and fully secured for the benefit of the Authority and the Holders of the Bonds, by lodging with the Trustee as collateral security, direct obligations of or obligations

unconditionally guaranteed by the United States of America having a market value (exclusive of accrued interest) not less than the amount of such moneys. All other moneys held for the Authority under the Indenture shall be continuously and fully secured for the benefit of the Authority and the Holders of the Bonds as provided by applicable state law with respect to the investment of public funds.

Application of Subsidy Payments

The Authority covenants in the Twelfth Supplemental Indenture and the Thirteenth Supplemental Indenture to deposit or cause to be deposited with the Trustee promptly upon receipt all collections of Subsidy Payments for application to the payment of the next interest due on the 2009A Bonds and the 2009B Bonds. The Authority further covenants that subject to its right to elect to apply collections of the Subsidy Payments to purposes other than the payment of interest, as described below, the Authority will take all actions required by law or applicable regulations as necessary to provide for the collection to the fullest extent possible of the Subsidy Payments and will take no action or fail to take any action which in any way would materially adversely affect the ability of the Authority to collect the Subsidy Payments to the fullest extent possible.

Notwithstanding the covenant described in the preceding paragraph, the Authority may elect to apply collections of the Subsidy Payments to purposes other than the payment of interest with respect to the 2009A Bonds and the 2009B Bonds. If the Authority so elects, the Authority will provide written notice to the Trustee (i) that it will no longer deposit or cause to be deposited with the Trustee some or all of the collections of the Subsidy Payments and (ii) of the first interest payment date with respect to which the Subsidy Payments will not be deposited (the "Payment Termination Date"), which written notice shall be accompanied by the following:

- (i) A certificate of an Authorized Officer demonstrating that the Net Revenues as reflected in the books of the Authority for a period of 12 consecutive calendar months out of the 18 calendar months next preceding the Payment Termination Date exceeded the Net Revenue Requirement for that 12-month period; provided that if any adjustment of toll rates shall have been placed in effect during that 12-month period, Net Revenues shall reflect the Revenues which the Traffic Engineers estimate in their certificate described in paragraph (iii) below would have resulted had such toll rate adjustment been in effect for the entire 12-month period;
- (ii) A certificate of the Traffic Engineers stating whether, to the best of their knowledge, any Federal, State or other agency has begun, or is then projecting or planning, the construction, improvement or acquisition of any highway or other facility which, in the opinion of the Traffic Engineers, may be materially competitive with any part of the Tollway System, and the estimated date of completion of such construction, improvement or acquisition;
- (iii) A certificate of the Traffic Engineers setting forth estimates of toll receipts for the then current and each future Fiscal Year to and including the fifth full Fiscal Year after the Payment Termination Date. The estimates will give effect to (A) the completion as estimated of any Project not yet completed, (B) the assumption that any competitive highway or other facility referred to in their certificate described in subparagraph (ii) above will be completed on the date so estimated as provided in said subparagraph (ii) and will subsequently be in operation during the period covered by such estimates, (C) any adjustment of toll rates which will have been placed in effect subsequent to the beginning of the 12-month period referred to in the certificate of an Authorized Officer described in paragraph (i), above, as if such toll rate adjustment had been in effect from the beginning of the period covered by such estimate until the effective date of any subsequent adjustment presumed necessary and (D) any adjustment of toll rates which, in the opinion of the Traffic Engineers, would be necessary to comply with the provisions of the toll covenant described under "Security and Sources of Payment for the 2017A Bonds Toll

Covenant," as if such adjustment were to be in effect from its effective date to the effective date of any other such adjustment;

- (iv) A certificate of the Consulting Engineers setting forth for the years and on the assumptions specified in the certificate of the Traffic Engineers described in paragraph (iii) above, estimates of the Operating Expenses and Renewal and Replacement Deposits; and
- (v) A certificate of an Authorized Officer setting forth the estimated Net Revenues (based on the certificates described in paragraphs (iii) and (iv) above) for the current and each future Fiscal Year through the fifth full Fiscal Year after the Payment Termination Date, and stating that such estimated Net Revenues for each such Fiscal Year equal or exceed the estimated Net Revenue Requirement for such Fiscal Year.

Additional Indebtedness

The Indenture permits the issuance of additional indebtedness, including (a) Senior Bonds on a parity with the Outstanding Senior Bonds, including the 2017A Bonds, (b) Junior Bonds, and (c) Subordinated Indebtedness.

Senior Bonds. Additional Senior Bonds may be incurred for the purposes of (a) paying the Costs of Construction of any Project, (b) refunding or prepaying, including at or prior to maturity any (i) Senior Bonds or (ii) any other obligation of the Authority issued or entered into for purposes for which Senior Bonds may be issued, including paying related costs of issuance, costs of redemption of refunded bonds, capitalized interest, Costs of Credit Enhancement or Costs of Hedge Agreements or termination payments with respect to Credit Enhancements or Hedge Agreements becoming effective on or after the execution and delivery of the Seventh Supplemental Indenture, (c) making deposits to the Debt Reserve Account or acquiring a Reserve Account Credit Facility, (d) paying interest on any Bond, (e) paying any costs of issuing Senior Bonds or (f) paying Costs of Credit Enhancement or Costs of Qualified Hedge Agreements for the Additional Senior Bonds. A description of the requirements relating to the incurrence of additional indebtedness follows:

Senior Bonds may be issued on a parity with the Outstanding Senior Bonds, for a Project, provided, among other things that the Authority certifies that (1) Net Revenues as reflected in the books of the Authority for a period of 12 consecutive calendar months out of the 18 calendar months next preceding such issuance (as adjusted to reflect any adjustments of toll rates made during such 12-month period as if such toll rates had been in effect for the entire 12-month period) exceeded the Net Revenue Requirement for such 12-month period; (2) estimated Net Revenues (based on certificates of the Traffic Engineers and Consulting Engineers) for the current and each future Fiscal Year through the fifth full Fiscal Year after the estimated date when each Project for which Additional Senior Bonds are being issued will be placed in service, and in any case, to and including the fifth full Fiscal Year after the date of issuance of such Additional Senior Bonds, shall be at least equal to the estimated Net Revenue Requirement for such Fiscal Year; and (3) if such Additional Senior Bonds are being issued to pay Costs of Construction of a Project, the amount of the proceeds of the proposed Bonds, which may be issued in one or more Series, together with other funds then available or expected to be available, will be sufficient to pay the remainder of the Cost of Construction of such Project as scheduled. For purposes of estimating Net Revenues and determining the Net Revenue Requirement, the Authority shall rely on estimates of the Traffic Engineers with respect to toll receipts (as further described below) and on estimates of the Consulting Engineers with respect to Operating Expenses, budgeted or projected Renewal and Replacement Deposits and the costs and completion dates of Projects. In addition, the Traffic Engineers are required to certify whether, to the best of their knowledge, any Federal, state or other agency has begun or is then projecting or planning, the construction, improvement or acquisition of any highway or other facility that, in the opinion of the Traffic Engineers, may be materially competitive with any part of the Tollway System and the estimated date of completion of such construction, improvement or acquisition. The estimates of the Traffic Engineers shall give effect to (i) the completion as estimated of any Project not yet completed, (ii) the assumption that any competitive highway or other facility referred to in the certificate described in the preceding sentence will be completed on the date so estimated and subsequently be in operation during the period covered by such estimates, (iii) any adjustment of the toll rates that became effective subsequent to the beginning of the 12-month period described in clause (1) of the first sentence of this paragraph, as if such toll rate adjustment had been in effect from the beginning of the period covered by such estimate until the effective date of any subsequent adjustment presumed necessary and (iv) any adjustment of toll rates which, in the opinion of the Traffic Engineers, would be necessary to comply with the toll covenant described under "SECURITY AND SOURCES OF PAYMENT FOR THE 2017A BONDS – Toll Covenant" as if such adjustment was to be in effect from its effective date to the effective date of any other adjustment.

One or more series of Senior Bonds may be issued on a parity with the Outstanding Senior Bonds for the purpose of completing a Project for which Senior Bonds were previously issued without meeting the test described above, *provided* that the Trustee receives a certificate of the Consulting Engineers stating (i) the purpose for which the Additional Bonds are to be issued, which shall be to complete a Project for which Senior Bonds have been issued, without material change in scope, (ii) that the amount of available proceeds of the Additional Senior Bonds issued for the purposes of completing the Project, together with other funds of the Authority then available or expected to be available for completing the Project, including proceeds of one or more other Series of Additional Bonds to be issued for such purpose, will be sufficient, in their opinion, to pay the cost of completion of the Project; and (iii) that the amount of proceeds of such Additional Senior Bonds available for completing the Project will not exceed 10% of the total estimated Costs of Construction as provided in the Certificate of the Consulting Engineers provided for the Additional Senior Bonds previously issued for that Project.

Senior Bonds may be issued on a parity with the Outstanding Senior Bonds for the purpose of refunding Outstanding Senior Bonds (including paying related Costs of Issuance, deposits to the Debt Reserve Account, capitalized interest or Costs of Credit Enhancement or Costs of Qualified Hedge Agreements for the Additional Senior Bonds) without meeting the test described in the second paragraph under the subheading "Senior Bonds" if there is received by the Trustee (i) a Counsel's Opinion that upon issuance of the Additional Senior Bonds and application of their proceeds as provided in the authorizing Supplemental Indenture, provision for payment of the refunded Senior Bonds will have been made in accordance with the defeasance provisions of the Indenture; and (ii) the certificate of an Authorized Officer demonstrating (A) for each Fiscal Year in which any Senior Bonds (other than Additional Senior Bonds to be issued) will be Outstanding after the refunding that the Debt Service for the Additional Senior Bonds to be issued will not be greater than 105% of the Debt Service for the Senior Bonds to be refunded and (B) that the aggregate Principal Installments and interest payable in all those Fiscal Years on the Additional Senior Bonds to be issued is less than the aggregate Principal Installments and interest that would have been payable on the Senior Bonds to be refunded, assuming all Sinking Fund Installments are made as provided in the Supplemental Indentures for Senior Bonds.

Junior Bonds. One or more Series of Junior Bonds may be issued as authorized by the Authority by a Supplemental Indenture for any purpose for which Senior Bonds may be issued. Any such Supplemental Indenture shall make provision for the establishment of any Junior Bond Debt Service Account or Accounts and any Junior Bond Debt Reserve Account with respect to any or all Series of Junior Bonds and for the amounts of Net Revenues to be deposited in such Accounts. Any such Supplemental Indenture may grant a lien on and pledge for the payment of principal of and interest on Junior Bonds or reimbursing Providers of Credit Enhancement or Hedge Agreements for Junior Bonds for amounts applied by such Provider to pay such principal or interest, of the (i) Net Revenues to be deposited in any Junior Bond Debt Service Account or Junior Bond Debt Reserve Account, (ii) amounts on deposit from time to time in Junior Bond Debt Service Accounts and Junior Bond Debt Reserve

Accounts, (iii) amounts on deposit from time to time in the Renewal and Replacement Account, the Improvement Account and the System Reserve Account and (iv) any other funds, accounts, property or receipts other than Revenues or Funds or Accounts established by the Indenture or a Supplemental Indenture solely for the benefit of Senior Bonds. Any such pledge or lien on Net Revenues and the amounts on deposit from time to time in the Renewal and Replacement Account, the Improvement Account and the System Reserve Account shall be subordinate to the pledge and lien made and granted by the Indenture for Senior Bonds. A Supplemental Indenture providing for the issuance of any Series of Junior Bonds may provide for "events of default" with respect to such Junior Bonds and remedies arising from such "events of default." Such a remedy may include acceleration of the maturity of any Junior Bonds, but only upon not less than sixty days' written notice to the Trustee. No remedy shall be contrary to the rights or remedies provided to Holders of Senior Bonds under the Indenture.

Subordinated Indebtedness. Subordinated Indebtedness may be issued for any purpose for which Bonds may be issued under the Indenture, which Subordinated Indebtedness may be payable, pursuant to the authorizing instrument, from amounts on deposit in, and secured by a pledge of and lien on amounts payable from, the System Reserve Account.

Other Indebtedness. Other indebtedness issued for any lawful Authority purpose may be payable, pursuant to the authorizing instrument, from amounts on deposit in the System Reserve Account. The Authority may also issue evidences of indebtedness payable from moneys in the Construction Fund as part of the Cost of Construction for any Project, or payable from, or secured by the pledge of, Revenues to be derived on and after such date as the pledge of Net Revenues provided in the Indenture shall be discharged and satisfied. The Authority reserves the right to issue bonds or other evidences of indebtedness for any purpose payable from or secured by funds or sources other than Revenues or moneys on deposit with the Trustee or the Authority under the Indenture.

Hedging Transactions

If the Authority shall enter into any Qualified Hedge Agreement with respect to any Senior Bonds and the Authority has made a determination that the Qualified Hedge Agreement was entered into to provide substitute amounts or limits of the interest due with respect to those Senior Bonds, then during the term of the Qualified Hedge Agreement and so long as the Provider of the Qualified Hedge Agreement is not in default:

- (a) for purposes of any calculation of Debt Service, the interest rate on the Senior Bonds with respect to which the Qualified Hedge Agreement applies shall be determined as if such Senior Bonds had interest payments equal to the interest payable on those Senior Bonds less any payments to the Authority from the Provider and plus any payments by the Authority to the Provider as provided by the Qualified Hedge Agreement (other than fees or termination payments of such Provider for providing the Qualified Hedge Agreement);
- (b) any such payments (other than fees and termination payments) required to be made by the Authority to the Provider pursuant to such Qualified Hedge Agreement may be made from amounts on deposit to the credit of the Interest Sub-Account; and
- (c) any such payments received by the Authority from the Provider pursuant to such Qualified Hedge Agreement shall be deposited to the credit of the Interest Sub-Account.

If the Authority shall enter into a Hedge Agreement that is not a Qualified Hedge Agreement, then:

(a) the interest rate adjustments or assumptions referred to above shall not be made;

- (b) any payments required to be made by the Authority to the Provider pursuant to such Hedge Agreement shall be made only from amounts on deposit to the credit of the System Reserve Account; and
- (c) any payments received by the Authority from the Provider pursuant to such Hedge Agreement shall be treated as Revenues and shall be deposited to the credit of the Revenue Fund.

Removal or Merger or Consolidation of Trustee

The Trustee may be removed at any time by an instrument in writing delivered to the Trustee and signed by the Authority and the Treasurer; *provided*, *however*, that if an Event of Default shall have occurred and be continuing, the Trustee may be so removed by the Authority and the Treasurer only with the written concurrence of the Holders of a majority in principal amount of Senior Bonds and the Holders of a majority in principal amount of Junior Bonds then Outstanding.

Any company into which the Trustee may be merged or converted or with which it may be consolidated or any company resulting from any merger, conversion or consolidation to which it shall be a party or any company to which all or substantially all of the corporate trust business of the Trustee may be sold or transferred shall be the successor to the Trustee without the execution or filing of any paper or the performance of any further act, unless such successor delivers written notice of resignation pursuant to the terms of the Indenture.

Covenants

Sale, Lease or Encumbrance of Property. The Authority will not sell, lease or otherwise dispose of or encumber the Tollway System or any part thereof and will not create or permit to be created any charge or lien on the Revenues, except as permitted under the Indenture including certain instances generally relating to utilities and concessions if the Authority determines that such sale, lease, contract, license, easement or right does not impede or restrict the operation by the Authority of the Tollway System. The Authority may from time to time sell, exchange or otherwise dispose of any real or personal property or release, relinquish or extinguish any interest therein as the Authority shall determine is not needed in connection with the maintenance and operation of the Tollway System and, in the case of real property or any interest therein, will not in the future be needed for any foreseeable improvement to the Tollway System.

Notwithstanding the provisions of the preceding paragraph, upon receipt of consent of the Holders of Bonds and Providers as described under "Supplemental Indentures" in this *Appendix D* and under "Security And Sources of Payment For the 2017A Bonds – Certain Amendments to the Indenture – *Amendment Requiring Bondholder Consent*," to the extent permitted by law, the Authority may sell, lease, convey, mortgage, encumber or otherwise dispose, directly or indirectly, all or a portion of the Tollway System or transfer, directly or indirectly, control, management or oversight, or any material aspect of control, management or oversight of the Tollway System, whether of its properties, interests, operations, expenditures, revenues or otherwise (any of the foregoing being referred to as a "Transfer"). Any Transfer may be part of a transaction in which the Authority enters into a leaseback or other agreement that directly or indirectly gives the Authority a right to control, manage, use and possess the Tollway System.

In connection with any Transfer, the Authority must provide to the Trustee the following:

(i) a certified copy of a resolution of the Authority authorizing and approving the Transfer;

- (ii) evidence that the Transfer will not adversely affect the rating on any Bonds Outstanding immediately prior to the Transfer issued by a rating agency then maintaining a rating on such Bonds;
- (iii) an opinion of nationally recognized bond counsel selected by the Authority to the effect that the Transfer (i) complies with the provisions of the Act and the Indenture and (ii) will not cause interest on any Senior Bonds or Junior Bonds Outstanding immediately prior to the Transfer or on any Subordinated Indebtedness to become subject to Federal income taxation;
- (iv) a Certificate of the Traffic Engineers (A) stating whether, to the best of their knowledge, any Federal, State or other agency is then projecting or planning the construction, improvement, or acquisition of any highway or other facility which, in the opinion of the Traffic Engineers, may be materially competitive with the Tollway System as constituted following the Transfer (the Tollway System as constituted following the Transfer being referred to as the "Remaining Tollway System") and the estimated date of completion of such highway or other facility, and (B) setting forth estimates of toll receipts derived from the Remaining Tollway System for the then current and each of the next ten (10) Fiscal Years or to and including the latest maturity of the Bonds, whichever is first to occur, giving effect, with respect to the Remaining Tollway System, to the factors considered by the Traffic Engineers in delivering their certificates described above under "Additional Indebtedness Senior Bonds":
- (v) a Certificate of the Consulting Engineers setting forth, for the years and on the assumptions specified in the Certificate of the Traffic Engineers delivered pursuant to clause (iv) above, estimates of Operating Expenses and the Renewal and Replacement Deposits for the Remaining Tollway System, giving effect, with respect to the Remaining Tollway System, to the factors considered by the Consulting Engineers in delivering their certificate described above under "Additional Indebtedness Senior Bonds"; and
- a Certificate of any Authorized Officer setting forth (i) the Aggregate Debt Service and the Junior Bond Revenue Requirement (excluding, in each case, bond interest, the payment of which shall have been provided by payments or deposits from Bond proceeds) allocable to the Remaining Tollway System (determined as described below, the Aggregate Debt Service and the Junior Bond Revenue Requirement for each Fiscal Year so allocated being referred to as the "Remaining Tollway System Debt Service") for the next preceding eighteen months, (ii) the Remaining Tollway System Debt Service for the then current and each of the next ten Fiscal Years or to and including the latest maturity of the Bonds, whichever is first to occur and (iii) the Net Revenues allocable to the Remaining Tollway System (determined as described below, the Net Revenues so allocated being referred to as the "Remaining Tollway System Net Revenues") for the next preceding eighteen months; and stating (a) that Remaining Tollway System Net Revenues have equaled at least one and one-half (1.5) times the Remaining Tollway System Debt Service for any twelve (12) consecutive months of the preceding eighteen (18) months, (b) that the Remaining Tollway System Net Revenues (based on the certificates filed pursuant to clauses (iv) and (v) above) for the then current and each of the next ten Fiscal Years or to and including the latest maturity of the Bonds, whichever is first to occur, will be not less than the greater of (I) one and one-half (1.5) times the Remaining Tollway System Debt Service for each such Fiscal Year and (II) the sum of the Remaining Tollway System Debt Service and the Renewal and Replacement Deposit for each such Fiscal Year, (c) that the Authority is not in default in the performance of any of the covenants, conditions, agreements or provisions contained in the Bonds or the Indenture and (d) that the amount in the Debt Reserve Account is at least equal to the Debt Reserve Requirement and the amount in any Junior Bond Debt Reserve Account established pursuant to a Supplemental Indenture authorizing Junior Bonds is at least equal to any requirement for such Account established by the related Supplemental Indenture.

The determination of the Remaining Tollway System Debt Service and the Remaining Tollway System Net Revenues shall be made (i) to the extent determinable, by reference to the actual financial records of the Authority showing (A) Net Revenues generated by the Remaining Tollway System and (B) the Remaining Tollway Debt Service allocable to the Remaining Tollway System, or (ii) if not so determinable, by any reasonable methodology generally incorporating the assumptions of the Traffic Engineers and Consulting Engineers described above. Such determinations may be based, without limitation, by a pro rata method based on such financial results.

All proceeds received by the Authority in connection with a Transfer may be applied by the Authority to any lawful purpose designated by resolution of the Authority.

Annual Budget. The Authority is required to prepare and adopt on or before January 31 of each Fiscal Year the Annual Budget for such Fiscal Year. The Authority may at any time adopt an amended Annual Budget for the remainder of the then current Fiscal Year. Copies of the Annual Budget and of any amended Annual Budget shall be promptly filed with the Trustee, for inspection by Bondholders.

Operation and Maintenance of the Tollway System. The Authority covenants at all times to operate or cause to be operated the Tollway System properly and in a sound and economical manner and to maintain, preserve, reconstruct and keep the Tollway System or cause the Tollway System to be so maintained, preserved, reconstructed and kept so that at all times the operation of the Tollway System may be properly and advantageously conducted.

Maintenance of Insurance. The Authority is required to maintain, to the extent reasonably obtainable, the following kinds of insurance in amounts recommended by the Consulting Engineers or determined by the Authority: multi-risk insurance on the facilities of the Tollway System; use and occupancy insurance covering loss of Revenues by reason of necessary interruption, total or partial, in the use of facilities of the Tollway System; public liability insurance covering injuries to persons or property; during the construction or reconstruction of any portion of the facilities of the Tollway System, such insurance as is customarily carried by others with respect to similar structures used for similar purposes, provided that the Authority shall not be required to maintain any such insurance to the extent that such insurance is carried for the benefit of the Authority by contractors.

The Authority, with the approval of the Consulting Engineers, may adopt self insurance programs in lieu of maintaining any of the foregoing types of insurance. Each self insurance program shall include an actuarially sound reserve fund, if any, as recommended by the Consulting Engineers, out of which claims are to be paid. The adequacy of such fund shall be evaluated not later than ninety (90) days after the end of each insurance year. Deficiencies in any such reserve fund shall be made up in accordance with the recommendations of the Consulting Engineers. In the event a self insurance program is discontinued, the actuarial soundness of any related reserve fund, as recommended by the Consulting Engineers, shall be maintained. With respect to any workers' compensation self insurance program, any such reserve fund shall be held as required by law.

Events of Default

Each of the following events constitutes an "Event of Default" with respect to Senior Bonds under the Indenture:

(1) default in the due and punctual payment of the principal or Redemption Price of any Senior Bond, when and as the same shall become due and payable, whether at maturity or by call for redemption, or otherwise; *provided*, *however*, that the failure to retire the entire scheduled amount of Bonds through the application of any Sinking Fund Installment shall not constitute an Event of Default:

- (2) default in the due and punctual payment of interest on any Senior Bond, when and as such interest shall become due and payable;
- (3) default in the performance or observance by the Authority of the toll covenant (see "SECURITY AND SOURCES OF PAYMENT FOR THE 2017A BONDS Toll Covenant");
- (4) receipt of a written declaration of an Event of Default by Holders of not less than 10% of the principal amount of the Senior Bonds (or at least 50% of the principal amount of any Series of Senior Bonds) upon receipt of the Trustee of a notice of the acceleration of the maturity of any Junior Bonds as provided in the Indenture;
- (5) default in the performance or observance by the Authority of any other of the covenants, agreements or conditions in the Indenture or in any Bonds, and such default shall continue for a period of sixty (60) days after written notice thereof to the Authority by the Trustee or to the Authority and to the Trustee by the Holders of not less than 20% in principal amount of the Senior Bonds Outstanding;
- (6) if the Authority shall file a petition seeking a composition of indebtedness under the Federal bankruptcy laws, or under any other applicable law or statute of the United States of America or of the State of Illinois;
- (7) if any part of the Tollway System shall be damaged or destroyed to the extent of impairing its efficient operation and materially and adversely affecting the Revenues, and the Authority shall not have taken reasonable steps to promptly repair, replace, reconstruct or provide a reasonable substitute for the damaged or destroyed part of the Tollway System; or
- (8) if an order or decree shall be entered, with the consent or acquiescence of the Authority, appointing a receiver or receivers of the Tollway System, or any part thereof, or of the tolls or other revenues therefrom; or if such order or decree entered without the consent or acquiescence of the Authority shall not be vacated or stayed within ninety (90) days after the entry thereof.

If an Event of Default occurs and is not remedied, unless the principal of all Senior Bonds shall have already become due and payable, either the Trustee (by notice in writing to the Authority) or the Holders of not less than a majority in aggregate principal amount of the Senior Bonds Outstanding (by notice in writing to the Authority and the Trustee), may declare the principal of all the Senior Bonds then Outstanding, and the interest accrued on them, to be due and payable immediately.

Application of Revenues and Other Moneys after Default. If an Event of Default shall happen and shall not have been remedied, the Authority, upon demand of the Trustee, shall pay over or cause to be paid over to the Trustee (i) forthwith, all moneys, securities and funds then held by the Authority in any Fund, Account, Sub-Account or revolving fund pursuant to the terms of the Indenture, and (ii) all Revenues as promptly as practicable after receipt thereof.

During the continuance of an Event of Default, the Trustee shall apply such moneys, securities, funds and Revenues and the income therefrom as follows and in the following order: (1) to the payment of the reasonable and proper charges and expenses of the Trustee; (2) to the payment of the amounts required for reasonable and necessary Operating Expenses and for the reasonable renewals, repairs and replacements of the Tollway System necessary to prevent loss of Revenues; (3) to the payment of the principal of, Redemption Price and interest on the Bonds then due in the priority set forth in the Indenture. If the principal of all the Senior Bonds shall have been declared due and payable, the Trustee shall apply available sources of payment first to the ratable payment of the principal and interest then due and unpaid

upon the Senior Bonds, and second to the ratable payment of the principal and interest then due and unpaid upon the Junior Bonds.

Proceedings Brought by Trustee. If an Event of Default shall happen and shall not have been remedied, then the Trustee may proceed, and upon written request of the Holders of not less than 20% in principal amount of Senior Bonds Outstanding, shall proceed to protect and enforce its rights and the rights of the Holders of the Bonds under the Indenture as the Trustee shall deem most effectual to enforce any of its rights or to perform any of its duties under the Indenture.

The Holders of not less than a majority in principal amount of Senior Bonds at the time Outstanding may direct the time, method and place of conducting any proceedings to be taken in connection with the enforcement of the terms and conditions of the Indenture or for the enforcement of any remedy available to the Trustee, or exercising any trust or power conferred upon the Trustee, provided that the Trustee shall have the right to decline to follow any such direction if the Trustee shall be advised by counsel that the action or proceeding so directed may not lawfully be taken, or if the Trustee in good faith shall determine that the action or proceeding so directed would involve the Trustee in personal liability or be unjustly prejudicial to the Bondholders not parties to such direction.

Regardless of the happening of an Event of Default, the Trustee shall have the power, but unless requested in writing by the Holders of a majority in principal amount of the Senior Bonds then Outstanding, and furnished with reasonable security and indemnity, shall be under no obligation, to institute and maintain such suits and proceedings as may be necessary or expedient to prevent any impairment of the security under the Indenture and to preserve or protect its interests and the interests of the Bondholders.

Notwithstanding any provision of the Indenture, the Act provides that owners of any bonds issued by the Authority may bring civil actions to compel the observance by the Authority or by any of its officers, agents, or employees of any contract or covenant made by the Authority with the owner of such bonds. Further, the Act permits, notwithstanding any provision of the Indenture, owners of any bonds to bring civil actions to compel the Authority and any of its officers, agents or employees, to perform any duties required to be performed for the benefit of the owners of such bonds by the provisions of the resolution authorizing their issuance, or by the Act or to enjoin the Authority and any of its officers, agents or employees from taking any action in conflict with such contract or covenant.

Supplemental Indentures

The Authority and the Trustee may without the consent of, or notice to, any of the Bondholders, enter into Supplemental Indentures not inconsistent with the terms and provisions of the Indenture for any one or more of the following purposes: (1) to authorize Senior Bonds or Junior Bonds; (2) to close the Indenture against, or impose additional limitations or restrictions on the issuance of Bonds or other notes, bonds, obligations or other evidences of indebtedness; (3) to impose additional covenants or agreements to be observed by, or to impose other limitations or restrictions on, the Authority; (4) to surrender any right, power or privilege reserved to or conferred upon the Authority by the Indenture; (5) to confirm, as further assurance, any pledge of or lien upon the Revenues or any other moneys, securities or funds; (6) to cure any ambiguity, omission or defect in the Indenture; (7) to provide for the appointment of a successor Fiduciary; and (8) to make any other change that, in the judgment of the Trustee, is not to the prejudice of the Trustee or the Bondholders.

Except for Supplemental Indentures described in the preceding paragraph, any modification or amendment of the Indenture and of the rights and obligations of the Authority and of the Holders of the Bonds thereunder may be made with the written consent of the Holders of at least a majority in principal amount of Senior Bonds of all Outstanding Series which are affected and of the Holders of at least a majority in principal amount of the Junior Bonds of all Outstanding Series which are affected at the time

such consent is given. No such modification or amendment shall permit a change in the terms of redemption or maturity of the principal of any Outstanding Bonds, or of any installment of interest thereon or a reduction in the principal amount or the Redemption Price thereof or in the rate of interest thereon without the consent of the Holder of each such Bond, or shall reduce the percentages or otherwise affect the classes of Bonds the consent of the Holders of which is required to effect any such modification or amendment, or shall change or modify any of the rights or obligations of any Fiduciary without its written assent thereto.

Notwithstanding any other provision of the Indenture, in issuing any Bonds the Authority may consent to any modification or amendment to the Indenture that may be adopted by consent of the required percentage of Holders of Bonds. That consent shall, upon the issuance of those Bonds, constitute the irrevocable consent of the Holders of those Bonds.

Defeasance

If the Authority shall pay or cause to be paid or there shall otherwise be paid, to the Holders of all Bonds the principal or Redemption Price, if applicable, and interest due or to become due thereon, at the times and in the manner stipulated therein and in the Indenture, then the Indenture and all covenants, agreements and other obligations of the Authority to the Bondholders, shall thereupon be discharged and satisfied.

Bonds or interest installments for the payment or redemption of which moneys shall have been set aside and held in trust by the escrow agent at or prior to their maturity or redemption date shall be deemed to have been paid if the Authority shall have delivered to or deposited with the escrow agent (a) irrevocable instructions to pay or redeem all of said Bonds, (b) irrevocable instructions to publish or mail the required notice of redemption of any Bonds so to be redeemed, (c) either moneys in an amount that shall be sufficient or direct obligations of or obligations unconditionally guaranteed by the United States of America the principal of and the interest on which when due will provide moneys that, together with the moneys, if any, deposited with the Trustee at the same time, shall be sufficient, to pay when due the principal or Redemption Price, if applicable, and interest due and to become due on said Bonds on and prior to each specified redemption date or maturity date thereof, as the case may be, and (d) if any of said Bonds are not to be redeemed within the next succeeding sixty (60) days, irrevocable instructions to give notice, as provided in the Indenture, that such deposit has been made with the Trustee and such Bonds are deemed to have been paid under the Indenture.

Twenty-Fifth Supplemental Indenture

The 2017A Bonds are authorized and issued pursuant to the Twenty-Fifth Supplemental Indenture and the Indenture. The terms of the 2017A Bonds are generally described in this Official Statement under the caption "DESCRIPTION OF THE 2017A BONDS." The proceeds of the 2017A Bonds are required by the Twenty-Fifth Supplemental Indenture to be used for the purposes described in this Official Statement under the captions "PLAN OF FINANCE" and "ESTIMATED SOURCES AND APPLICATIONS OF FUNDS."

[REMAINDER OF PAGE INTENTIONALLY LEFT BLANK]



APPENDIX E

BOOK-ENTRY SYSTEM

The Depository Trust Company ("DTC"), New York, New York, will act as securities depository for the 2017A Bonds. The 2017A Bonds will be issued as fully-registered securities registered in the name of Cede & Co. (DTC's partnership nominee) or such other name as may be requested by an authorized representative of DTC. One fully-registered Bond certificate will be issued for each maturity of the 2017A Bonds, each in the aggregate principal amount of each such maturity, and will be deposited with DTC.

DTC, the world's largest depository, is a limited-purpose trust company organized under the New York Banking Law, a "banking organization" within the meaning of the New York Banking Law, a member of the Federal Reserve System, a "clearing corporation" within the meaning of the New York Uniform Commercial Code, and a "clearing agency" registered pursuant to the provisions of Section 17A of the Securities Exchange Act of 1934. DTC holds and provides asset servicing for over 3.5 million issues of U.S. and non-U.S. equity issues, corporate and municipal debt issues, and money market instruments from over 100 countries that DTC's participants ("Direct Participants") deposit with DTC. DTC also facilitates the post-trade settlement among Direct Participants of sales and other securities transactions in deposited securities, through electronic computerized book-entry transfers and pledges between Direct Participants' accounts, thereby eliminating the need for physical movement of securities certificates. Direct Participants include both U.S. and non-U.S. securities brokers and dealers, banks, trust companies, clearing corporations, and certain other organizations. DTC is a wholly-owned subsidiary of The Depository Trust & Clearing Corporation ("DTCC"). DTCC is the holding company for DTC, National Securities Clearing Corporation and Fixed Income Clearing Corporation, all of which are registered clearing agencies. DTCC is owned by the users of its regulated subsidiaries. Access to the DTC system is also available to others such as both U.S. and non-U.S. securities brokers and dealers, banks, trust companies and clearing corporations that clear through or maintain a custodial relationship with a Direct Participant, either directly or indirectly ("Indirect Participants"). DTC has a Standard & Poor's rating of AA+. The DTC Rules applicable to its Participants are on file with the Securities and Exchange Commission. More information about DTC can be found at www.dtcc.com.

Purchases of Bonds under the DTC system must be made by or through Direct Participants, which will receive a credit for the 2017A Bonds on DTC's records. The ownership interest of each actual purchaser of each 2017A Bond ("Beneficial Owner") is in turn to be recorded on the Direct and Indirect Participants' records. Beneficial Owners will not receive written confirmation from DTC of their purchase. Beneficial Owners are, however, expected to receive written confirmations providing details of the transaction, as well as periodic statements of their holdings, from the Direct or Indirect Participant through which the Beneficial Owner entered into the transaction. Transfers of ownership interests in the 2017A Bonds are to be accomplished by entries made on the books of Direct and Indirect Participants acting on behalf of Beneficial Owners. Beneficial Owners will not receive certificates representing their ownership interests in Bonds, except in the event that use of the book-entry system for the 2017A Bonds is discontinued.

To facilitate subsequent transfers, all Bonds deposited by Direct Participants with DTC are registered in the name of DTC's partnership nominee, Cede & Co., or such other name as may be requested by an authorized representative of DTC. The deposit of Bonds with DTC and their registration in the name of Cede & Co. or such other DTC nominee do not affect any change in beneficial ownership. DTC has no knowledge of the actual Beneficial Owners of the 2017A Bonds; DTC's records reflect only the identity of the Direct Participants to whose accounts such Bonds are credited, which may or may not be the Beneficial Owners. The Direct and Indirect Participants will remain responsible for keeping account of their holdings on behalf of their customers.

Conveyance of notices and other communications by DTC to Direct Participants, by Direct Participants to Indirect Participants, and by Direct Participants and Indirect Participants to Beneficial Owners will be governed by arrangements among them, subject to any statutory or regulatory requirements as may be in effect from time to time. Beneficial Owners of the 2017A Bonds may wish to take certain steps to augment the transmission to them of notices of significant events with respect to the 2017A Bonds, such as tenders, defaults, and proposed amendments to the security documents. For example, Beneficial Owners may wish to ascertain that the nominee holding the 2017A Bonds for their benefit has agreed to obtain and transmit notices to Beneficial Owners. In the alternative, Beneficial Owners may wish to provide their names and addresses to the registrar and request that copies of notices be provided directly to them.

Neither DTC nor Cede & Co. (nor any other DTC nominee) will consent or vote with respect to the 2017A Bonds unless authorized by a Direct Participant in accordance with DTC's procedures. Under its usual procedures, DTC mails an Omnibus Proxy to the Authority as soon as possible after the record date. The Omnibus Proxy assigns Cede & Co.'s consenting or voting rights to those Direct Participants to whose accounts the 2017A Bonds are credited on the record date (identified in a listing attached to the Omnibus Proxy).

Principal and interest payments on the 2017A Bonds will be made to Cede & Co. or such other nominee as may be requested by an authorized representative of DTC. DTC's practice is to credit Direct Participants' accounts upon DTC's receipt of funds and corresponding detail information from Authority or the Trustee, on payable date in accordance with their respective holdings shown on DTC's records. Payments by Participants to Beneficial Owners will be governed by standing instructions and customary practices, as is the case with securities held for the accounts of customers in bearer form or registered in "street name," and will be the responsibility of such Participant and not of DTC, the Trustee or the Authority, subject to any statutory or regulatory requirements as may be in effect from time to time. Payment of principal and interest to Cede & Co. (or such other nominee as may be requested by an authorized representative of DTC) is the responsibility of the Authority or the Trustee, disbursement of such payments to Direct Participants shall be the responsibility of DTC, and disbursement of such payments to the Beneficial Owners shall be the responsibility of Direct and Indirect Participants.

DTC may discontinue providing its services as depository with respect to the 2017A Bonds at any time by giving reasonable notice to the Authority or the Trustee. Under such circumstances, in the event a successor depository is not obtained, Bond certificates are required to be printed and delivered.

The foregoing information in this section concerning DTC and DTC's book-entry system has been obtained from DTC and neither the Authority nor the Underwriters take any responsibility for the accuracy of such information.

Neither the Authority nor any Fiduciary will have any responsibility or obligation to DTC, any Participants in the Book-Entry System or the Beneficial Owners with respect to (i) the accuracy of any records maintained by DTC or any Participant; (ii) the payment by DTC or by any Participant of any amount due to any Beneficial Owner in respect of the principal amount or redemption or purchase price of, or interest on, any Bonds; (iii) the delivery of any notice by DTC or any Participant; (iv) the selection of the Beneficial Owners to receive payment in the event of any partial redemption of the 2017A Bonds; or (v) any other action taken by DTC or any Participant.

In reading this Official Statement it should be understood that while the 2017A Bonds are in the Book-Entry System, references in this Official Statement to registered owners should be read to include the Beneficial Owner, but (a) all rights of ownership must be exercised through DTC and the Book-Entry System and (b) notices that are to be given to registered owners by the Authority or the Trustee will be given only to DTC.

APPENDIX F

FORM OF OPINION OF BOND COUNSEL

[Date of issuance of 2017A Bonds]

The Illinois State Toll Highway Authority Downers Grove, Illinois

The Bank of New York Mellon Trust Company, N.A., as Trustee Chicago, Illinois

Ladies and Gentlemen:

We hereby certify that we have examined certified copy of the proceedings (the "Proceedings") of The Illinois State Toll Highway Authority (the "Authority") passed preliminary to the issue by the Authority of its fully registered Toll Highway Senior Revenue Bonds, 2017 Series A, dated the date hereof, in the aggregate principal amount of \$300,000,000 (the "Series 2017A Bonds"). The Series 2017A Bonds mature on January 1 of the years and in the amounts and bear interest at the respective rates percent per annum as follows:

YEAR	Amount	Interest Rate
2028	\$5,500,000	5.00%
2029	5,800,000	5.00%
2030	6,000,000	5.00%
2031	6,400,000	5.00%
2032	6,700,000	5.00%
2033	7,000,000	5.00%
2034	7,300,000	5.00%
2035	7,600,000	5.00%
2036	8,300,000	5.00%
2037	8,700,000	5.00%
2038	9,500,000	5.00%
2039	16,200,000	5.00%
2042	205,000,000	5.00%

Each of the Series 2017A Bonds bears interest (computed on the basis of a 360-day year composed of twelve 30-day months) from its date until paid, such interest being payable semiannually on January 1 and July 1 of each year, commencing on July 1, 2018.

The Series 2017A Bonds are being issued pursuant to an Amended and Restated Trust Indenture effective March 31, 1999, amending and restating a Trust Indenture dated as of December 1, 1985 (the "Amended and Restated Indenture"), between the Authority and The Bank of New York Mellon Trust Company, N.A., as successor to J.P. Morgan Trust Company, N.A. and The First National Bank of Chicago, as trustee (the "Trustee"), and a Twenty-Fifth Supplemental Indenture Providing For Toll Highway Senior Revenue Bonds, 2017 Series A, dated as of December 1, 2017 (the "Twenty-Fifth Supplemental Indenture" and collectively with the Amended and Restated Indenture, as supplemented and amended to the date hereof, being referred to herein as the "Indenture.") The Series 2017A Bonds are issued as Senior Bonds pursuant to the Toll Highway Act of the State of Illinois, as amended (the "Act"), resolutions adopted by the Board of Directors of the Authority on September 24, 2015, February 25, 2016 and September 28, 2017 (collectively, the "Bond Resolution") and the Indenture. Capitalized terms used herein without definition shall have the meanings assigned to such terms in the Twenty-Fifth Supplemental Indenture.

The Series 2017A Bonds maturing on or after January 1, 2029 are subject to redemption at the election or direction of the Authority on any date on or after January 1, 2028, in whole or in part, and if in part in Authorized Denominations, and in any order of maturity or Sinking Fund Installments designated by the Authority, at a redemption price of 100 percent of the principal amount of the Series 2017A Bonds called for redemption plus accrued interest, if any, to the redemption date.

The Series 2017A Bonds maturing on January 1, 2042, are also subject to mandatory redemption pursuant to Sinking Fund Installments prior to maturity at a Redemption Price equal to the principal amount thereof by application by the Trustee in accordance with the Trust Indenture of funds on deposit to the credit of the Redemption Sub-Account. Subject to the availability of funds for transfer from the Revenue Fund and the Debt Reserve Account under the Trust Indenture, deposits to be applied to Sinking Fund Installments shall be made into the Redemption Sub-Account pursuant to the Trust Indenture in amounts which will make possible the retirement of Series 2017A Bonds of such maturity by purchase during the Fiscal Year, or by mandatory redemption on January 1 of the years and in the principal amounts as follows, as adjusted pursuant to the Trust Indenture:

	Principal		
YEAR	Amount		
2040	\$60,000,000		
2041	95,000,000		

The Series 2017A Bonds are issued for the purpose of (i) paying costs of the Move Illinois Program Project, (ii) funding a deposit to the Debt Reserve Account and (iii) paying costs related to the issuance of the Series 2017A Bonds.

In our capacity as bond counsel, we have examined, among other things, the following:

- (a) a certified copy of the Proceedings evidencing the adoption of the Bond Resolution and authorizing, among other things, the execution and delivery of the Twenty-Fifth Supplemental Indenture and the issuance of the Series 2017A Bonds;
 - (b) a certified copy of the Bond Resolution;
 - (c) an executed counterpart of the Indenture; and
- (d) such other certifications, documents, showings and related matters of law as we have deemed necessary in order to render this opinion.

Based upon the foregoing we are of the opinion that:

- 1. The Authority has full power and authority and has taken all necessary corporate action to authorize the execution and delivery of the Twenty-Fifth Supplemental Indenture and the issuance of the Series 2017A Bonds.
- 2. The Indenture, including the Twenty-Fifth Supplemental Indenture, has been duly and lawfully executed and delivered by the Authority and, assuming the due authorization, execution and delivery by, and the binding effect on, the Trustee, the Indenture is valid and legally binding upon the Authority and enforceable in accordance with its terms.
- 3. The Indenture creates the valid pledge and lien which it purports to create on and in the Revenues, Funds, Accounts and moneys, securities and properties held or set aside under the Indenture, subject to the application thereof to the purposes and on the conditions permitted by the Indenture.
- 4. The Proceedings show lawful authority for the issuance of the Series 2017A Bonds under the laws of the State of Illinois now in force and the Series 2017A Bonds, to the amount named, are valid and legally binding obligations of the Authority, enforceable in accordance with their terms and the terms of the Indenture and are entitled to the benefits of the Indenture.
- 5. The form of Series 2017A Bond prescribed for said issue by the Twenty-Fifth Supplemental Indenture is in due form of law.
- 6. The Series 2017A Bonds are payable ratably and equally together with all Senior Bonds, as heretofore and as may hereafter be issued, solely and only from and secured by a pledge of and lien on Net Revenues of the Tollway System and amounts on deposit in certain Funds, Accounts and Sub-Accounts established under the Indenture. The Series 2017A Bonds do not represent or constitute debt of the Authority or of the State of Illinois within the meaning of any constitutional or statutory limitation or pledge of the faith and credit of the Authority or the State of Illinois nor grant the owners thereof any right to have the Authority or the State of Illinois levy any taxes or appropriate any funds for the payment of the principal of, premium, if any, or interest on the Series 2017A Bonds.

- 7. Subject to compliance by the Authority with certain covenants, under present law, interest on the Series 2017A Bonds is excludable from gross income of the owners thereof for federal income tax purposes and is not included as an item of tax preference in computing the alternative minimum tax for individuals and corporations under the Internal Revenue Code of 1986, as amended, but is taken into account in computing an adjustment used in determining the federal alternative minimum tax for certain corporations. Failure to comply with certain of such Authority covenants could cause interest on the Series 2017A Bonds to be includible in gross income for federal income tax purposes retroactively to the date of issuance of the Series 2017A Bonds. Ownership of the Series 2017A Bonds may result in other federal tax consequences to certain taxpayers, and we express no opinion regarding any such collateral consequences arising with respect to the Series 2017A Bonds.
- 8. Interest on the Series 2017A Bonds is not exempt from income taxes imposed by the State of Illinois.

The rights of the registered owners of the Series 2017A Bonds and the enforceability of provisions of the Series 2017A Bonds and the Indenture may be subject to bankruptcy, insolvency, reorganization, moratorium and other similar laws affecting creditors' rights. Enforcement of provisions of the Series 2017A Bonds and the Indenture by an equitable or similar remedy is subject to general principles of law or equity governing such a remedy, including the exercise of judicial discretion whether to grant any particular form of relief.

We express no opinion herein as to the accuracy, adequacy or completeness of the Official Statement relating to the Series 2017A Bonds.

In rendering this opinion, we have relied upon certifications of the Authority with respect to certain material facts within the Authority's knowledge. Our opinion represents our legal judgment based upon our review of the law and the facts that we deem relevant to render such opinion and is not a guarantee of a result. This opinion is given a of the date hereof and we assume no obligation to revise or supplement this opinion to reflect any facts or circumstances that may hereafter come to our attention or any changes that may hereafter occur.

Respectfully submitted,

